ANNUAL REPORT

MEDIVIR

Contents

Introduction

- 3 2024 in brief
- 4 CEO's message
- 6 Medivir's histor
- 7 Business concept, business model and strategy

Operations

- 8 Proprietary project Fostrox
- 13 Interview Professor Reig
- 15 Partnerships
- 17 Sustainable development
- 18 Employees
- 19 The Medivir share

Directors' Report

- 22 Directors' Repor
- 26 Corporate Governance Report
- 32 The Board of Directors Internal Controls Report
- 33 Board of Directors
- 34 Management

Financial Reports

- 35 Income Statements
- 35 Statement of Comprehensive
- Income
- 6 Balance Sheets
- 37 Changes in Equity
- 38 Statements of Cash Flow
- 39 Accounting principles
- 45 Notes
- 57 Attestatio
- 58 Auditor's Report

Other

- 62 Key ratios
- 63 Six-year summary
- 64 Definitions
- 55 The pharmaceutical development process
- 66 Glossary
- 67 Shareholder information
- 67 2025 Annual General Meeting

Vision

Improving life for cancer patients through transformative drugs

Medivir develops innovative drugs with a focus on cancer where the unmet medical needs are high. Our focus is on the development of fostroxacitabine bralpamide (fostrox), a livertargeted inhibitor of DNA replication that delivers the cell-killing agent selectively to the tumor while minimizing potentially harmful effects on normal cells.

Our goal is that fostrox will become the first liver-targeted, orally administered drug for various types of liver cancer that makes a real difference for patients and for healthcare - and thus also for our shareholders. Our planned randomized phase 2b study comparing fostrox + Lenvima to Lenvima + placebo is expected to confirm the efficacy of the combination and lead to potential market approval.

Collaborations and partnerships are important parts of Medivir's business model, and the drug development is conducted either by Medivir or in partnerships.

Medivir was founded as early as 1988 and has developed two pharmaceutical products, Xerclear[®] and Olysio[®], which have reached the market. The company's share (ticker: MVIR) is since 1996 listed on Nasdaq Stockholm's Small Cap list.

In the event of any discrepancies between the Swedish and the English Annual Report, the former should have precedence.

2024 in brief

Fostroxacitabine bralpamide (fostrox)

- Positive data from the phase 1b/2a study in advanced liver cancer (HCC) showing further improved response and time to progression was presented at the ASCO GI Symposium in San Francisco in January.
- In April, it was announced that Medivir has completed a Type C meeting with the FDA and that the company's preparations for the planned phase 2b study are continuing as planned, including a couple of adjustments in study design with limited impact on the timeline and size of the study.
- In June, it was announced that Medivir has selected a global CRO partner for the planned phase 2b study evaluating fostrox+ Lenvima[®] compared to placebo + Lenvima in second-line liver cancer.
- In June, new positive data showing further improved effect with longer time to progression in Medivir's phase 1b/2a trial of fostrox
 + Lenvima in advanced HCC, were presented at the ESMO GI Cancer Congress in Munich.
- At the ESMO Cancer Congress in Barcelona in September, Medivir presented updated clinical data from the phase 1b/2a study with fostrox in the second-line treatment of advanced liver cancer. Results showed a median time to progression (TTP) of 10.9 months, and an Objective Response Rate(ORR) of 24% with a median duration of response of 7.0 months (4.1 – 18.1)¹⁾.
- In October, the results of the phase 1 study, which showed proof-of-concept with fostrox monotherapy in liver cancer, were published in the Journal of Hepatocellular Carcinoma.
- In November, Medivir entered into a collaboration and supply agreement with Eisai to evaluate fostrox in combination with Lenvima in the planned randomized phase 2b study in advanced liver cancer.
- At the end of November, Medivir announced that the phase 1b/2a study with fostrox + Lenvima in advanced liver cancer had been completed and that the remaining patients in the study had been transferred to compassionate use.
- In December, the FDA approved Medivir's US Investigational New Drug Application (IND) to evaluate fostrox + Lenvima versus Lenvima + placebo in the planned phase 2b study in second-line advanced liver cancer.

Other projects

- In January, Tango Therapeutics announced that it had dosed the first patient with TNG348, a new USP1-inhibitor from the preclinical USP1 program licensed in from Medivir in 2020. In May 2024, Tango announced that it had terminated the study due to toxicity observed in the first study cohorts.
- In April, it was announced that Medivir's partner Vetbiolix, a veterinary biotechnology company based in France, reported positive results from a proof-of-concept clinical trial in canine periodontitis with its drug candidate VBX-1000, formerly known as MIV-701.
- In April, MIV-711 was granted Rare Pediatric Disease Designation (RPDD) and Orphan Drug Designation (ODD) from the FDA for the treatment of Legg-Calvé-Perthes disease (LCPD), an uncommon hip disorder affecting children aged 2-12 years.

The company

- In January, a directed issue to Hallberg Management AB was carried out amounting to approximately SEK 20 million before deduction of issuance costs.
- In February, a change in Medivir's nomination committee was announced as Anders Hallberg, appointed by Healthinvest Partners, left the nomination committee and was replaced by Stefan Bengtsson, appointed by CA Fastigheter AB.
- The Annual General Meeting in May re-elected Uli Hacksell, Lennart Hansson, Bengt Westermark, and Yilmaz Mahshid, and elected Angelica Loskog and Anna Törner as new members of the board of directors. Uli Hacksell was re-elected as chairman of the board.
- In October, Medivir received a loan facility of SEK 30 million from Linc AB. The loan will only be used if necessary, as a secondary financing option. Priority will be given to other financing options such as issues or partnering agreements.
- In October, Medivir's nomination committee was appointed for the 2025 annual general meeting. The nomination committee consists of Karl Tobieson, appointed by Linc AB, Richard Torgerson, appointed by Nordea Funds AB, Anders Hallberg, appointed by Hallberg Management AB and Uli Hacksell, chairman of the board of Medivir AB.

Significant events after the end of the year

- In February, final data from the phase 1b/2a study with fostrox + Lenvima in advanced liver cancer were presented at the EASL Liver Cancer Summit. The data showed a median overall survival (OS) of 13.7 months in second- or third-line advanced liver cancer patients²⁾.
- In February, Medivir's partner Infex Therapeutics announced that a licensing agreement had been signed for clinical development of MET-X in India. MET-X originates from Medivir's Metallo Beta Lactamase (MBLI) program aimed at meeting the threat of resistant bacteria.
- In March, a European patent was obtained for fostrox plus lenvatinib for the treatment of hepatocellular carcinoma (HCC) and cancer metastases in the liver. The patent provides protection and market exclusivity until April 2041.
- A new board is proposed through the re-election of Uli Hacksell, Lennart Hansson, Angelica Loskog, Yilmaz Mahshid, Anna Törner and Bengt Westermark as board members. The Nomination Committee proposes that Uli Hacksell is re-elected Chairman of the Board.

Key ratios

MSEK	2024	2023	2022	2021	2020
Net turnover	3	8	4	26	14
Operating profit	-127	-91	-87	-62	-43
Total short-term investments	63	170	117	221	70
Equity/assets ratio, %	67	76	82	84	74
Number of employees	10	10	9	9	11

Chon et al., ESMO, 2024, Poster 986.
 Evans et al., EASL Liver Cancer Summit, poster PO2-13.

CEO's message:

Our study results are substantially better than previously shown in second-line advanced liver cancer

In February 2025, at the EASL Liver Cancer Summit in Paris, we were able to present final study data from Medivir's phase 1b/2a study with fostrox + Lenvima® in advanced liver cancer. The final results showed a median time to disease progression of 10.9 months and an objective response rate (ORR) of 24%.¹⁾ More than 75% of patients experienced tumor regression and the fostrox + Lenvima combination demonstrated an excellent safety and tolerability profile. Our study results are significantly better than previously shown in second-line liver cancer and strengthen our belief that the fostrox + Lenvima combination has the potential to become the first approved option for these patients.

2024 has been a year in which we were able to follow how the strong results in the phase 1b/2a study with fostrox + Lenvima gradually improved. We finished the study in November and the patients who remained in the study were transferred to compassionate use for continued treatment. We are excited about the good final results we presented at the European Association for the Study of the Liver (EASL) Liver Cancer Summit in Paris on February 20, 2025, especially since there are currently no approved treatments for patients in whom immunotherapy has failed and who need a second-line option. The prognosis for second-line liver cancer patients is bleak as they generally have a treatment response of 5–10% and an expected time to progression (TTP) of only 3–4 months.

Our study results have attracted a lot of attention, and there is great interest from the clinical expertise in our next step. The strength of the treatment lies largely in the fact that fostrox only targets tumor cells locally in the liver, without damaging healthy cells. The fact that the treatment does not damage the liver enables patients to continue treatment for a long time, which in itself contributes to prolonged clinical benefit. The final results from our phase 1b/2a study have strengthened our starting point for the next big and decisive step - the planned phase 2b study in second-line advanced liver cancer. The study preparations have turned out well. The Type C meeting with the FDA in April provided support for our continued clinical development plan of fostrox. Last summer we appointed a global CRO partner with a strong track record in oncology studies, particularly in HCC. Our cooperation and supply agreement with Eisai means that Medivir and Eisai form a Joint Development Committee with responsibility for the planning and implementation of the study. In addition, Eisai provides Lenvima to the study. Medivir retains all rights to fostrox. In December, the FDA approved Medivir's US Investigational New Drug Application (IND) to evaluate fostrox + Lenvima versus Lenvima + placebo in the planned randomized phase 2b study.

We are now working intensively on the preparations for the study with the aim of demonstrating improved efficacy with the combination of fostrox + Lenvima compared to Lenvima. The study will include patients with locally advanced or metastatic primary liver



1) Evans et al., EASL Liver Cancer Summit 2025, Poster P02-13.

cancer who received an immunotherapy combination in the first line. The study is double-blind and patients will receive either fostrox +

Lenvima or placebo + Lenvima and will be followed to evaluate the primary endpoint and survival for approximately 6 and 24 months, respectively. The first part of the study will also evaluate the optimized dose of fostrox.

To keep momentum in preparing the study, Medivir in October received a loan facility of SEK 30 million from Linc AB. The loan will only be used if necessary, as a secondary financing option. Priority will be given to other funding options.

Medivir's partner Vetbiolix, a veterinary biotechnology company based in France, announced during the year positive results from a

proof-of-concept clinical study in canine periodontitis with its candidate drug VBX-1000, formerly known as MIV-701. Vetbiolix has communicated its intention to initiate a phase 2/3 study to further strengthen the documentation of the effects of VBX-1000.

In April, our partnering project, MIV-711, received Rare Pediatric Disease Designation (RPDD) and Orphan Drug Designation (ODD) from the FDA for the treatment of Legg-Calvé-Perthes disease (LCPD), a rare hip disease that affects children aged 2-12 years.

We are now facing an exciting journey. Our results so far show that there is an obvious place for fostrox in the treatment landscape. That the need is great is underlined by the fact that approved treatments are currently lacking. Our presented data indicate that fostrox + Lenvima could become the first approved drug therapy in secondline liver cancer - a market worth ~\$2.5 billion annually. Preparations for the planned phase 2b study are progressing according to plan and we are basically ready-to-go.

I look forward to continuing to keep you informed of Medivir's exciting developments.

Jens Lindberg Chief Executive Officer

"The final results from the study have strengthened our starting point for the next big and decisive step the planned phase 2b study in second-line advanced liver cancer"



It is no coincidence that fostrox may become the first liver-targeted, orally administered drug for various types of liver cancer

Developing a cancer drug with target-specific action requires knowledge of the target, or the target organ. The reason why fostrox, with its unique mechanism of action in the liver, has been successfully developed lies in Medivir's history.

Initially, Medivir's drug development was focused on the herpes virus with a strong competence in virology and infectious diseases. Xerclear® was approved against herpes in 2009 and became the company's first launched medicine. Then followed Olysio® (simepre-vir), which in 2013, after nine years of development, was approved and launched against hepatitis-C. In the 2010s, Medivir's focus was broadened to oncology with the goal of developing new and innova-tive cancer drugs. This was a natural extension as the company's two scientific platforms both had clear potential for the development of drugs against cancer. The specific knowledge and competence that had been built up to selectively direct drugs to the liver, with nucleotide-based hepatitis C inhibitors, was again used in Medivir's research to direct cancer drugs to the liver, in the treatment of, for example, liver cancer.

Fostrox sees the light of day

In 2016, Medivir presented its first oncology project based on its own platform. It was the candidate drug fostrox (formerly called

MIV-818) aimed at treating hepatocellular carcinoma (HCC), the most common form of primary liver cancer. Similar to previous hepatitis C candidates, the cancer drug fostrox has a prodrug tail attached to the active substance that enables a local, liver-targeted effect. This means that the drug is only activated when it reaches the liver, giving a high concentration there and at the same time limiting the impact on the rest of the body. Fostrox works by attacking cells as they divide, which means that once fostrox is in the liver, the cell-killing effect is selectively exerted on dividing tumor cells while minimizing the harmful effect on healthy liver cells, which do not normally divide.

Promising data in the clinical program

In 2018, the clinical development program for fostrox was initiated with a phase 1a study of fostrox as monotherapy. In 2021, a phase 1b/2a study was initiated in which fostrox was combined with two other drugs, either Lenvima®, a tyrosine kinase inhibitor, or Keytruda®, an anti-PD1 checkpoint inhibitor. The phase 2a part of the study focused on the combination of fostrox and Lenvima in second-line advanced liver cancer. The study was fully recruited in the third quarter of 2023 and the data presented during the study's treatment and follow-up have been very promising.

The active part of the study was completed in November 2024 and at the scientific congress EASL Liver Cancer Summit in Paris in February 2025, the final study results were presented, which showed a long median time to disease progression of 10.9 months, a median survival of 13.7 months and a response rate of $24\%^{1}$.

Towards potential approval

In late 2024, the FDA approved Medivir's Investigational New Drug Application (IND) to evaluate fostrox + Lenvima versus placebo + Lenvima in a randomized phase 2b study in second-line advanced liver cancer. With the planned phase 2b study, Medivir aims to make the fostrox + Lenvima combination the first approved treatment option for advanced liver cancer in the second-line setting following disease progression on immunotherapy.



1) Evans et al., EASL Liver Cancer Summit, poster PO2-13.

Business concept, business model and strategy

Business concept

Medivir creates shareholder value by developing innovative cancer drugs for major medical needs, either on its own or in partnerships with other companies.

Business model

Medivir intends to optimize the value of each individual project. For the commercialization of a specialist pharmaceutical, the company can choose to market on its own within certain territories, where the number of prescribing doctors is limited. In other indications that demand a large marketing organization Medivir intends to seek partners to secure the fastest route to the market and commercial success. Medivir collaborates with expertise in academia, healthcare and industry to bring specialist knowledge, experience and specific competencies to its projects.

Operations

Medivir's operations focus on in-house development of the company's wholly owned projects for cancer indications where medical needs are great. Medivir's candidate drug fostrox has the potential to become the first liver-targeted and orally administered drug that can help patients with various forms of liver cancer. Fostrox, developed in-house and wholly owned by Medivir, has orphan drug designation for the treatment of hepatocellular carcinoma (HCC), both in the US and in the EU. Fostrox is planned to be evaluated in a randomized phase 2b study where the combination fostrox + Lenvima is compared with placebo + Lenvima.

Medivir furthermore has five out-licensed projects, MIV-701, birinapant, USP-1/TNG348, USP-7 and MBLI/MET-X, which have the potential to generate future revenue. Medivir's proprietary product

Xerclear[®], was approved in 2009 for the treatment of labial herpes (cold sores), and generates revenue in the form of royalties.

Two other drug projects in Medivir's portfolio, remetinostat and MIV-711, are in the clinical development phase. Medivir does not conduct clinical development of these projects on its own, but instead seeks partners for further development.

Strategic priorities

To efficiently take candidate drugs through clinical development Effectively and cross-functionally drive the development of own candidate drugs all the way to approved pharmaceuticals with large therapeutic benefit and commercial potential.

2 To be a respected partner and generate revenue through partnerships Develop and nurture meaningful and mutually beneficial partnerships in order to accelerate the development and reduce financial risk.

3 To continuously develop an inspiring corporate culture based on business experience, professionalism, collaborative skills and creativity Cultivate a creative, inspiring, and professional corporate culture that strengthens our ability to work more efficiently.

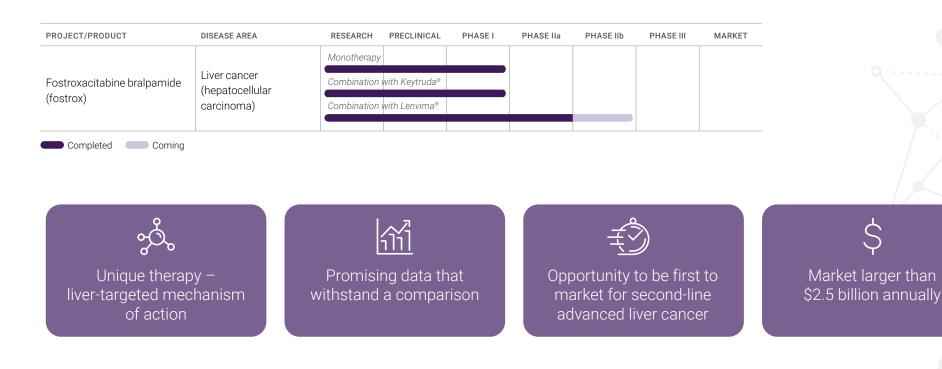
What is cancer?

A cancerous tumor occurs when cells divide in an uncontrolled manner. Genetic changes result in the cells stimulating both their own growth and the growth of blood vessels to and from the tumor. Furthermore, the tumors become resistant to the body's immune responses which would otherwise cause the cancer cells to die. As tumors grow, they can become more aggressive and begin invading surrounding tissue, and often the tumor spreads to other tissues - forming subsidiary tumors (metastases). Treatment of cancer is hampered by the fact that pharmaceutical therapy can contribute to a selection of resistant cancer cells (clonal evolution) within the tumor, which then leads to disease progression or relapse.

Fostroxacitabine bralpamide (fostrox)

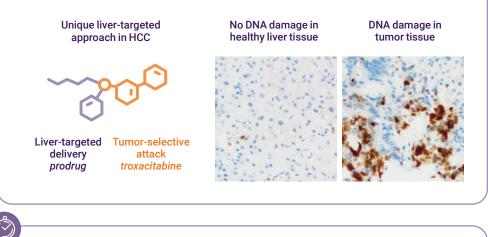
for the treatment of liver cancer

Fostrox is Medivir's proprietary drug for the treatment of liver cancer. Fostrox is a liver-targeted inhibitor of DNA replication that selectively kills cancer cells in the liver, while the concentration of fostrox in the rest of the body is lower to minimize possible side effects. Fostrox's mechanism of action, inhibition of cancer cells' DNA replication and induction of DNA damage and cell death, is well proven in cancer therapy. Fostrox has received Orphan Drug Classification (ODD), both in the US and in the EU, for the treatment of HCC.



Unique therapy - liver-targeted mechanism of action

With liver-targeted delivery and tumor-selective attack, fostrox can create DNA damage in tumor tissue without harming healthy liver tissue. Through the liver-targeted and selective effect, exposure outside the liver is minimized and the cell-killing effect is delivered in the liver³.



Opportunity to be first to market for second-line liver cancer

There are currently no approved treatments for advanced HCC. At the same time, there are very few new treatment options in clinical development for second-line HCC. Fostrox, in combination with Lenvima, has the potential to be the first approved treatment for this vulnerable patient group. Breakthrough designation supports an accelerated marketing approval process.

- No approved treatments for advanced HCC
- Global phase 2b starts in 2025
- Designed to enable breakthrough designation and support an accelerated market approval process

1) Chon et al., ESMO, 2024, Poster 986 2) Based on data from previous 2L phase 3 HCC studies with Stivarga, Cyramza & Cabometyxand investigator initiated prospective & retrospective 2L studies with Lenvatinib

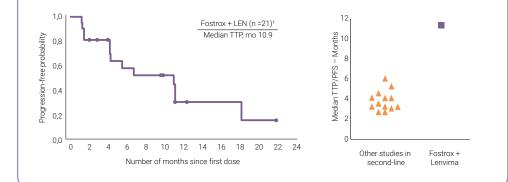
3) Evans et al ASCO GI. 2021 4) Ma et al., Cancer, June 15, 2019; 2089-2098

Promising data that withstand a comparison

hii

\$

A median time to progression, TTP, of 10.9 months - substantially better than standard treatment. Second-line liver cancer patients generally have a dismal prognosis and previous studies have shown treatment responses of 5-10% and an expected TTP of only 3-4 months.^{1),2)}



Market larger than 2.5 billion USD

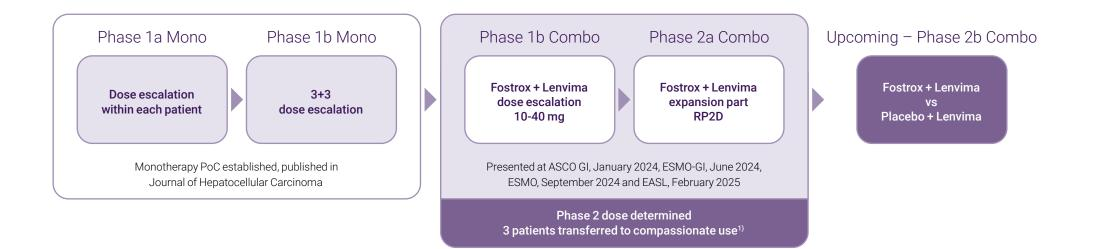
Additional opportunities in earlier lines of treatment for HCC as well as other cancer indications, such as bile duct cancer, and liver metastases from other cancer types. Potential future approvals for these indications could expand the commercial potential by more than USD 5 billion.

>\$2.5bn

Second-line HCC market by 2030, the fastest growing cause of cancer-related deaths in the US⁴⁾



Significant potential in other solid tumors



Monotherapy study

In the monotherapy study (1a/1b) a total of nineteen patients with various types of advanced cancer in the liver were included and evaluated. These patients had exhausted all possible approved treatments prior to being included in the study. The study evaluated the safety and preliminary efficacy of fostrox, as a new, oral drug candidate designed to maximize hepatic exposure while minimizing systemic side effects. The study established safety and tolerability with clinical proof-of-concept of fostrox monotherapy, including biopsy-confirmed selective induction of DNA damage in tumor cells. Thereby the starting dose for the 1b combination study could be determined.

The monotherapy study was published in the Journal of Hepatocellular Carcinoma; *Plummer, R. et al. Journal of Hepatocellular Carcinoma (2024):11 2033–2047.*

Combination study in phase 1b

In the phase 1b combination study, fostrox was initially given in combination with two other medicines, either with Lenvima® or with Keytruda®, to patients with advanced HCC for whom current first-line treatment had shown to be ineffective or intolerable.

Data cut, November 30, 2024.
 Evans et al., EASL Liver Cancer Summit, poster PO2-13.

The aim of the study was to evaluate safety, tolerability and clinical benefit in each combination. Patients were included at 15 clinics in the UK, Spain and South Korea.

The dose escalation part (phase 1b) for the combination with Keytruda established a safe dose for the treatment of fostrox in combination with Keytruda. For strategic reasons, Medivir chose to focus on the combination fostrox and Lenvima in the expansion part of the phase 2a study.

The first part (phase 1b), the dose escalation part, for the combination with Lenvima was completed in February 2023. The preliminary results were positive with a good safety and tolerability profile with no dose-limiting toxicity observed. The recommended phase 2 dose could thus be determined to 30 mg for 5 days in cycles of 21 days, which was the dose when the expansion part (phase 2a) of the fostrox + Lenvima combination study was initiated.

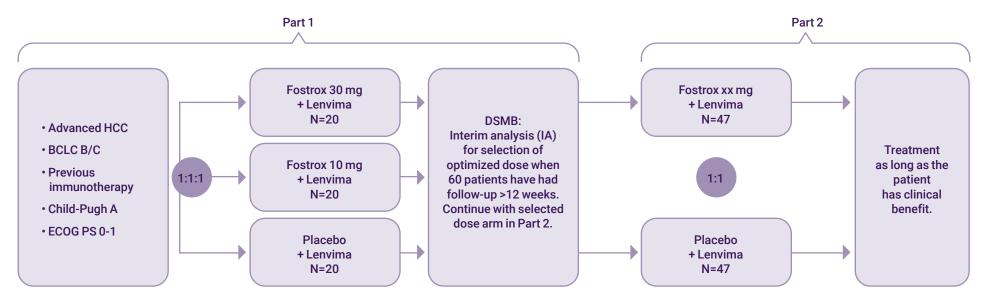
Combination study in phase 2a

During the course of the phase 2a study, data from the study have been presented at scientific conferences. These data have been very positive in terms of response (ORR) and time to progression (TTP) as well as safety and tolerability. The data indicate a significant improvement compared to what has been shown in second-line HCC in previous studies. The study was closed in November 2024 and the three patients who remained on treatment after more than 15 months were transferred to compassionate use (a program where the patient receives continued access to study medication) to enable continued benefit from the treatment. The final safety and efficacy data from the study were presented at the European Association for the Study of the Liver (EASL) Liver Cancer Summit in Paris in February 2025.

The results in summary

The 21 patients in phase 1b/2a who received fostrox, in combination with Lenvima, had a median age of 62 years and 86% had received Tecentriq/Avastin as prior therapy. 19% of patients had received two prior therapies and 67% had metastases outside the liver. The median follow-up time was 10.5 months. Treatment with fostrox in combination with Lenvima demonstrated continued good safety and tolerability, with only one patient terminating the study due to adverse events related to fostrox. The median time to progression (TTP) was 10.9 months (95% CI 4.1 - 18.1), significantly longer than previously seen in second-line liver cancer, and the median overall survival (OS) was 13.7 months (95% CI 7.6 - NR). The combination showed an Objective Response Rate (ORR) of 24% with a median duration of response of 7 months. Tumor shrinkage was noted in >75% of patients and clinical benefit from treatment lasted on average 11.3 months²).

FOcuS-2 (randomized phase 2b study) – IND-approved study in two parts to enable breakthrough therapy designation and application for accelerated marketing approval



Primary measure: Objective Response Rate (ORR)

Secondary measures: Duration of Response (DoR), Time To Progression (TTP), Progression Free Survival (PFS), Overall Survival (OS) and safety and quality of life Stratification factors: Time on previous treatment >12 v (Y/N), extrahepatic spread and/or macrovascular invasion (Y/N), AFP >400 ng/ml (Y/N)

FOcuS-2 - study design

The planned randomized phase 2b study will include patients with locally advanced or metastatic primary liver cancer who have received a first-line immunotherapy combination and who have liver function acceptable for this type of treatment (Child-Pugh A). The study design is approved by the FDA and an IND (Investigational New Drug) has been opened in the US. Patients will be randomly assigned to receive fostrox + Lenvima or placebo + Lenvima and will be followed to evaluate the primary endpoint (response/ORR) for 6 months and for survival for 24 months. The first part of the study will also evaluate the optimized dose of fostrox in accordance with FDA recommendations. Every 6 weeks, an evaluation of any response/ disease progression will be carried out with MRI and/or CT. However, patients who have disease progression can continue in the study as long as they have clinical benefit from the treatment.

Medical need and market potential

Primary liver cancer is the third leading cause of cancer-related death worldwide and HCC is the most common form. Although existing treatments for HCC can prolong patients' lives, treatment benefits are often limited and mortality remains at a high level. Each year, approximately 860,000 patients with primary liver cancer are diagnosed globally, and the current five-year survival rate is below $20 \, \%^{1,2,3,4}$.

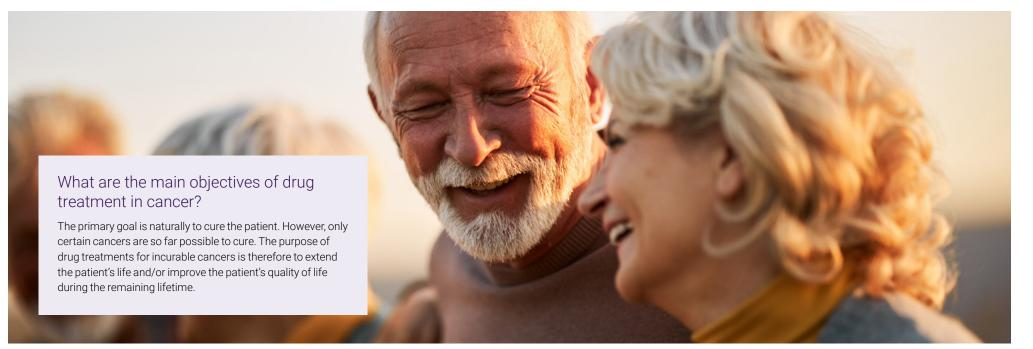
The HCC market is expected to grow by up to 20 % per year with significant risk of further increase as HCC caused by fatty liver disease is expected to increase dramatically by 2030. In China, the increase is expected to be 82 % and in the United States 122 %².

HCC is a heterogeneous disease with different etiologies and without specific mutations observed in many other cancers. This has contributed to the lack of success of molecularly targeted agents in HCC. The lack of overall benefit, together with the generally poor prognosis of patients with advanced HCC results in a large unmet medical need.

No options after first-line treatment

Particularly at risk are patients with advanced liver cancer (HCC) for whom first-line treatment with today's standard therapy has proven to be ineffective or not tolerable. For these patients, there are currently no approved systemic treatment options and current treatment guidelines recommend Tecentriq® + Avastin® in first-line treatment. For patients in whom treatment is no longer effective, there are no approved second-line treatment options. Treatment guidelines, from the NCCN (National Comprehensive Cancer Network) and BCLC (Barcelona Clinic Liver Cancer), respectively, emphasize the medical need and recommend clinical trials as the primary second-line treatment option.

At the same time, very few new treatment options are under clinical development in second-line HCC. Fostrox, in combination with Lenvima, has the potential to become the first approved treatment for this vulnerable patient group, a market estimated to be worth more than USD 2.5 billion by 2030 based on the number of patients eligible for treatment. Fostrox has orphan drug designation for the treatment of HCC, both in the US and in the EU. The clinical development of fostrox is initially focused on second-line HCC, but Medivir sees opportunities both in earlier treatment lines for HCC and in other cancer indications such as bile duct cancer and liver metastases from other cancer types. Approval for these indications would represent an additional increased commercial potential of >USD 5 billion.



Liver and Intrahepatic Bile Duct Cancer – Cancer Stat Facts.
 Bray et al., CA Cancer J Clin. 2024;74:229-263
 Rumgay et al., European Journal of Cancer 2022 vol.161, 108-118.

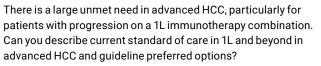
4) Yang, J.D., Hainaut, P., Gores, G.J. et al. A global view of hepatocellular carcinoma: trends, risk, prevention and management. Nat Rev Gastroenterol Hepatol 16, 589–604 (2019).

Interview with Professor Maria Reig

Insights from a principal investigator

Dr Maria Reig heads the Liver Oncology Unit at The BCLC (Barcelona Clinic Liver Cancer) at the Hospital Clínic of Barcelona. Her expertise and area of interest is the development of prognostic models for patients with liver cancer and evaluation of treatment options with special emphasis in systemic therapy as well as new research about immune modulation and cancer emergence after antiviral treatment. She is also the principal investigator in Medivir's planned randomised phase 2b study with fostrox + Lenvima® versus placebo + Lenvima.

We asked Dr Reig to share her views and insights regarding the therapeutic landscape for HCC, the planned study and what difference new drugs such as fostrox can mean for the patients.



The combination of immunotherapy regimens (IO) is the standard of care in 1L treatment. However, there is no established standard of care for subsequent lines of treatment. Generally speaking, all clinical practice guidelines (CPGs) recommend the same 1L treatment, but the recommendations for 2L and beyond remain an unmet need. The CPGs from ASCO, ESMO, EASL, and AASLD endorse the BCLC staging system for selecting patients.

How does the fostrox development program fit into the current and future need for 2L advanced HCC?

As I mentioned, the second line and subsequent lines of treatment after intolerance or progression on immunotherapy represent an unmet need. The fostrox development program addresses this gap in knowledge. The approach with fostrox uses a different mechanism of action compared to the current available options, such as TKIs in monotherapy.

As an investigator in the phase 1b/2a study with fostrox + Lenvima in 2L advanced HCC, what do you think are the most encouraging findings from the study?

The phase 1b/2a study with fostrox + Lenvima in 2L advanced HCC has shown several encouraging findings. Notably, 19% of patients experienced clinical benefit with fostrox + Lenvima without progression for over one year, and responses were observed regardless of the outcome in the previous line of therapy. This highlights the potential efficacy of the combination in a population with significant unmet needs.

Additionally, the safety and tolerability profile of fostrox + lenvatinib further supports its continued development. The study demonstrated a median Time to Progression (TTP) of 10.9 months, a Best Objective Response (ORR) of 24%, and a median Duration of Response (DOR) of 7 months in the second-line advanced HCC setting. These results are particularly promising and suggest that fostrox + Lenvima could become a valuable option for patients who have progressed on or are intolerant to immunotherapy.



In the phase 1b/2a study, the treatment with fostrox + Lenvima did not seem to have any negative impact on liver function despite long treatment duration. Why is this so important?

The preservation of liver function during treatment with fostrox + Lenvima, even over long durations, is a critical finding in patients with HCC. In this population, maintaining hepatic function is essential because it allows for the consideration of additional treatment options in the future.

Without preserved liver function, even a good radiological response is overshadowed by hepatic deterioration, which limits the ability to pursue any further therapeutic strategies. This underscores the importance of treatments like fostrox + Lenvima that not only provide clinical benefit but also safeguard liver function, ensuring patients remain eligible for subsequent interventions.

As the coordinating PI in the upcoming randomised phase 2b study with fostrox + Lenvima versus Lenvima alone, what do you expect as the most important outcome for making this treatment the preferred option in 2L advanced HCC?

As the coordinating PI in the upcoming randomized phase 2b study, I expect several key outcomes to establish fostrox + Lenvima as the preferred option in 2L advanced HCC. Beyond demonstrating superior efficacy compared to Lenvima alone—through improved overall response rate (ORR), prolonged median time to progression (TTP), and overall survival (OS)—the type of progression and duration of response will be critical factors to evaluate.

In particular, metabolic response, which has proven to be a key predictor of treatment success in other regimens, will be a crucial outcome. Demonstrating that fostrox + Lenvima provides durable responses and limits aggressive or symptomatic progression could significantly differentiate it from existing options.

Finally, maintaining a favorable safety profile and preserving liver function are vital. This ensures not only effective treatment in the short term but also the potential for additional lines of therapy, addressing the broader unmet needs in this population. "These results are particularly promising and suggest that fostrox + Lenvima could become a valuable option for patients who have progressed on, or are intolerant to immunotherapy"

You are the coordinating PI in the upcoming randomised phase 2b study, you were also an investigator in the phase 1b/2a study with fostrox + Lenvima, and you have been a member of Medivir's Scientific Advisory Council since its foundation. Can you describe why you have chosen to engage so devotedly to the clinical development of fostrox?

My commitment to the clinical development of fostrox stems from a strong belief in addressing the significant gaps in knowledge and treatment options for advanced HCC. In our pursuit of new therapeutic horizons, fostrox presents a compelling case with its rational foundation and unique mechanism of action, offering the potential to meet critical unmet needs in this patient population.

My involvement began as the PI in the initial phase 1b/2a study, where I gained firsthand experience with the treatment's promise and the scientific rigor behind its development. During this time, I was deeply impressed by Medivir's dedication to innovation, their passion for advancing the field, and their commitment to high scientific standards—values that resonate strongly with my own.

This alignment of purpose, combined with the opportunity to contribute to the evolution of an exciting therapeutic option, has driven my devoted engagement in fostrox's clinical development journey.



Partnerships

Active business development to achieve partnerships is an important part of Medivir's business model. For out-licensed projects, there are opportunities for future revenue, often in the form of milestone payments and royalties. Medivir has out-licensed four clinical projects, MIV-701, birinapant, Xerclear® and USP-1/TNG348, as well as the pre-clinical projects USP-7 and MBLI/MET-X. Medivir is also working with business development to find collaborations for two clinical projects; Remetinostat, for the treatment of skin cancer, and MIV-711, for osteoarthritis.

Outlicensed projects

MIV-701

Medivir's selective cathepsin-K inhibitor MIV-701 was discovered to have properties suitable for use in animals and was out-licensed to French Vetbiolix in 2019. In April 2024, Vetbiolix reported positive results from a Proof-of-Concept clinical study in canine periodontitis with its drug candidate VBX-1000 (MIV-701). A disease for which there are currently no approved treatments and where the global market for oral care in pets is estimated at SEK 3 billion annually. Vetbiolix is now preparing a phase 2/3 study to further strengthen the documentation of the effects of VBX-1000. The agreement entitles Medivir to minor development and regulatory milestone payments with value upside potential coming from future royalty payments on net sales and/or share of payments that Vetbiolix receives in the event of a future partnering agreement with VBX-1000.

Birinapant

In January 2021, Medivir entered into a licensing agreement with IGM Biosciences regarding the global and exclusive rights to develop birinapant. Medivir received a payment of USD 1 million upon signing the agreement, which was followed by an additional USD 1.5 million when IGM in November 2021 initiated a clinical phase I study in solid cancers with birinapant in combination with its DR5-agonist antibody IGM-8444/aplitabart. During the fourth quarter, the fifth dose-escalation cohort was completed, and no dose-limiting toxicity has been observed to date.

IGM communicated in December 2023 a strategic pipeline prioritization for cost savings and announced at the end of September that the company intends to focus entirely on immunology going forward. Medivir is in dialogue with IGM to determine the best way forward for birinapant.

Xerclear

In 2009, Xerclear® (Zoviduo®) was approved for the treatment of labial herpes. The marketing rights to Xerclear® in the USA, Canada and Mexico were divested in 2010. The corresponding rights in Europe and the rest of the world have been out-licensed to Haleon, with the exception of China, where Medivir in 2020 out-licensed the rights to Shijiazhuang Yuanmai Biotechnology Co Ltd. (SYB), and Israel and South America where Medivir retains the rights. Medivir receives royalties on Haleon's sales of Xerclear® (Zoviduo®). In addition, Medivir would receive milestones when Zoviduo® is approved as an over the counter product in new markets.

After marketing approval and production in China, Medivir will receive a fixed royalty from SYB for each unit sold and the agreement guarantees a minimum sale during the first three years on the market amounting to single-digit million SEK.



USP-1/TNG348

In the first quarter of 2020 Medivir entered a licensing agreement with the US-based company Tango Therapeutics for Medivir's preclinical research program USP-1. In September, Tango received IND approval from the FDA and in January 2024, Tango Therapeutics dosed the first patient in a phase 1/2 study with TNG348, a USP-1 inhibitor developed by Tango from Medivir's preclinical research program. In May 2024, Tango announced that the phase ½ study of TNG348 was terminated due to toxicity observed in the first study cohorts. Tango maintains the preclinical USP-1 program and is evaluating potential options moving forward.

Preclinical projects

In February 2021 a licensing agreement with Ubiquigent was signed for the preclinical research program USP-7. The agreement grants Ubiquigent an exclusive global license to develop and commercialize all of the program's related substances in all therapeutic indications in exchange for agreed revenue sharing with Medivir upon successful development or commercialization.

Medivir's Metallo Beta Lactamase (MBLI) program aimed at addressing the threat of resistant bacteria was out-licensed in 2017 to the AMR Centre (today INFEX Therapeutics) in England. In 2023 INFEX received QIDP-designation (Qualified Infectious Disease Product) from the FDA and has communicated its intention to initiate a phase I program for MET-X. Medivir is entitled to a share of potential future revenue.


Projects for partnership

Medivir has two clinical projects for partnership, remetinostat and MIV-711. Remetinostat, for the treatment of various forms of skin cancer, is a histone deacetylase (HDAC) inhibitor, which is applied to the skin in the form of a gel and breaks down when it reaches the blood-stream, reducing the risk of side effects commonly associated with HDAC inhibitors. Three phase II studies with remetinostat in cutaneous T-cell lymphoma (MF-CTCL), basal cell carcinoma (BCC) and squamous cell carcinoma (SCC) have been conducted. Remetinostat has shown positive clinical efficacy and acceptable tolerability without systemic side effects in these three types of skin cancer as well as in different histological subtypes¹).

MIV-711 is a cathepsin K inhibitor for the treatment of osteoarthritis, that shows positive effects on both bone and cartilage in joints in osteoarthritis patients after only six months of treatment. Medivir has conducted a phase II study that showed that treatment with MIV-711 for a total of 12 months provided continued treatment effect on bone and cartilage and patients also maintained the positive effect on self-reported pain and other clinical symptoms²⁾. In February 2022, a subgroup analysis of Medivir's phase II study with MIV-711 for osteoarthritis was published, showing a significant reduction in osteoarthritis-related pain.

In April 2024, MIV-711 was granted Rare Pediatric Disease Designation (RPDD) and Orphan Drug Designation (ODD) from the FDA for the treatment of Legg-Calvé-Perthes disease (LCPD), a rare hip disorder that affects children ages 2-12 years. LCPD is a disease for which there are currently no effective treatment options.

Currently Medivir does not conduct any active clinical development of MIV-711, but instead evaluates the possibilities of entering into license or collaboration agreements for the continued development of each project.



 Reference: Kilgour et al. Clin Cancer Res. 2021 Sep 1;27(17):4717-4725. doi: 10.1158/1078-0432.CCR-21-0560 samt Kilgour et al. JAMA Dermatol. 2022 Jan 1;158(1):105-107. doi: 10.1001/jamadermatol.2021.4549.

2) Reference: Conaghan et al. Ann Intern Med. 2020 Jan 21;172(2):86-95 samt Editorial Ann Intern Med. 2020 Jan 21;172(2):147-148.

Sustainable development in a troubled world

Medivir's vision, to improve the life of cancer patients through transformative drugs, shows in itself that sustainability is central to the company.

The ability of people to live as healthy lives as possible requires access to effective medicines and treatments, high-quality and equal care, accurate diagnosis and preventive measures through prevention both before the disease occurs and to prevent recurrence. Good public health and quality of life among the population also means a benefit for the society at large; it benefits development in general, strengthens Sweden's economic prosperity and increases

Medivir's main contribution to reducing its environmental footprint comes from the development of candidate drugs which have the desired beneficial effect but which also have a minimal environmental impact from a life-cycle perspective.

competitiveness. The pharmaceutical sector is one of the most research-intensive industries in Sweden. The companies' innovationintensive operations are important components in meeting society's health challenges and improving the quality of healthcare for patients. Here, new treatments and products are developed that prevent and diagnose diseases.

Medivir's operations are conducted in compliance with regulatory guidelines and industry standards that in a natural way integrates many of the most important sustainability issues.

Medivir's sustainability work focuses on conducting development in accordance with ethical rules and guidelines, taking into account the environmental impact both of Medivir's own operations and those of our suppliers. Medivir also strives to ensure that it provides a safe and developmental work environment, attractive to both today's and tomorrow's employees.

Official regulatory approvals are always required for clinical studies, which are then carried out within the framework of the regulatory and ethical regulations of the countries in question. The requisite permits from regulatory authorities and ethics committees are only issued when Medivir is able to demonstrate satisfactory risk and benefit assessments.

Consideration for the environment

Medivir's main contribution to a reduced environmental impact comes from the development of candidate drugs which have the desired beneficial effect but which also have a minimal environmental impact from a life-cycle perspective.

Medivir strives to reduce its resource consumption by recycling materials wherever possible. Environmental issues also form part of the assessment aspect of all procurement processes for goods and services.

For Medivir, the sustainability work is not limited to its own internal business. For the production of substances and products for clinical development, Medivir employs subcontractors. When selecting subcontractors, applicable environmental and sustainability regulations are important factors to consider before entering into an agreement.

Medivir is a knowledge-intensive company that wants its employees to be able to attend international conferences and meetings in order to promote development and the exchange of ideas and experiences. In general, the company strives to reduce the environmental impact through conscious choice of means of transport and to avoid unnecessary business trips.

Medivir's sustainability work shall contribute to the UN's 17 global goals for sustainable development. The following four of these areas are deemed to be particularly essential for the company:

- Good health and well-being (Goal 3)
- Decent working conditions and economic growth (Goal 8)
- Sustainable industry, innovations and infrastructure (Goal 9)
- Sustainable consumption and production (Goal 12)

During 2024, Medivir has carried out the following initiatives:

- Carried out a climate calculation to gain control over the emissions associated with the company's business trips, energy useage and consumption and climate-compensated for the company's carbon dioxide emissions.
- Competence-enhancing efforts for the company's sustainability group in the form of workshops concerning essentials, goals and measurability.
- Developed long-term sustainability goals for Medivir's four essential areas.
- Established a Code of Conduct for the company's suppliers, which must be attached to new and renegotiated agreements.

In 2025 Medivir plans to:

• Start keeping statistics on what percentage of the company's suppliers have signed Medivir's Code of Conduct.



EMPLOYEES

18



Employees

Medivir's success is based on the ability to collaborate, both internally and externally.

Medivir's drug development is organized to combine cost-effectiveness, quality and flexibility. This is achieved through a small internal organization with cutting edge competence within drug development and business developmental leadership. Medivir also prioritizes cooperation with external academic partners, industrial partners and other service providers.

Medivir strives to create a working environment that promotes health and well-being. A good working climate lays the foundation for job satisfaction and good relationships, low sick leave rates and low staff turnover rates.







The Medivir share

Medivir's share has been listed on the Nasdaq Stockholm since 1996, with all trade taking place on the Small Cap list.

Share structure, earnings per share, and equity*

There were a total of 114,617,968 (105,370,798), whereof 112,167,805 (104,506,048) ordinary shares and 2,450,163 (864,750) class C shares in Medivir AB at the year-end, with a nominal value of SEK 0.5. The average number of shares during the year was 114,051,301 (60,438,038). One ordinary share entitles to one vote and one Class C share entitles to 1/10 of a share. The class C share does not entitle to a dividend. The share capital at the year-end was SEK 57.3 million (52.7) and the equity totaled SEK 115.5 million (217.9).

Shareholders*

There were a total of 8,207 (8,450) shareholders at the year-end, 2,543 (2,495) of whom held more than 1,000 shares. The fifteen biggest shareholders accounted for 53 percent (58%) of the total number of shares and 54 percent (59%) of votes. Foreign owners accounted for 17 percent (19%) of the total equity.

Share price performance and turnover, 2024

Medivir's share price decreased by 0.4 percent, from SEK 2.85 to SEK 2.84, in 2024. OMX S 35 Index increased by 3.63 percent during the same period. Medivir's market capitalization at the end of 2024 was SEK 0.32 billion (0.32 bn), based on the closing price paid at the year-end of SEK 2.84. A total of 63,018,731 Medivir shares were traded on the Nasdaq Stockholm exchange in 2024, corresponding to a turnover rate of 57 percent. The average daily trading volume during the year was 251,071 shares. The Medivir share is primarily traded on the Nasdaq Stockholm.

Incentive plans

At the annual general meeting on May 7, 2024, it was decided to adopt a new long-term incentive program in the form of a share matching program (LTIP 2024). Against the background of LTIP 2024, a new issue of 1,700,000 C shares has taken place during the second quarter and of these 114,587 have been converted into ordinary shares. The converted shares as well as 11,413 existing ordinary shares held by the company, a total of 126,000, have been transferred to the participants in LTIP 2024 as Investment Shares. Medivir's holdings amount to 2,450,163 own C shares in the company.

Warrants

At the beginning of the period, there were 1,060,000 outstanding warrants in the ongoing incentive programs. During December 2024, 535,000 warrants in the 2021 program expired. The total number of outstanding warrants at the end of the period amounted to 525,000.

In May 2022, the Board of Directors proposed and the AGM approved a new long-term incentive program with similar terms to the program in 2021. In the fourth quarter 2022, Medivir employees bought 525,000 warrants of which CEO bought 250,000. These warrants were issued at a market value of SEK 0.77 each with an exercise price of SEK 14.13 per share. The warrants may be exercised to subscribe for new ordinary shares during the period from 1 December 2025 up to and including 15 December 2025. After recalculation caused by the rights issue in quarter 4 2023, each such warrant entitles the holder to subscribe for 1.06 new ordinary shares in the company at a subscription price of SEK 13.30.

Share savings program

At the beginning of the period, there were 105,750 investment shares in ongoing share savings programs. In Q2 2024, a new share savings program was implemented, and participants acquired a total of 126,000 investment shares. Total outstanding investment shares at the end of the period amounted to 231,750.

In May 2023, the Board of Directors proposed and the AGM approved a new long-term incentive program in the form of a share matching program. For each investment share, participants have the opportunity, provided that certain conditions are met, to receive one (1) ordinary share free of charge within the framework of LTIP 2023 ("matching shares") and in addition, provided that certain performance conditions are met, a maximum of five (5) additional ordinary shares ("performance shares") free of charge according to the terms of the program. As of December 31 2023, Medivir's employees have purchased 105,750 investment shares at a price of SEK 7.34. The earned period is until the publication of the interim report for January-March 2026. After recalculation due to rights issue during quarter 4 2023, each investment share entitles to 1,22 ordinary shares.



In May 2024, the board and the annual general meeting approved a new long-term incentive program in the form of a share matching program. For each investment share, participants have the opportunity, provided that certain conditions are met, to receive one (1) ordinary share free of charge within the framework of LTIP 2024 ("matching shares") and in addition, provided that certain performance conditions are met, a maximum of five (5) additional ordinary shares ("performance shares") free of charge according to the terms of the program. As of December 31, 2024, Medivir's employees have purchased 126,000 investment shares at a price of SEK 2.94. The earned period is up to and including publication of the interim report for January-March 2027.

For a more detailed description, see Note 4 on pages 45-46.

Medivir's 15 largest shareholders December 31, 2024¹

Name	Ordinary Shares	% of votes	% of capital
Linc AB	12,801,243	11.41	11.17
Nordea Funds AB	10,166,281	9.06	8.87
Avanza Pension	7,936,153	7.08	6.92
Hallberg Management AB	7,547,170	6.73	6.58
NGL Förvaltning AB	4,000,000	3.57	3.49
Johan Claesson	2,763,572	2.46	2.41
Private individual	2,415,000	2.15	2.11
CA Fastigheter AB	2,350,000	2.10	2.05
HealthInvest Partners AB	2,204,166	1.97	1.92
Nordea Livförsäkring AB	2,091,715	1.86	1.82
Bank Julius Baer & Co Ltd.	1,694,700	1.51	1.48
Nordnet Pensionsförsäkring AB	1,492,470	1.33	1.30
SEB life international assurance	1,316,340	1.17	1.15
Ålandsbanken Abp	1,236,641	1.10	1.08
Tomas Sandling	1,132,025	1.01	0.99
Total, 15 largest shareholders	61,147,484	54.51	53.35
Total, other shareholders	53,470,484	45.49	46.65
TOTAL	114,617,968	100	100

 Source: Euroclear Sweden. Ownership data in the table may comprise composite data from multiple entries in Euroclear's statistics. These composite entries are designed to show an institution's or private person's total holdings in Medivir. This composite entry approach has not been taken in other tables for the Medivir share.

Analysts who cover Medivir

Klas Palin, Carnegie, Richard Ramanius, Redeye, Joe Pantginis, H.C. Wainwright & Co, Jason McCarthy, Maxim Group LLC.

Shareholder breakdown by size of holding December 31, 2024

Holding	No. of shareholders	No. of shares	Holding (%)	Votes (%)
1-500	4,720	611,944	0.53	0.54
501-1,000	944	720,364	0.63	0.64
1001-5,000	1,476	3,696,653	3.23	3.29
5,001-10,000	392	2,964,721	2.59	2.64
10,001-15,000	149	1,832,744	1.60	1.63
15,001-20,000	124	2,234,860	1.95	1.99
20,001-	402	102,556,682	89.48	89.27
TOTAL	8,207	114,617,968	100	100

Share Capital Performance

Shareholder categories December 31, 2024, % of capital						
0.15%						
 Swedish institutions Foreign institutions Swedish private investors Foreign private investors Source: VPC Analys 						

Year	Transaction ar	Nominal nount, SEK	Change in share capital, SEK	Total share amount, SEK	Total no. of class A shares	Total no. of class B shares	Total no. of class C shares	Total no. of ordinary shares	Total no. of shares
2012	Exercise of options 2007–2012	5	31,000	156,300,135	660,000	30,600,027	_	-	31,260,027
2015	Redemption program and bonus issue	6	858,635	157,158,770	606,358	26,359,679	-	-	26,966,037
2017	Redemption program and bonus issue	8	533,818	157,692,558	474,769	19,844,208	-	-	20,318,977
2018	New share issue	8	30,801,590	188,494,179	474,769	23,813,049	-	-	24,287,818
2018	Conversion of class A shares to class B shar	es 8	-	188,494,179		24,287,818	-	-	24,287,818
2021	Reduction of share capital	7	-20,908,234	167,585,944		24,287,218	-	-	24,287,218
2021	New share issue	7	167,507,195	335,093,139		48,564,223	-	-	48,564,223
2021	Reduction of share capital	4	-146,598,960	188,494,179		48,564,223	-	-	48,564,223
2021	Directed share issue	4	13,861,920	202,356,099		52,135,651	-	-	52,135,651
2021	Directed share issue	4	13,972,818	216,328,917		55,735,651	_	_	55,735,651
2021	Reduction of share capital	0.5	-188,461,091	27,867,826		-55,735,651	-	-	55,735,651
2023	Conversion of class B shares to ordinary sha	res 0.5	-	27,867,826	-	-55,735,651	-	55,735,651	55,735,651
2023	Share savings program LTIP 2023	0.5	485,250	28,353,076	-	-	864,750	55,841,401	56,706,151
2023	New share issue	0.5	24,332,324	52,685,399	_	-	864,750	104,506,048	105,370,798
2024	Directed share issue	0.5	3,773,585	56,458,984	_	-	864,750	112,053,218	112,917,968
2024	Share matching program LTIP 2024	0.5	850,000	57,308,984	-	_	2,450,163	112,167,805	114,617,968

Contents

Dire	ectors' Report	22
Cor	porate Governance Report	26
The	Board of Directors' Internal Controls Report	32
Boa	ard of Directors	33
Ма	nagement	34
Inc	ome Statements	35
Sta	tement of Comprehensive Income	35
Bal	ance Sheets	36
Sta	tement of Changes in Equity	37
Sta	tements of Cash Flow	38
Acc	counting policies	39
Not	tes	
01	Segment reporting	45
02	Intra-Group transactions	45
03	Audit costs and audit consulting	45
04	Average number of employees, salaries, other	
	remuneration, and social security contributions	45
05	Leases including property rent	47
06	Profit/loss from participations in Group companies	47
07	Financial risks	47
80	Interest income and similar profit/loss items	50
09	Interest expenses and similar profit/loss items	50
10	Тах	50
11	Earnings per share	50
12	Intangible fixed assets	51

13	Property, plant and equipment	52
14	Leases	52
15	Participations in Group companies	53
16	Financial assets held for sale	53
17	Prepaid expenses and accrued income	53
18	Other short-term investments and cash equivalents	53
19	Accrued expenses and deferred income	54
20	Pledged assets	54
21	Undertakings and contingent liabilities	54
22	Cash flow analysis, supplemental disclosures	55
23	Reconciliation of net debt	55
24	Other operating income	56
25	Events after the end of the reporting period	56
26	Proposed treatment of non-restricted equity	56
	estation	57
	litor's Report	58
Key	ratios	62
Six-	year summary	63
Defi	initions	64
Pha	rmaceutical Development Process	65
Glo	ssary	66
Sha	reholder information	67
202	5 Annual General Meeting	67

Directors' Report

The Board of Directors and the President of Medivir AB (publ.), corporate ID no. 556238–4361, whose place of incorporation is Huddinge, Sweden, hereby submit the Annual Report for the operations of the Group and the Parent Company, Medivir AB, (publ.) for the 2023 fiscal year. All figures refer to the 2024 fiscal year of the Group, unless otherwise indicated. Comparisons, unless otherwise indicated, are made with the 2023 fiscal year. For the six-year summary, please see page 63.

The Medivir Group comprises the Parent Company, Medivir AB, and one subsidiary company, Medivir Personal AB. The subsidiary company is currently dormant. The Parent Company's shares are listed on the NASDAQ Stockholm Stock Exchange list for small companies (Small Cap). For additional information, see www.medivir.com.

Medivir develops innovative drugs with a focus on cancer where the unmet medical needs are high. This strategy is aimed at indication areas where available therapies are limited or missing and there are great opportunities to offer significant improvements to patients.

For a detailed description of Medivir's project portfolio, please see pages 8-16.

Significant events in 2024

Fostroxacitabine bralpamide (fostrox)

- Positive data from the phase 1b/2a study in advanced liver cancer (HCC) showing further improved response and time to progression was presented at the ASCO GI Symposium in San Francisco.
- In April, it was announced that Medivir has completed a Type C meeting with the FDA and that the company's preparations for the planned phase 2b study are continuing as planned, including a couple of adjustments in study design with limited impact on the timeline and size of the study.
- In June, it was announced that Medivir has selected a global CRO partner for the planned phase 2b study evaluating fostrox + Lenvima[®] compared to placebo + Lenvima in second-line liver cancer.
- In June, new positive data showing further improved effect with longer time to progression in Medivir's phase 1b/2a trial of fostrox

1) Chon et al., ESMO, 2024, Poster 986. 2) Evans et al., EASL Liver Cancer Summit, poster PO2-13.

+ Lenvima in advanced HCC, were presented at the ESMO GI Cancer Congress in Munich.

- At the ESMO Cancer Congress in Barcelona in September, Medivir presented updated clinical data from the phase 1b/2a study with fostrox in the second-line treatment of advanced liver cancer. Results showed a median time to progression (TTP) of 10.9 months, and an Objective Response Rate (ORR) of 24% with a median duration of response of 7.0 months (4.1 18.1)¹.
- In October, the results of the phase 1 study, which showed proofof-concept with fostrox monotherapy in liver cancer, were published in the Journal of Hepatocellular Carcinoma.
- In November, Medivir entered into a collaboration and supply agreement with Eisai to evaluate fostrox in combination with Lenvima in the planned randomized phase 2b study in advanced liver cancer.
- At the end of November, Medivir announced that the phase 1b/2a study with fostrox + Lenvima in advanced liver cancer had been completed and that the remaining patients in the study had been transferred to compassionate use.
- In December, the FDA approved Medivir's US Investigational New Drug Application (IND) to evaluate fostrox + Lenvima versus Lenvima + placebo in the planned phase 2b study in second-line advanced liver cancer.

Oher projects

- In January, Tango Therapeutics announced that it had dosed the first patient with TNG348, a new USP1-inhibitor from the preclinical USP1 program licensed in from Medivir in 2020. In May 2024, Tango announced that it had terminated the study due to toxicity observed in the first study cohorts.
- In April, it was announced that Medivir's partner Vetbiolix, a veterinary biotechnology company based in France, reported positive results from a proof-of-concept clinical trial in canine periodontitis with its drug candidate VBX-1000, formerly known as MIV-701.
- In April, MIV-711 was granted Rare Pediatric Disease Designation (RPDD) and Orphan Drug Designation (ODD) from the FDA for the treatment of Legg-Calvé-Perthes disease (LCPD), an uncommon hip disorder affecting children aged 2-12 years.

The company

- In January, a directed issue to Hallberg Management AB was carried out amounting to approximately SEK 20 million before deduction of issuance costs.
- In February, a change in Medivir's nomination committee was announced as Anders Hallberg, appointed by Healthinvest Partners, left the nomination committee and was replaced by Stefan Bengtsson, appointed by CA Fastigheter AB.
- The Annual General Meeting in May re-elected Uli Hacksell, Lennart Hansson, Bengt Westermark, and Yilmaz Mahshid, and elected Angelica Loskog and Anna Törner as new members of the board of directors. Uli Hacksell was re-elected as chairman of the board.
- In October, Medivir received a loan facility of SEK 30 million from Linc AB. The loan will only be used if necessary, as a secondary financing option. Priority will be given to other financing options such as issues or partnering agreements.
- In October, Medivir's nomination committee was appointed for the 2025 annual general meeting. The nomination committee consists of Karl Tobieson, appointed by Linc AB, Richard Torgerson, appointed by Nordea Funds AB, Anders Hallberg, appointed by Hallberg Management AB and Uli Hacksell, chairman of the board of Medivir AB.

Significant events after the end of the fiscal year

- In February, Medivir presented final phase 1b/2a fostrox + Lenvima data in advanced liver cancer at EASL Liver Cancer Summit. Data showed a median overall survival of 13.7 months in second- or third line advanced liver cancer patients².
- In February, Medivir's partner Infex Therapeutics signed a license agreement for the clinical development of MET-X in India. MET-X originates from Medivir's Metallo Beta Lactamase (MBLI) program aimed at addressing the threat of resistant bacteria.
- In March, a European patent was obtained for fostrox plus lenvatinib for the treatment of hepatocellular carcinoma (HCC) and cancer metastases in the liver. The patent provides protection and market exclusivity until April 2041.

• A new board is proposed through the re-election of Uli Hacksell, Lennart Hansson, Angelica Loskog, Yilmaz Mahshid, Anna Törner and Bengt Westermark as board members. The Nomination Committee proposes that Uli Hacksell is re-elected Chairman of the Board.

Long-term incentive plans

Warrants

At the beginning of the period, there were 1,060,000 outstanding warrants in the ongoing incentive programs. During December 2024, 535,000 warrants in the 2021 program expired. The total number of outstanding warrants at the end of the period amounted to 525,000.

Share savings program

At the beginning of the period, there were 105,750 investment shares in ongoing share savings programs. In Q2 2024, a new share savings program was implemented, and participants acquired a total of 126,000 investment shares. Total outstanding investment shares at the end of the period amounted to 231,750.

For more information about Medivirs long-term incentive programs, please see Note 4 on page 46 and the Corporate Governance Report, page 31.

The Group's results and financial position

Revenues, expenses, and results

Net turnover for the period from January – December was SEK 3.5 million (7.6 m) corresponding to a decrease of SEK 4.1 million. Previous year, 2023, milestone payment from Tango Therapeutics was received. For 2024 no milestone payments were received.

Other external costs totaled SEK -101.3 million (-68.9 m), corresponding to an increase of SEK 32.4 million, the increase mainly refers to higher costs for clinical studies.

Personnel costs amounted to SEK -27.2 million (-27.4 m) a decrease of 0.2 million compared to previous year. Depreciation, amortization and impairment for the period totaled SEK -2.7 million (-2.7 m). The total overheads amounted to SEK -131.8 million (-100.4 m), an increase of 31.4 million.

The operating loss totaled SEK -127.3 million (-91.4 m), SEK -35.9 million lower compared to previous year. The lower result mainly relates to higher clinical costs.

Net financial items totaled SEK 4.0 million (2.1 m), an increase of SEK 1.9 million, the increase relates mainly to changes in value of short-term investment funds.

The tax for the period totaled SEK 0.0 million (0.0 m). The loss for the period totaled SEK -123.3 million (-89.3m), a decline of SEK 34.0 million.

Cash flow and financial position

Cash and cash equivalents, including short-term investments with a maximum term of three months, totaled SEK 62.5 million (169.5 m), corresponding to an decrease of SEK 107.0 million. The corresponding amount at the beginning of 2024 was SEK 169.5 million (117.4 m).

Medivir's financial assets are, in accordance with its financial policy, invested in low-risk, interest-bearing securities.

Cash flow from operating activities totaled SEK -124.2 million (-59.7 m), with changes in working capital accounting for SEK -4.8 million (26.4 m) of this total.

Cash flow from financing activities totaled SEK 17.2 million (112.1 m).

Investments, depreciation, amortization and impairment The period's investments in tangible and intangible fixed assets totaled SEK 0.0 million (-0.3 m).

Depreciation, amortization and impairment of property, plant and equipment and intangible fixed assets during the period were charged against earnings in the sum of SEK -2.7 million (-2.7 m) and SEK 0.0 million (0.0), respectively.

Royalty undertakings

A part of Medivir's research and development projects work has been carried out exclusively in-house, for which reason Medivir is entitled to all revenues relating to these innovations. Medivir also conducts research and development work that originates from universities and pharmaceutical companies, and Medivir is consequently entitled to the revenues generated by these projects but obliged to pay royalties on the same. Royalty payments and royalty costs are attributable to the Xerclear project.

Royalty costs during the period totaled SEK -0.7 million (-0.8 m).

Breakdown of net sales

SEK million	2024	2023
Upfront and milestone payments	-	3,582
Royalty	3,484	4,052
Total	3,484	7,633

Patents

Patent protection and regulatory protection, such as data exclusivity, orphan drug exclusivity, and pediatric extension, are key components of pharmaceutical development, both for those projects that are developed in-house and those that are inlicensed. At the end of the year, Medivir's patent portfolio comprised 18 patent families, including 16 proprietary and 2 exclusively inlicensed from Harvard and Princeton Universities. In total, over 400 granted patents protect the company's candidate drugs. Four patent families has been outlicensed to IGM, and one to Haleon (formerly GSK). In addition, Medivir has outlicensed three patent families in preclinical projects that are now being conducted by partners. Medivir is of the opinion that its proprietary and inlicensed patent protection, as well as requlatory protection, are strong and therefore provide adequate and effective protection for Medivir's current and future commercial position. The company is not currently subject to any claims relating to liability etc. with regard to alleged infringements of third-party intellectual property rights. In addition to patent protection, the FDA has granted orphan drug designation in the US for the company's candidate drugs: remetinostat for the treatment of Mycosis Fungoides (MF) cutaneous T-cell lymphoma (MF-CTCL), MIV-711 for the treatment of Legg-Calvé-Perthes disease and fostroxacitabine bralpamide (fostrox) for the treatment of hepatocellular cancer. The European Commission has also granted orphan drug designation for fostroxacitabine bralpamide within the EU.

Risk factors

An effective risk assessment reconciles Medivir's business opportunities and results with the requirements of shareholders and other stakeholders for stable, long-term value growth and control. If competing products take market shares or competing research projects achieve better efficacy and reach the market more quickly, the future value of Medivir's product and project portfolio may be lower than originally expected. The process of research and pharmaceutical development, all the way up to approved registration, is both highly risky and capital-intensive. The majority of the projects begun never achieve market registration. Medivir's ability to conduct clinical studies, to enter into partnerships, and to successfully develop its candidate drugs to market launch and sales, are crucial in terms of the company's future. In addition to these risks, the uncertainty in our surrounding world has increased more recently, including through Russia's war of invasion against Ukraine, Hamas's terrorist attack and Israel's retaliatory warfare as well as the conflict over Taiwan. Although the central banks at the moment seem to have inflation under control there is still a risk that political and geopolitical conflicts have a negative impact on the economy and inflation.

Development

Drug development is associated with a high level of risk. Development projects are abandoned during the process when the substances being developed either prove unable to demonstrate the desired efficacy or display risks of unwanted side effects.

Safety and efficacy criteria in clinical trials

Before launching any of Medivir's candidate drugs, Medivir and/or its partner must demonstrate that the pharmaceutical compound complies with the stringent safety and efficacy norms set by the regulatory authorities in the countries in which Medivir plans to market the drug.

The process of obtaining regulatory authorization to market a new candidate drug usually demands extensive preclinical and clinical trials, which are extremely costly and take a very long time. The FDA, EMA and other regulatory authorities may delay, restrict or refuse authorization for a number of reasons, including the possibility that a candidate drug is unsafe or ineffective. If Medivir is unable to obtain authorization for its existing or future candidate drugs, it will be unable to market or sell them. Any deficiencies or delays in the implementation of preclinical or clinical trials will reduce or delay Medivir's ability to generate revenues from the commercialization of these candidate drugs and may have a significant negative effect on Medivir's ability to retain and complement its project portfolio.

Regulatory approval

Medivir is exposed to regulatory decisions such as the permits required to commercialize pharmaceuticals and regulatory changes with regard to pricing and discounting of pharmaceuticals, or altered conditions for prescribing a particular pharmaceutical product.

Production

Medivir has no proprietary production facilities and the company is consequently dependent on subcontractors for pharmaceutical production and for production for projects in preclinical and clinical development. The relevant compound must be produced in a sufficient quantity and with sufficient quality. The risk exists that Medivir will not have the ability to satisfy its production needs at a reasonable cost at the appropriate time. Moreover, production processes must take into account the environment, working conditions, and human rights.

Competition

Medivir is not the only company that carries out development projects, for which reason successful competing development projects may make completing a project less attractive for marketing reasons. Competitors may develop, market and sell pharmaceuticals that are more effective, safer and cheaper than Medivir's. Once a product has been approved, competitors may also have both greater manufacturing and distribution capacity than Medivir and superior sales and marketing prospects.

Commercial success and market acceptance

Even if Medivir's candidate drugs receive regulatory approval, there is no guarantee that the medication will achieve acceptance among physicians, patients or drug payors. The degree of market acceptance depends on a number of different factors, including the incidence and degree of any side effects, the availability of alternative therapies, price and cost effectiveness, and sales and marketing strategies.

Product liability and insurance coverage

Medivir's operations entail product liability – something that is unavoidable in conjunction with research and development, preclinical trials and clinical trials, and the production, marketing and sale of pharmaceuticals. Even if Medivir considers its existing insurance coverage to be sufficient, the extent and amount of indemnity provided by the insurance coverage is limited, for which reason there is no guarantee that Medivir will be fully recompensed for any damage incurred under its current insurance policy. Moreover, there is no guarantee that suitable insurance coverage can be obtained at an acceptable cost, that such insurance cover can actually be arranged, or that product liability claims or other claims will not have a significantly negative effect on Medivir's operations and financial position.

Patent protection

Medivir's future success is largely dependent on the company's ability to secure and retain protection for the intellectual property rights attributable to Medivir's products. Assessing the potential for achieving patent protection for inventions within the pharmaceutical and biotechnology areas is generally difficult and entails addressing complex legal and scientific issues. There is no guarantee that Medivir will be able to secure or retain patents for either its products or its technologies. Even if patents are issued, they may be contested, invalidated or circumvented, which will limit Medivir's ability to prevent competitors from marketing similar products, thereby reducing the time for which Medivir has patent protection for its products.

Collaboration risks

Entering into collaboration agreements with pharmaceutical and biotechnology companies for the development and sales of the company's potential products is a significant component of Medivir's strategy. The success of such partnerships may vary. Conflicts or differences of opinion may arise between Medivir's partners or counterparties with regard to the interpretation of clinical data, achieving milestone payments, and interpretation of financial remuneration for or title to patents and similar rights developed within the frameworks of these partnerships.

Reliance on key employees

Medivir is highly reliant on certain key employees. The ability to recruit and retain qualified employees is of the utmost importance in ensuring the requisite level of expertise within the company.

Financial risks

Developing new drugs is expensive and takes a long time. Medivir's future potential for revenues of its own depend on the ability, over time, to outlicense or commercialize research and development projects and thereby receive revenues in the form of milestone payments, ongoing royalty payments, or sales revenues. The company might also, from time to time, need to acquire new capital via new share issues. The future profit performance is uncertain. Current and future partnership agreements may have a significant impact on Medivir's future revenues and cash position. For a detailed presentation of financial risks, such as currency risk, interest rate risk, credit risk and liquidity risk, see Note 7 on pages 47–49.

Related party transactions

There are existing agreements between companies owned by former senior executives and Medivir entered into in 2005, conferring entitlement to royalties on products within the field of infectious diseases that the company has developed based on patented inventions that the company has acquired from the parties in question. There have been no related party transactions during the period except for board fees.

Information security

Medivir's IT systems are exposed to risks such as computer viruses, unauthorized intrusions, natural disasters and breakdowns in the telecommunications or electricity networks. Such events could disrupt the company's operations, delay development, delay submission of applications for authorization to regulatory authorities and increase the company's costs.

Employees

At the end of the period Medivir had 10 (10) employees (recalculated as full-time positions), 60 percent (60%) of whom were women.

Salaries, remuneration, and social security contributions totaled SEK 24,704 thousand (24,527 k); for further information, see Note 4, pages 45–46. For details of guidelines for remuneration to senior executives, see the Corporate Governance Report on pages 26–31. See Note 4 with regard to remuneration disbursed to senior executives in the 2024 fiscal year.

Legal issues

Medivir is not and has not been party to any legal proceedings or arbitration proceedings during the past 12 months that had or could have a material effect on Medivir's financial position or profitability.

Environmental work and occupational health and safety

Medivir creates sustainable value through its development of drugs that contribute to giving people better/longer lives. Medivir also strives to be a responsible business partner and employer and consequently conducts an active program of environmental and occupational health and safety work that ensures the company complies fully with all environmental and occupational health and safetyrelated legislation. In addition, Medivir's Occupational Health and Safety Policy, and our Environmental Policy, both emphasize the importance of maintaining a good working environment and of minimizing the environmental impact of our operations. Incident reporting is an important tool in ensuring a high standard of occupational health and safety, and all incidents and accidents are, therefore, followed up. The company is not involved in any environmental disputes and no workplace accidents were reported to the Swedish Work Environment Authority in 2024. For additional information on Medivir's environmental and occupational health & safety work, see page 17.

Parent Company in brief

Medivir AB (publ), corporate identity number 556238-4361 is the Parent Company of the Group. The operations comprise drug development, as well as administrative and managerial functions.

The Parent Company's total turnover amounted to SEK 3.5 million (7.6 m).

Combined operating expenses totaled SEK -132.4 million

(-100.9 m), an increase with SEK 31.5 million.

The operating loss was SEK -128.0 million (-91.9m), corresponding to a decrease in the result of SEK 36.1 million.

Net financial items totaled SEK 4.8 million (3.5 m), corresponding to an increase of SEK 1.3 million.

The tax for the period totaled SEK 0.0 million (0.0 m). The net loss for the period was SEK -123.2 million (-88.4 m), corresponding to a decrease of SEK 34.8 million. The lower result mainly relates to higher clinical costs.

Liquid assets, including short-term investments with a maximum term of three months, amounted to SEK 62.5 million (169.5m).

Summary of future development work

In the future, Medivir intends to primarily invest in clinical pharmaceutical projects in oncology.

It is the assessment of the Board and management that existing cash and cash equivalents are sufficient to cover the company's needs to complete the ongoing combination arm in phase 2a. The existing cash and cash equivalents, together with the loan commitment from Linc, are estimated to meet the company's liquidity needs into Q4 2025 according to current plans and assumptions.

The company is evaluating different financing options and the board and management make the assessment that the group has good conditions to carry out a financing within 12 months to ensure the group's continued operation and continue the development of the fostrox program.

Proposed treatment of non-restricted equity

The following non-restricted equity is available for disposition by the Annual General Meeting.

	SEK
Share premium reserve	749,317,260
Accumulated loss	-567,386,686
Net profit for the year	-123,179,949
Total	58,750,626

The Board of Directors proposes that the Annual General Meeting resolve that the above amount, namely SEK 58,750,626, be carried forward.

Dividend

The Board of Directors proposes that no dividend be paid for the 2024 fiscal year.

- -- -

Corporate Governance Report

The Parent Company is the Swedish public limited company, Medivir AB, whose shares are listed on the NASDAQ Stockholm stock exchange. Good corporate governance is an essential component of Medivir's efforts to create value for its shareholders and we endeavor at all times to:

- Generate optimum conditions for active and responsible corporate governance.
- Achieve a well-balanced division of responsibility between owners, the Board of Directors, and the company management.
- Maintain a high level of transparency in relationships with owners, the capital market, employees and society at large.

Compliance with the Swedish Code of Corporate Governance ("the Code")

Medivir has applied the Code since July 1, 2008 and has undertaken to follow best practice, wherever possible, with regard to corporate governance. The company has not deviated from any of the provisions of the Code in 2024.

Decision-making at shareholders' meetings

Medivir's shareholders exercise their right of decision at the Annual General Meeting and any Extraordinary General Meetings. See pages 19–20 for more information about Medivir's share and shareholders.

Annual General Meetings

Shareholders exercise their control over the company at the AGM or at EGMs. Minutes from and information on Medivir's General Meetings can be found on the website.

2024 Annual General Meeting

The Annual General Meeting was held on May 7, 2024. In all, 29 (14) shareholders attended, either in person or through proxies, representing 31.97 percent (29.39) of the votes. Uli Hacksell, Chairman of the Board, was elected to serve as Chairman of the AGM.

Matters resolved by the AGM:

 Re-election of Board Members Uli Hacksell, Lennart Hansson, Bengt Westermark, Yilmaz Mahshid and new election of Anna Törner and Angelica Loskog. Uli Hacksell was elected to serve as Chairman of the Board.

- The Auditors' fees for the period until the next AGM shall be payable upon approval of their invoice within the framework of the amount quoted.
- · Guidelines for remuneration to senior executives.
- Approval of the Remuneration Report.
- Re-election of Grant Thornton Sweden AB as Auditors.
- The Directors' fees for the period until the next AGM were set at a maximum of SEK 1,990,000, divided as follows: The Chairman shall receive SEK 690,000, and the other Members who are not employed by the company shall each receive SEK 260,000.
- Authorization of the Board on one or more occasions before the next AGM, with or without deviation from the shareholders' preferential rights, to approve the new issue of ordinary shares in a number that shall not collectively exceed 20 percent of the total number of shares outstanding in the company after exercise of this authorization. Issuance of new shares under the authorization shall be carried out on market terms.
- Resolution on a share matching program in accordance with the Board's proposal under a new incentive program.

Annual General Meeting 2025

The AGM 2025 will be held on May 7, at 7A Odenplan, Norrtullsgatan 6, Stockholm, Sweden.

Nomination Committee

Under the Nomination Committee procedure adopted at the 2024 AGM, the Chairman of the Board shall contact the three largest shareholders in terms of the number of votes at the end of the third quarter and offer them the opportunity to each appoint a representative to the Nomination Committee. If any of these shareholders waive their right to appoint a representative, the right shall pass to the shareholder with the next largest shareholding after these shareholders. According to the procedure, the Chairman of the Board shall also be a member of the Nomination Committee. The Committee members shall jointly elect a Chairman to lead the work of the Committee.

Nomination Committee duties

The duties have changed over the years in order to comply with the requirements of the Code. The primary duty of the Committee continues, however, to be to propose candidates for election to the Board



The model reflects the situation as of December 31, 2024.

of Directors. In order to ensure its ability to evaluate the expertise and experience required of Board Members, the Committee must keep itself informed of the Group's strategy and the challenges it will face. The Committee must also take into consideration all applicable rules governing the independence of the Board Members. The Committee shall also draw up proposals for resolution by the AGM regarding the remuneration and fees payable to: Board Members elected by the AGM but who are not employed by the company, the auditor and Members of the Nomination Committee.

To date, the Committee has not proposed payment of any remuneration to its members. The Nomination Committee proposes candidates for the position of auditor in consultation with the Board of Directors. The Nomination Committee is also tasked with proposing a candidate for election as Chairman of the AGM.

The work of the Nomination Committee ahead of the 2025 AGM

The work begins with a review of a checklist detailing all of the duties of the Committee as prescribed by the Swedish Code of Corporate Governance and by the Nomination Committee's Rules of Procedure as adopted by the AGM. A timetable is also set for the work. A good understanding of Medivir's operations is vital in enabling the members of the Committee to carry out their duties. The Chairman of the Board is responsible for the annual appraisal of the work of the Board, including the efforts of the individual Members of the Board. In 2024 the Board Members responded to a digital guestionnaire and the results were compiled. A report based on the results was then jointly discussed at the November Board Meeting, which provided the Board and its Chairman with a good picture of how the Board can improve its work. The Nomination Committee was also informed of the results of these appraisals, including the appraisal of the Chairman of the Board. The Committee interviewed all Board Members as part of the task of evaluating the Board of Directors. The Committee is thus able to

assess the expertise and experience required for Board Members. The Nomination Committee also studied the Group's appraisals of the quality and efficiency of the Auditor's work, including recommendations for auditors and audit fees. The Nomination Committee has held four meetings ahead of the 2025 Annual General Meeting. The Committee's full proposals for the 2025 AGM is published in conjunction with publication of the notice convening the AGM.

The composition of the 2024–2025 Nomination Committee was as follows:

- Karl Tobieson, Chairman of the Nomination Committee, and representing Linc AB
- Richard Torgerson, representing Nordea Funds AB
- Anders Hallberg, representing Hallberg Management AB
- Uli Hacksell, Chairman of the Board Medivir AB

Medivir's Nomination Committee has announced that for the 2025 Annual General Meeting it will propose re-election of Uli Hacksell, Lennart Hansson, Yilmaz Mahshid, Bengt Westermark Angelica Loskog and Anna Törner as board members. The Nomination Committee proposes that Uli Hacksell is re-elected Chairman of the Board.

Duties and work of the Board of Directors

The primary duty of the Board is to manage the Group's operations on behalf of the owners in such a way that the interests of the owners, in terms of a long-term healthy return on capital invested, are optimally protected. The Board manages and decides on Group-wide issues such as:

- · Strategic orientation and significant objectives.
- Significant issues in relation to the optimization of capital structure, investments, acquisitions, and divestments.

- Monitoring and control of operations, financial position, information provision and organizational issues, including appraisals of the Group's executive management.
- · Appointment and, when required, dismissal of the CEO.
- Overall responsibility for setting up efficient systems for internal control and risk management.
- · Significant policies.

Composition of the Board of Directors

The Members of the Board shall serve from the end of the AGM at which they were elected until the end of the next AGM.

There is no limit on the number of consecutive periods during which a person may be a Board Member. The Board of Directors elected by the shareholders at the 2024 AGM until the end of the 2025 AGM comprised six Members of the Board and no Deputy Members, including the Chairman of the Board. The CEO and CFO also attend Board Meetings. However, they are not present for matters that may involve a conflict of interest, or where it is otherwise inappropriate for them to attend, such as in conjunction with the evaluation of the CEO's work. See page 33 for a presentation of the Members of the Board.

Rules of Procedure and Board Meetings

The Board of Directors adopts written Rules of Procedure every year, clarifying the duties of the Board and regulating the division of labor of the Board, including the role of the Chairman, the decision-making process within the Board, the Board's schedule of meetings, notices convening Board Meetings, agendas and minutes.

The Rules of Procedure also regulate how the Board shall receive information and documentation in order to ensure its ability to take well-founded decisions. The Board adopts written instructions for the CEO each year, clarifying the CEO's responsibility for the ongoing administration, methods of reporting to the Board, the requirement for internal control instruments, and other matters requiring a decision by the Board or which must be reported to the Board. The Rules of Procedure require an inaugural Board Meeting to be held immediately after the AGM. The Board normally also holds a minimum of six additional Meetings each year. Four of these Meetings are held in conjunction with the publication of the Group's annual and interim reports. Each meeting addresses the company's project portfolio and business development. In addition, at least one meeting addresses specific long-term strategy issues. The budget and economic outlook are addressed at the final Meeting of each calendar year. Additional meetings, incl. online meetings, are held as required.

Members of the Nomination Committee

The Nomination Committee, ahead of the 2025 AGM (appointed by the biggest shareholders in terms of the number of votes held on Sept. 30, 2024)

Name Representing		Proportion of votes, % Sept. 30, 2024
Karl Tobieson	Linc AB	11.41
Richard Torgerson	Nordea Funds AB	9.07
Anders Hallberg	Hallberg Management AB	6.73
Uli Hacksell	Medivir's Chairman of the Board (convenor)	0.89
Total		28.10

Responsibilities of the Chairman of the Board

The Chairman is responsible for ensuring that the work of the Board is well-organized, conducted efficiently, and that the Board fulfills its obligations. The Chairman monitors company operations in dialogue with the CEO and is responsible for ensuring that other Board Members receive the information and documentation required to enable a high standard of discussion and decision-making, and for monitoring the implementation of the Board's decisions. The Chairman is responsible for conducting an annual appraisal of the Board's work and for ensuring that the Nomination Committee is provided with the results of the appraisals. The Board has evaluated its work during the year by means of an online questionnaire comprising ca. 50 questions in seven areas. The Board has completed the same questionnaire for eight years, for which reason a good description of the trend was obtained. This year's evaluation of the board of directors shows an even and strong result over all seven question areas. The results of the evaluation were presented to the Nomination Committee. The Chairman represents Medivir on ownership issues.

The work of the Board of Directors in 2024

The Board has held 19 minuted Meetings in 2024 at which the Members had the opportunity to participate virtually. The attendance of the individual Members at these Meetings is shown in the table on page 29. All meetings followed an approved agenda which, together with the documentation for every item, was provided to the Members before the relevant meeting. An ordinary Board Meeting usually lasts for just over half a day in order to ensure sufficient time for presentations and discussions. The CEO and CFO participate in the majority of Board Meetings. Reviews of the current business position, developments relating to ongoing projects, the Group's results and financial position, liquidity and the outlook for the rest of the year are conducted at every ordinary Board Meeting.

A member of Group management usually reviews a relevant strategic issue. The work of the Board during the year largely focused on:

- · Development of the project portfolio.
- Financial development and capital acquisition.
- Interim Reports, the Year-end Report, and the Annual Report.

- Collaborations and partnerships.
- Overview of corporate management.
- Reviews of proposals regarding salaries, variable and fixed remuneration.
- · Review of the results of, and proposals for, long-term incentive plans.
- Reviews of the company's risk management, governance, and internal controls.
- Reviews of reports from the company's Auditor elected by the AGM, including the Auditor's audit plan.

The Board's Rules of Procedure



The Board of Directors' attendance and fees¹⁾

ATTENDANCE (TOTAL TOTAL NUMBER OF MEETINGS) REMUNERATION

			Independent in relation to the	Independent in relation to major		
Members elected by the AGM	Elected	Born	company	shareholders	Board Meetings	
Uli Hacksell, chairman	2018	1950	No	Yes	19/19	690,000
Lennart Hansson	2018	1956	Yes	Yes	16/19	260,000
Angelica Loskog ²⁾	2024	1973	Yes	Yes	8/8	260,000
Yilmaz Mahshid	2021	1979	No	Yes	19/19	260,000
Anna Törner ²⁾	2024	1963	Yes	Yes	7/8	260,000
Bengt Westermark	2017	1945	Yes	Yes	19/19	260,000

1) The attendance of the Board members refers to the year 2024. Total remuneration refers to fees paid to the Board of Directors during the period from May 20234 – April 2025. The fee payable to Members of the Board elected by the Annual General Meeting is determined by the Annual General Meeting in line with a proposal by the Nomination Committee. Fees excludes travel expenses. Differences arise between the maximum fee approved by the Annual General Meeting and the actual amount disbursed, as the actual amount disbursed during the calendar year is a combination of the fees paid between the two most recent General Meetings. See Note 4 on pages 45–46 for the actual amount disbursed.

2) Appointed at the AGM on May 7, 2024.

Group management

The Board appoints the CEO and, where necessary, the Deputy CEO. The CEO leads the work of Group management and is responsible, together with Group management, for ensuring that the operating activities are conducted in accordance with the provisions of the Swedish Companies Act, other legislation and regulations, applicable regulations for listed companies, the Articles of Association, and the CEO's Instructions. Group management has a broad composition of individuals with in-depth and extensive experience of R&D, registration and approval of pharmaceuticals, and the requisite expertise in commercial development, accounting, finance and communication. For a presentation of Group management, see page 34. The role of Group management is to:

- Set goals, allocate resources, and follow up on the performance of the company and the development of the projects.
- Produce information and documentation that enables the Board to take well-founded decisions.
- Implement the strategy adopted by the Board throughout the organization on the basis of the annual strategic work.
- Following up on established goals is a key tool in the management of our operational work.

Guidelines for remuneration to senior executives

The guidelines are in all material aspects corresponding to the guidelines adopted at the 2024 annual general meeting. Senior executives includes the managing director and other persons in the group

management. The guidelines do not cover compensation that is decided by the general meeting.

A remuneration report, which includes the remuneration regulated by the guidelines adopted at the general meeting, has been prepared separately and will be presented at the Annual General Meeting in May 2025.

The guidelines' promotion of Medivir's business strategy, long-term interests and sustainability

Medivir creates shareholder value by developing innovative cancer medicines for major medical needs, either in-house or in partnership with other companies. For further information on Medivir's business strategy, please visit the Company's website www.medivir.com. The successful implementation of the business strategy and the safeguarding of Medivir's long-term interests, including its sustainability, requires that Medivir can recruit and retain competent employees who work to achieve maximum shareholder and customer value. This requires that Medivir can offer competitive remuneration. These guidelines enable senior executives to be offered a competitive total compensation.

In Medivir, long-term incentive programs have been established by warrant- and share matching programs. They have been decided by the general meeting and are therefore not covered by these guidelines. More information about the previous incentive programs is available on Medivir's website.

The forms of compensation etc.

The compensation for senior executives must be market-based and may consist of the following components: fixed cash salary, variable cash compensation, pension benefits and other benefits. The general meeting can in addition - and independently of these guidelines decide on, for example, share and share price-related compensation. The total compensation for senior executives should contain a balanced mix of the above-mentioned components and conditions in the event of termination as well as severance pay. The board should annually evaluate whether share or share price-related long-term incentive programs should be proposed to the general meeting.

The fixed cash salary must be individual and based on the senior executive's areas of responsibility and experience.

The variable cash compensation may amount to no more than 50 percent of the fixed annual cash salary.

For senior executives, pension benefits must be defined contribution unless the executive is covered by a defined benefit pension according to mandatory collective agreement provisions. Variable cash compensation must be pensionable.

The pension premiums for a defined contribution pension must amount to a maximum of 25 percent of the fixed annual cash salary, unless otherwise stipulated in the collective agreement. The board shall have the right to offer other solutions that are cost-equivalent for the company, regardless of the above.

Other benefits may include i.a. company car and occupational health care. Such benefits must be of limited value in relation to other

Remuneration to senior executives (SEK thousand)

		Performance-		Severance		
Year	Fixed salary	related pay	Benefits	рау	Pension	Total
2024	2,622	585	83	3,290	648	3,938
2023	2,569	945	83	3,597	630	4,228
2024	6,948	893	80	7,921	2,103	10,024
2023	6,391	1,402	45	7,838	1,843	9,681
2024	9,569	1,478	164	11,212	2,751	13,962
2023	8,960	2,347	128	11,435	2,474	13,908
	2024 2023 2024 2023 2023 2024	Year Fixed salary 2024 2,622 2023 2,569 2024 6,948 2023 6,391 2024 9,569	2024 2,622 585 2023 2,569 945 2024 6,948 893 2023 6,391 1,402 2024 9,569 1,478	Year Fixed salary related pay Benefits 2024 2,622 585 83 2023 2,569 945 83 2024 6,948 893 80 2023 6,391 1,402 45 2024 9,569 1,478 164	Year Fixed salary related pay Benefits pay 2024 2,622 585 83 3,290 2023 2,569 945 83 3,597 2024 6,948 893 80 7,921 2023 6,391 1,402 45 7,838 2024 9,569 1,478 164 11,212	YearFixed salaryrelated payBenefitspayPension20242,622585833,29064820232,569945833,59763020246,948893807,9212,10320236,3911,402457,8381,84320249,5691,47816411,2122,751

compensation and be consistent with what is market-wise customary in the respective geographic market. Other benefits may total no more than 15 percent of the fixed annual cash salary.

Termination of employment

Upon termination of the senior executive's employment, a mutual notice period of no more than six months shall apply. As far as the CEO is concerned, however, the notice period in case of termination by the company can amount to a maximum of 12 months. Fixed cash salary should be paid during the notice period. As a starting point, severance payments or similar compensation shall not be paid.

Criteria for distribution of variable cash compensation, etc.

Variable cash compensation must be linked to predetermined and measurable criteria, which can be financial or non-financial, designed with the aim of promoting the company's long-term value creation. The criteria should relate to the development in the development projects the Company conducts and the partnerships the Company enters into for the acceleration of clinical development and future commercialization, as well as the compensation (for example, one-off payments at the conclusion of the agreement, milestone compensation, compensation for research services, or royalties) this development results in. The criteria must further be designed to promote Medivir's business strategy and long-term interests, including its sustainability.

Fulfillment of criteria for payment of variable cash compensation must be measured over a period of one year. When the measurement period for fulfillment of criteria for the payment of variable cash compensation has ended, the extent to which the criteria have been fulfilled must be determined. The board is responsible for the assessment regarding variable cash compensation to senior executives. As far as financial targets are concerned, the assessment must be based on the financial information most recently published by the company.

Salary and employment conditions for employees

When preparing the board's proposal for these remuneration guidelines, salary and employment conditions for the company's employees have been taken into account. Information regarding the employees' total remuneration, the components of the remuneration as well as the increase and rate of increase of the remuneration over time have formed part of the board's decision-making basis when evaluating the fairness of the guidelines and the restrictions that follow from these.

The decision-making process for establishing, reviewing and implementing the guidelines

The board has not set up a remuneration committee, but the tasks assigned to such a committee is carried out by the board of directors in its entirety. The board's proposal for guidelines for remuneration to senior executives has therefore been prepared by the board. The board must draw up proposals for new guidelines at least every four years and submit the proposal for decision at the annual general meeting. The guidelines shall apply until new guidelines are adopted by the general meeting. Since the board has not established a remuneration committee, the board is also responsible for following and evaluating programs for variable remuneration for group management, the application of guidelines for remuneration to senior executives and current remuneration structures and remuneration levels in the group. In the board's consideration of and decisions on remuneration-related matters, the CEO or other senior executives are not present, to the extent that they are affected by the matters.

Deviation from the guidelines

The board may decide to temporarily deviate from the guidelines in whole or in part, if in an individual case there are special reasons for it and a deviation is necessary to satisfy Medivir's long-term interests, including its sustainability, or to ensure Medivir's financial viability.

Evaluation of principles for remuneration to senior executives

In 2024, Medivir has complied with the remuneration principles for senior executives approved by the AGM.

Long-term incentive plans

The purpose of long-term incentive plans is to generate the conditions for retaining and recruiting competent personnel and to offer employees an attractive opportunity to acquire a stake in the Group, so as to encourage continued company loyalty by combining the interests of the shareholders and the employees.

Warrants

At the beginning of the period, there were 1,060,000 outstanding warrants in the ongoing incentive programs. During December 2024, 535,000 warrants in the 2021 program expired. The total number of outstanding warrants at the end of the period amounted to 525,000.

In May 2021, the Board of Directors proposed and the AGM approved a new long-term incentive program. During the second guarter 2021, Medivir employees bought 230 000 warrants at a market value of 1.00 each with an exercise price of SEK 13.79 per share. In the fourth guarter 2021, Medivir employees bought an additional 305,000 warrants of which incoming CEO bought 240,000. These warrants were issued at a market value of SEK 1.71 each with an exercise price of SEK 13.79 per share. The warrants may be exercised to subscribe for new ordinary shares during the period from 1 December 2024 up to and including 15 December 2024. The valuation calculation for 2021 was based on the following figures: term, 3.60 years; strike price, SEK 13.79; VWAP, SEK 7.88; risk-free interest rate, 0.4 percent; volatility, 41 percent. After recalculation caused by the rights issue in guarter 4 2023, each such warrant entitles the holder to subscribe for 1.06 new ordinary shares in the company at a subscription price of SEK 12.98. During December 2024, 535,000 warrants in the 2021 program expired. No shares were subscribed.

In May 2022, the Board of Directors proposed and the AGM approved a new long-term incentive program with similar terms to the program in 2021. In the fourth quarter 2022, Medivir employees bought 525,000 warrants of which CEO bought 250,000. These warrants were issued at a market value of SEK 0.77 each with an exercise price of SEK 14.13 per share. The warrants may be exercised to subscribe for new ordinary shares during the period from 1 December 2025 up to and including 15 December 2025. The valuation calculation for 2022 was based on the following figures: term, 3.12 years; strike price, SEK 14.13; VWAP, SEK 8.07; risk-free interest rate, 2.14 percent; volatility, 36 percent. After recalculation caused by the rights issue in quarter 4 2023, each such warrant entitles the holder to subscribe for 1.06 new ordinary shares in the company at a subscription price of SEK 13.30.

Share savings program

At the beginning of the period, there were 105,750 investment shares in ongoing share savings programs. In Q2 2024, a new share savings

program was implemented, and participants acquired a total of 126,000 investment shares. Total outstanding investment shares at the end of the period amounted to 231,750.

In May 2023, the Board of Directors proposed and the AGM approved a new long-term incentive program in the form of a share matching program. For each investment share, participants have the opportunity, provided that certain conditions are met, to receive one (1) ordinary share free of charge within the framework of LTIP 2023 ("matching shares") and in addition, provided that certain performance conditions are met, a maximum of five (5) additional ordinary shares ("performance shares") free of charge according to the terms of the program. As of December 31, 2023, Medivir's employees have purchased 105,750 investment shares at a price of SEK 7.34. The earned period is until the publication of the interim report for January-March 2026. After recalculation due to rights issue during quarter 4 2023, each investment share entitles to 1.22 ordinary shares.

In May 2024, the board and the annual general meeting approved a new long-term incentive program in the form of a share matching program. For each investment share, participants have the opportunity, provided that certain conditions are met, to receive one (1) ordinary share free of charge within the framework of LTIP 2024 ("matching shares") and in addition, provided that certain performance conditions are met, a maximum of five (5) additional ordinary shares ("performance shares") free of charge according to the terms of the program. As of December 31, 2024, Medivir's employees have purchased 126,000 investment shares at a price of SEK 2.94. The earned period is up to and including publication of the interim report for January-March 2027.

Election of auditors

The duties of the Nomination Committee include proposing an auditor to the AGM. Grant Thornton Sweden AB (GT) was appointed as the company's external auditors for a one-year period up to and including the 2025 AGM. Therese Utengen, Authorized Public Accountant, is the Auditor-in-Charge for Medivir.

• The auditors work according to an audit plan and report their observations on a rolling basis to the Board, both during the course of the audit and in conjunction with the preparation of the annual accounts.

- The auditors conduct an overview review of one interim report and an audit of the annual financial statement in order to assess their accuracy, completeness and the correspondence of the accounts with generally accepted accounting practice and relevant accounting principles.
- The Auditor-in-Charge attends the AGM at which he or she presents details of the audit work and observations made.

Auditors' fees

Fees for auditing Medivir's accounts are determined by the AGM in line with proposals by the Nomination Committee. Auditors' fees in 2024 and 2023 are shown in the table below.

Audit and audit consulting costs (SEK thousand)

	2024	2023
Grant Thornton		
Audit engagement	416	96
Auditing activities other than audit engagement	40	450
Tax advice	-	-
Other services	96	75
Total, Grant Thornton	552	621
PwC		
Audit engagement	-	413
Auditing activities other than audit engagement	-	55
Tax advice	-	-
Other services	-	-
Total, PWC	-	468
Total	552	1,088

The Board of Directors' Internal Controls Report

Internal control

The following presentation comprises the Board of Directors' report on Internal Controls. The purpose of internal controls is to shed light on Medivir's systems for monitoring and controlling operational risks in relation both to strategy and operational practice and to compliance with legislative and regulatory requirements. It shall also provide reasonable assurance of the reliability of the external financial reporting. The internal controls include, amongst other things, a control environment, risk assessment, control activities, information and communication, and monitoring.

The Board has evaluated the need to appoint a special function for internal audit, but has assessed that the company's size and the nature of the business do not justify this.

Control environment

Medivir's internal control structure is based on the division of labor between the Board of Directors, the CEO and other members of the management team. Medivir is also subject to the guidelines and regulations issued by the Swedish Medical Products Agency with regard to research and trials of potential new pharmaceutical products.

Medivir's control environment is based on:

- Steering documents, such as the Board's Rules of Procedure and the CEO's Instructions, quality systems, policies and guidelines.
- Medivir's core values and Code of Conduct.
- The company's organization and the way in which it conducts its operations, with clearly defined roles and areas of responsibility, and delegation of authority.
- The company's quality process and its guidelines, which ensure compliance with the permits issued by the Swedish Medical Products Agency.
- Group-wide planning processes, such as the process for appraisal of the R&D portfolio, the budget process, and performance reviews.

In addition to external laws and regulations, the internal control environment comprises policies and guidelines. These internal steering documents are updated regularly in line with changes in both internal and external requirements. The internal steering documents include:

- The Articles of Association
- The Board of Directors' Rules of Procedure and the written instructions for the CEO
- Guidelines for remuneration to senior executives

- Quality Manual
- Finance Policy
- Information Policy
- IT policy
- Accounting and HR Manuals
- Code of Conduct

Operational and financial reports are drawn up on a monthly and quarterly basis for the Group, the Parent company, the subsidiary companies, operating units and projects. The process includes specific controls that shall be carried out in order to ensure that the reports are of a high quality.

Risk assessment

An effective risk assessment reconciles Medivir's business opportunities and results with the requirements of shareholders and other stakeholders for stable, long-term value growth and control. Medivir continuously updates its risk analysis with regard to the assessment of operational risks. The risk work is reported annually to the Board of Directors.

Medivir is exposed to the following main risk categories:

- Strategic risks and external risks such as regulatory approval, competition, price changes and patent protection.
- Operating risks such as partnerships, uncertainty in the context of research projects, disruptions to production, data security and reliance on key persons and partnerships.
- Financial risks such as liquidity, interest, currency and credit risks.

Medivir's risk assessment is designed to identify and evaluate the most significant risks and to ensure that there are sufficient control points in place during the processes to manage these risks. Policies and guidelines are important steering tools. For a more detailed presentation of risk exposure and the way in which Medivir handles it, see pages 47–49.

Control activities

Procedures and activities have been structured to handle and remedy significant risks. The activities include regular reviews of the research portfolio, internal audits of the quality manual and of compliance with documented procedures for handling clinical projects, review and control of significant suppliers, and monitoring and following up of financial analyses and key ratios.

Risk management and external factors

During the year, the Board's risk assessment paid special attention to, in addition to industry-specific risks, the increasing international uncertainty, including through Russia's invasion of Ukraine, Hamas's terror attack and Israel's counter-warfare, as well as the conflict over Taiwan. Although central banks seem to have inflation at the moment, under control, there is still a risk that political and geopolitical conflicts have a negative impact on the economy and inflation.

Information and communication

Medivir has information and communication pathways that are designed to promote the completeness and accuracy of the external communication. The Board of Directors approves the consolidated annual accounts and the year-end financial statement, and tasks the CEO with presenting guarterly reports in accordance with the Board's Rules of Procedure. All financial reports are published in accordance with applicable regulations. External information is communicated through channels such as the Medivir website (www.medivir.com), where quarterly reports, year-end financial statements, annual reports, press releases and news are published. The Board of Directors and management receive ongoing reports on the Group's position, profit performance, and operational development in terms of the status both of research projects and other business-critical areas. The most important communication channels within the company include the intranet, where quality systems, policies, guidelines and information are published, and regular information meetings for all members of staff.

Monitoring

The Board of Directors regularly reviews the Group's development projects and business development strategy, as well as all financial reporting and liquidity.

The Board of Directors' follow up of internal control is mainly carried out by Medivir's auditors, who review operations in accordance with a set audit plan and follow up annually on selected aspects of the internal controls annually within the framework of the statutory audit. Once an audit is completed, observations are reported back to the Board on a rolling basis. The Auditor-in-Charge also attends at least one Board meeting per year and reports the observations made during the audit for the year and the operational routines. The practice on these occasions is to set time aside for specific discussions not attended by the CEO or other employees.

Board of Directors



Uli Hacksell

Born: 1950

Title: Chairman. Member of the Board since 2018.

Education: Pharmacist and PhD. Background: Senior positions at major pharmaceutical and biotech companies for over 30 years and more than 10 years' experience as CEO of publicly held companies. As CEO of ACADIA Pharmaceuticals between 2000 and 2015, he led its development from a private start-up company to a public, multibilliondollar company. In the 1990s, he held senior positions at Astra AB. prior to which he was a Professor of Organic Chemistry at Uppsala University.

Other directorships: Member of the Board of Active Biotech.

Shares in Medivir: 1,000,000 ordinary shares.



Lennart Hansson

Born: 1956

Title: Member of the Board since 2018.

Education: Ph.D. in Genetics from Umeå University.

Background: Extensive experience in senior positions in the fields of pharmaceutical and commercial development in both biotech and pharmaceutical companies, such as KabiGen AB, Symbicom AB, Astra Zeneca, and Biovitrum AB, and as CEO of Arexis AB. Responsible for Industrifonden's life sciences operations between 2008 and 2016. He has held seats on the Boards of over 30 companies and is also a co-founder of two pharmaceutical development companies.

Other directorships: . Chairman of the Boards of Cinclus Pharma Holding AB, QureTech Bio AB, Ignitus AB and Sixera Pharma AB.

Shares in Medivir: 40,000 ordinary shares.



Angelica Loskog

Born: 1973

Title: Member of the Board since 2024.

Education: Ph.D. in Clinical Immunology from Uppsala University.

Background: More than 25 year's academic drug development experience within immune oncology and is adjunct Professor of immunotherapy at Uppsala University. She is the CEO of Lokon Pharma since 2012 and a scientific advisor at venture cap Nexttobe, Further, she has >10 year's board experience from privately owned biotech's such as Chemilia, Bioimics and the public company Hansa Biopharma.

Other directorships: Chairperson of the Board of Repos Pharma. Member of the Board of Lokon Pharma. Shares in Medivir: 6,309 ordinary

shares

Shares in Medivir: 50.000 ordinary shares



Yilmaz Mahshid

Born: 1979

2021. Education: Ph.D. Medical Sciences, Karolinska Institutet.

Title: Member of the Board since

Background: CFO at Egetis Therapeutics AB. Former CFO at PledPharma and among others responsible for the listing of the company at Nasdag Stockholm Main Market and former CEO of Medivir. Prior to that Investment Manager & Controller at Industrifonden and healthcare analyst at Pareto Securities and Öhman Fondkommission. Started his career as a researcher at Karolinska Institutet and later at the pharmaceutical companies Biolipox and Orexo.

Other directorships: Board member of Mahshid Advisors.



Anna Törner

Born: 1963

Title: Member of the Board since 2024.

Education: Ph.D. from Karolinska Institutet/MEB with a focus on statistics, MScs in pharmacy and mathematical statistics.

Background: Broad experience from drug development, especially regulatory affairs, from Regulatory Authorities, pharmaceutical companies and consultancy. Founder of the consulting company SDS Life Science which offers expert services within drug development and statistics. Great interest in the design of clinical studies and communication with authorities.

Other directorships: Member of the Boars of MedCap AB, Akiram Therapeutics, Attgeno AB and Lett Renovering AB.

Shares in Medivir: 0 ordinary shares.



Benat Westermark

Born: 1945

Title: Member of the Board since 2017.

Education: Professor of Tumor Biology at Uppsala University, Faculty of Medicine, since 1986.

Background: Dean of the Faculty of Medicine at Uppsala University, 1996-2002, and Vice-Rector of Medicine and Pharmacy, 1999-2002. Chairman of the research board of the Swedish Cancer Societv. 2003-2013. He has published over 300 papers in scientific journals, primarily on the mechanisms governing the uncontrolled growth of cancer cells. Member of the Royal Swedish Academy of Sciences, the European Molecular Biology Organisation, and the European Academy of Cancer Sciences.

Other directorships: Co-founder and Chairman of the Board of Mesenkia Therapeutics AB. Member of various advisory groups for medical research funding. Shares in Medivir: 32,000 ordinary shares.

Refers to the shareholding on March 7, 2025. See websitre for current holdings,

Management



Jens Lindberg

Born: 1971.

Title: Chief Executive Officer. Education: Bachelor of Science in Business Administration.

Employed: 2022.

Background: 25 years of experience from pharmaceutical industry spanning global and local responsibilities. Has led product strategy development for late stage compounds preparing for regulatory approval and commercialisation as well as execution of launch for multiple compounds in specialty care. Primary area of focus in the past 10 years in the field of Oncology. Experience also includes interim CEO role for Sedana Medical AB and Director Investor Relations at AstraZeneca.

Shares in Medivir: 167,000 ordinary shares.

Warrants in Medivir: 250,000.



Pia Baumann

Born: 1966.

Title: Chief Medical Officer.

Education: PhD, MD and specialist degree in oncology at Karolinska Institute/University hospital.

Employed: 2023.

Background: Pia Baumann has substantial experience in drug development in the cancer field. Her experience comes from many years of clinical work at Karolinska Hospital and larger pharmaceutical companies as well as smaller biotech companies. Pia has developed global product strategies as well as designed and conducted clinical studies in close collaboration with leading clinics. Former Vice President Medical at AstraZeneca. Prior to that leading, global positions in cancer drug development at Takeda, Incyte and ARIAD Pharmaceuticals.

Shares in Medivir: 96,000 ordinary shares.

Warrants in Medivir: 0.



Magnus Christensen

Born: 1974.

Title: Chief Financial Officer.

Education: B.Sc. in Economics and Business Administration. Employed: 2019.

Background: More than 20 years of experience in business and finance. Interim CEO at Medivir, May 2021-January 2022. Previously CFO at O'Learys Trademark AB. Prior to that, Interim CFO at Rebtel and Head of Business Control at ICA Sverige AB. Prior senior positions at Scan AB and SkiStar AB. Experience of finance in listed, private equity and private companies.

Shares in Medivir: 91,000 ordinary shares.

Warrants in Medivir: 150,000.



Malene Jensen

Born: 1970.

Title: VP Clinical Development. Education: PhD in Clinical Neuroscience, Karolinska Institutet, MSc in Molecular Biology, Stockholm University.

Employed: 2021.

Background: More than 17 years' experience of clinical development from large and small pharma such as Sedana Medical, Affibody and Astra Zeneca, as well as from academic innovation platforms. Has led development projects for biologics, small molecules and medical device within several therapeutic areas. More than 20 years' experience of project- and portfolio management.

Shares in Medivir: 23,320 ordinary shares.

Warrants in Medivir: 0.



Fredrik Öberg

Born: 1965.

Title: Chief Scientific Officer. Education: PhD in Medical Science at Uppsala Universitet.

Employed: 2011. Background: More than 25 years of experience in cancer research. Over

the past 10 years, focused on industrial drug discovery in oncology. Prior to that he managed an academic research group at Uppsala University as principal investigator, and has initiated several innovative scientific projects in cancer biology. He has published more than 50 scientific articles and holds several patents. Associate professor of Experimental Pathology at Uppsala University.

Shares in Medivir: 123,908 ordinary shares.

Warrants in Medivir: 100,000.

Refers to the shareholding on March 7, 2024. See websitre for current holdings.

Income Statements

		GROUP		PARENT COMPANY	
The Group's Income Statement, SEK k	NOTE	2024	2023	2024	2023
Net sales	1	3,484	7,633	3,484	7,633
Other operating income	24	978	1,363	978	1,363
Total income		4,462	8,997	4,462	8,997
Other external costs	3, 5	-101,273	-68,865	-104,517	-71,963
Personnel costs	4	-27,163	-27,373	-27,163	-27,373
Depreciation, amortization and impairment	12, 13, 14	-2,728	-2,741	-127	-137
Other operating expenses		-639	-1,433	-639	-1,433
Operating profit/loss		-127,341	-91,414	-127,984	-91,908
Profit/loss from participations in Group companies	6	_	_	_	528
Interest income and similar profit/loss items	8	4,807	3,005	4,807	3,005
Interest expenses and similar profit/loss items	9	-783	-913	-2	-2
Profit/loss after financial items		-123,317	-89,322	-123,180	-88,377
Tax	10	-	-	-	-
Net profit/loss for the year		-123,317	-89,322	-123,180	-88,377
Net profit/loss for the year attributable to:					
Parent Company shareholders		-123,317	-89,322	-123,180	-88,377
Earnings per share, calculated from the profit/loss attributable to: Parent Company shareholders during the year					
Earnings per share	11				
Basic earnings per share, all operations		-1.08	-1.48	-1.08	-1.46
Diluted earnings per share, all operations		-1.08	-1.48	-1.08	-1.46
Average number of shares, '000		114,051	60,438	114,051	60,438
Average number of shares after dilution, '000		114,051	60,438	114,051	60,438
Number of shares at year-end, '000		114,618	105,371	114,618	105,371

- = not applicable

Statement of Comprehensive Income

	GROUP		PARENT COMPANY	
The Group's Income Statement, SEK k	2024	2023	2024	2023
Net profit/loss for the year	-123,317	-89,322	-123,180	-88,377
Other comprehensive income				
Items that may be reclassified in the Income Statement				
Translation differences	-	-64	-	-
Total other comprehensive income	-	-64	-	-
Total comprehensive income for the year	-123,317	-89,386	-123,180	-88,377

- = = not applicable

Balance Sheets

		GROUP		PARENT COMPANY	
SEK k	NOTE	2024 31 dec	2023 31 dec	2024 31 dec	2023 31 dec
ASSETS	NOTE	31 uec		51 uec	31 uec
Fixed assets					
Intangible fixed assets					
Acquired research and development		96,312	96,312	96,312	96,312
Capitalized research and development		0	0	0	0
Total intangible fixed assets	12	96,312	96,312	96,312	96,312
Property, plant and equipment	12	50,012	50,012	50,012	50,012
Buildings and land	13	0	0	0	0
Equipment, tools, fixtures and fittings	13	85	212	85	212
Right-of-use assets	14	9,550	12,150	-	
Total property, plant and equipment		9,635	12,363	85	212
Financial fixed assets		,			
Participations in Group companies	15	_	_	100	100
Financial assets	7,16	0	0	0	0
Total financial fixed assets	i	0	0	100	100
Total fixed assets		105,947	108,675	96,497	96,624
Current assets					
Current receivables					
Accounts receivable	7	-	-	-	-
Tax receivables		1,446	1,446	1,446	1,446
Other receivables		889	1,329	889	1,329
Prepaid expenses and accrued income	17	1,781	6,946	2,569	7,735
Total current receivables		4,116	9,721	4,905	10,510
Short-term investments					
Other short-term investments	18	51,697	143,963	51,697	143,963
Cash and bank balances	18	10,832	25,553	10,778	25,498
Total short-term investments		62,529	169,516	62,475	169,461
Total current assets		66,645	179,237	67,379	179,971
TOTAL ASSETS		172,591	287,912	163,876	276,595

– = not applicable

	GROUP		PARENT COMPANY	
SEK k NOTE	2024 31 dec	2023 31 dec	2024 31 dec	2023 31 dec
EQUITY AND LIABILITIES	01400		01400	
Equity, Group				
Share capital	57,309	52,685	_	_
Other capital contributed	926,015	910,269	_	_
Exchange rate difference	-3,309	-3,309	-	_
Accumulated profit/loss	-864,499	-741,721	-	-
Total equity, Group	115,517	217,925	-	_
Equity, Parent Company				
Restricted equity				
Share capital	-	-	57,309	52,685
Total restricted equity	-	-	57,309	52,685
Non-restricted equity				
Non-restricted share premium fund	-	-	749,317	733,091
Accumulated profit/loss	-	-	-567,387	-479,068
Net profit/loss for the year	-	-	-123,180	-88,377
Total non-restricted equity 26	-	-	58,751	165,645
Total equity, Parent Company	-	-	116,060	218,331
Non-current liabilities				
Lease debt 23	8,608	11,264	-	-
Total non-current liabilities	8,608	11,264	-	-
Current liabilities				
Accounts payable 7	12,067	16,360	12,067	16,630
Liabilities to Group companies 2	-	-	1,811	1,811
Lease debt, short-term 23	2,461	2,271	-	-
Other liabilities	1,425	1,286	1,425	1,286
Accrued expenses and deferred income 19	32,514	38,807	32,514	38,807
Total current liabilities	48,467	58,724	47,817	58,264
Total equity and liabilities	172,591	287,912	163,876	276,595

Pledged assets are reported in Note 20 and, Undertakings and Contingent Liabilities in Note 21.

Changes in Equity

Group, SEK k	Share capital	Other capital contributed	Translation reserve	Accumulated profit/loss	Total equity	Number of shares
Opening balance, January 1, 2023	27,868	805,349	-3,245	-637,184	192,789	55,735,651 ¹
Net profit/loss for the year	-	-	-	-89,322	-89,322	-
Exchange rate differences	-	-	-64	-	-64	-
Total comprehensive income for the period	-	-	-64	-89,322	-89,386	-
Share savings program	485	291	-	472	1,249	970,500
New share issue	24,332	104,629	-	-	128,961	48,664,647
Transaction costs	-	-	-	-15,688	-15,688	-
Closing balance, December 31, 2023	52,685	910,269	-3,309	-742,721	217,925	105,370,798 ²
Opening balance, January 1, 2024	52,685	910,269	-3,309	-741,721	217,925	105,370,798 ³
Net profit/loss for the year	-	-	-	-123,317	-123,317	-
Exchange rate differences	-	-	-	-	-	-
Total comprehensive income for the period	-	-	-	-123,317	-123,317	-
Share savings program	850	-480	-	1,239	1,609	1,700,000
New share issue	3,774	16,226	-	-	20,000	7,547,170
Transaction costs	-	-	-	-700	-700	-
Closing balance, December 31, 2024	57,309	926,015	-3,309	-864,499	115,517	114,617,9684

1) Opening number of shares in 2023: 0 class A shares and 55,735,651 class B shares, nominal value: SEK 0.50 (of which 11,413 class B shares held by the company).

2) Closing number of shares in 2023: 104,506,048 ordinary shares and 854,750 C shares, nominal value: SEK 0,50 (of which ordinary shares 11,413 and C shares 864,750 held by the company).

3) Opening number of shares in 2024: 104,506,048 ordinary shares and 854,750 C shares, nominal value: SEK 0,50 (of which ordinary shares 11,413 and C shares 864,750 held by the company).

4) Closing number of shares in 2024: 112,167,805 ordinary shares and 2,450,163 C shares, nominal value: SEK 0,50 (of which C shares 2,450,163 held by the company).

1) Opening number of shares in 2023: 0 class A shares and 55,735,651 class B shares, nominal value: SEK 0.50 (of which 11,413 class B shares held by the company).

2) Closing number of shares in 2023: 104,506,048 ordinary shares and 854,750 C shares, nominal value: SEK 0,50 (of which ordinary shares 11,413 and C shares 864,750 held by the company).

3) Opening number of shares in 2024: 104,506,048 ordinary shares and 854,750 C shares, nominal value: SEK 0,50 (of which ordinary shares 11,413 and C shares 864,750 held by the company).

4) Closing number of shares in 2024: 112,167,805 ordinary shares and 2,450,163 C shares, nominal value: SEK 0,50 (of which C shares 2,450,163 held by the company).

The nominal value has been calculated as the share capital divided by the total number of shares. Proposed dividend for 2024: SEK 0 per share.

Parent Company, SEK k	Share capital	Other capital contributed	Translation reserve	Accumulated profit/loss	Total equity	Number of shares
Opening balance, January 1, 2023	27,868	628,171	-375,915	-87,938	192,186	55,735,651 ¹
Appropriation of profits:						
Profit/loss for the previous year brought forward	-	-	-87,938	87,938	-	-
Net profit/loss for the year	-	-	-	-88,377	-88,377	-
Share savings program	485	291	472	-	1,249	970,500
New share issue	24,332	104,629	-	-	128,961	48,664,647
Transaction costs	-	_	-15,688	_	-15,688	-
Closing balance, December 31, 2023	52,685	733,091	-479,068	-88,377	218,331	105,370,798 ²
Opening balance, January 1, 2024	52,685	733,091	-479,068	-88,377	218,331	105,370,798 ³
Appropriation of profits:						
Profit/loss for the previous year brought forward	-	-	-88,377	88,377	-	-
Net profit/loss for the year	-	-	-	-123,180	-123,180	-
Share savings program	850	-	759	-	1,609	1,700,000
New share issue	3,774	16,226	-	-	20,000	7,547,170
Transaction costs	-	-	-700	-	-700	-
Closing balance, December 31, 2024	57,309	749,317	-567,387	-123,180	116,060	114,617,968⁴

Observe Others and the Translation Assessment at a

T

Manual and

Statements of Cash Flow

		GROUP		PARENT COMPANY	
Total operations, SEK k N	IOTE	2024	2023	2024	2023
Operating activities					
Profit/loss after financial items		-123,317	-89,322	-123,180	-88,377
Adjustment for non-cash items	22	3,967	3,213	1,366	609
		-119,350	-86,109	-121,814	-87,768
Tax paid		-	-	-	-
Cash flow from operating activities before changes in working capital		-119,350	-86,109	-121,814	-87,768
Cash flow from changes in working capital					
Increase (–)/decrease (+) in current receivables		5,607	-4,113	5,607	-4,218
Increase (+)/decrease (-) in current liabilities		-10,448	30,557	-10,449	30,547
Cash flow from operating activities		-124,191	-59,665	-126,656	-61,439
Investing activities					
Acquisition of property, plant and equipment	13	-	-	-	-
Acquisition of right-of-use assets	14	-	-261	-	-
Cash flow from investing activities		-	-261	-	-
Financing activities					
Warrants issue		-	-	-	-
Amortization of leasing debt	23	-2,466	-1,977	-	-
New share issue		20,370	129,738	20,370	129,738
Transaction costs		-700	-15,688	-700	-15,688
Cash flow from financing activities		17,204	112,073	19,670	114,050
Cash flow for the year		-106,987	52,147	-106,986	52,611
Cash and cash equivalents at the beginning of the year		169,516	117,434	169,461	116,850
Exchange rate differences, cash and cash equivalents		_	-64	_	_
Cash and cash equivalents at the end of the year	18	62,529	169,516	62,475	169,461

– = not applicable

Group

Medivir prepares its Consolidated Accounts in accordance with IFRS, International Financial Reporting Standards, as endorsed by the EU. In addition to the stated IFRS, the Group also observes the Swedish Financial Reporting Board's recommendation, RFR 1 Supplementary Accounting Rules for Groups, and applicable pronouncements from the Swedish Financial Reporting Board. The Group utilizes the cost for Balance Sheet item valuation, unless otherwise indicated. IFRS are under constant development. A number of standards and interpretations were published during the preparation of the consolidated accounts as of December 31, 2024, only some of which have come into effect. An assessment of the impact that the introduction of these standards and statements has had, and may have, on Medivir's financial statements follows. Comments are restricted to those changes that have had, or could have, a significant effect on Medivir's accounting.

New and amended standards from January 1, 2024

IFRS 18 Presentation and Disclosures in Financial Statements is effective for annual periods beginning on or after 1 January 2027.

The standard will replace IAS 1 Presentation of Financial Statements and introduce new requirements that will contribute to achieving comparability in the reporting of results for similar companies and provide users with more relevant information and transparency. IFRS 18 will not affect the recognition or measurement of items in the financial statements, i.e. will not have any effect on net profit or loss. Management will begin evaluating the consequences of the application of the new standard in 2025.

No other new and amended standards with future application are expected to have any material effect on the Group's financial statements.

Outlook

Medivir's future investments will mainly be in clinical pharmaceutical projects within oncology. It is the assessment of the Board and management that existing cash and cash equivalents are sufficient to cover the company's needs to complete the ongoing combination arm in phase 2a. The existing cash and cash equivalents, together with the loan commitment from Linc, are estimated to meet the company's liquidity needs into Q4 2025 according to current plans and assumptions. The company is evaluating different financing options and the board and management make the assessment that the group has good conditions to carry out a financing within 12 months to ensure the group's continued operation and continue the development of the fostrox program.

Parent Company

Medivir AB continues, as in previous years, to apply those accounting principles relevant to legal entities that prepare Consolidated Accounts and which are listed on a stock exchange. Medivir AB complies with the Swedish Financial Reporting Board's recommendation, RFR 2 Accounting principles for legal entities. The Parent Company shall, in accordance with RFR 2, structure its reports in accordance with all applicable IFRS unless the recommendation permits an exemption from application. The Parent Company's principles are consequently consistent with those of the Group, unless otherwise indicated below. The Parent Company applies the exception set forth in RFR 2 in order not to report leasing in accordance with IFRS 16.

Consolidated accounts

The Consolidated Accounts have been prepared using acquisition accounting, whereby the subsidiary's equity at the time of acquisition is eliminated. The equity of the acquired subsidiary is measured on the acquisition date on the basis of the fair value of identifiable assets and liabilities assumed. Cost consists of the fair value of assets submitted as payment, issued equity instruments, and liabilities arising or assumed as of the transfer date. In cases where the cost of shares in the subsidiary exceeds the fair value of the assets and liabilities acquired, the difference is recognized as goodwill. Costs directly attributable to the acquisition are reported in the Group under other operating expenses in the Income Statement as they arise. In the Parent Company, transaction costs are included in the acquisition value of equity in subsidiaries.

Subsidiaries comprise all companies over which the Group exercises a controlling influence. The Group controls a company when it is exposed to or entitled to a variable return from its holding in the company and has the ability to affect the return through the exercise of its influence over the company. Subsidiaries are consolidated from the day when controlling influence is transferred to the Group. They are deconsolidated from the date when the controlling influence ceases.

For each acquisition, the Group determines whether potential non-controlling interests in the acquired company are recognized at fair value or at the holding's proportional share of the carrying amount of the acquired company's identifiable net assets. The preparation of Medivir's Consolidated Accounts includes the elimination of intra-group receivables and liabilities and of intra-group income and expenses between Group companies and the Consolidated Income Statement and the Consolidated Balance Sheet are consequently reported without intra-group transactions.

Translation of foreign currencies

Functional currency and reporting currency

Items included in the financial statements for the various entities within the Group are valued in the currency used in the economic environment in which the respective company is primarily active (functional currency). The Swedish krona (SEK), which is the Parent Company's functional currency and reporting currency, is the currency utilized in the Consolidated Accounts.

Transactions and Balance Sheet items

Transactions in foreign currencies are translated to the functional currency at exchange rates applicable on the transaction date or the date when the item is translated. Exchange rate profits and losses arising when paying for such transactions and when translating monetary assets and liabilities in foreign currencies at the closing day rate are reported in the Income Statement. Profits are reported under operating income and losses under operating expenses.

Group companies

The profit/loss and financial position of all Group companies whose functional currency differs from the reporting currency are translated to the Group's reporting currency (SEK) as follows:

- Assets and liabilities for each Balance Sheet item are translated at the closing day rate.
- Income and expenses for each Income Statement item are translated at the average exchange rate. If the average exchange rate is not a reasonable estimate of the total exchange rate effects for the year from each transaction date, income and expenses are translated at the closing day rate instead. All exchange rate differences arising are reported under other comprehensive income and accumulated as a separate portion of the equity.

The Income Statement

Medivir applies a classification by type of cost approach to the presentation of the Income Statement in accordance with the description in IAS 1, Presentation of Financial Statements.

Costs in the Income Statement are broken down into other external costs, personnel costs, depreciation, amortization and impairment, and other operating expenses:

Other external costs

Other external costs relate to services bought by Medivir. These mainly comprise clinical phase projects conducted through contracted research organizations.

Personnel costs

Personnel costs comprise costs for employed personnel.

Depreciation, amortization and impairment

Depreciation, amortization and impairment relate to scheduled depreciation for the year, but also non-recurrent depreciation, amortization and impairment, when relevant.

Financial instruments, reporting, disclosure and classification

For information on financial risks and investments, see Note 7, Financial Risks, on pages 47–49. Purchases and sales of financial instruments are reported on the transaction date – the date when Medivir undertakes to buy or sell the asset. Financial instruments are derecognized from the Balance Sheet when the right to receive cash flows from the instrument has expired or been transferred and the Group has transferred essentially all risks and benefits associated with title to the asset.

Financial instruments

Medivir divides its financial instruments into the following categories, in accordance with IFRS 9: amortized cost, and fair value through profit or loss. The classification for interest-bearing assets is based on the nature of the assets' cash flow and business model. Investments in equity instruments shall be valued at fair value under IFRS 9. Medivir has elected to report the change in value of such instruments via profit or loss.

Financial assets valued at fair value via profit or loss

Investments in fixed income funds are valued at fair value via profit or loss as the Group's business model entails managing the funds on the basis of increase in value and to realize profits or losses continuously through the divestment of parts of the investments. Equity instruments, which the Group has elected to report at fair value via profit or loss, are also included in this category. A profit or loss on a financial asset that is reported at fair value via profit or loss is reported net in the Income Statement for the period in which the profit or loss arises.

Financial assets valued at amortized cost

Interest-bearing assets (debt instruments) held in order to cash in contractual cash flows, and where these cash flows solely comprise capital sums and interest, are valued at amortized cost. The reported value of these assets is adjusted for any anticipated credit losses (see Impairment testing section below). Interest income from these financial assets is reported using the effective interest method and is reported as financial income. The Group's financial assets valued at amortized cost and cash and bank balances.

Financial liabilities valued at amortized cost

The Group's financial liabilities are classified as valued at amortized cost using the effective interest method. Financial liabilities valued at amortized cost comprise accounts payable and other liabilities. Liabilities are initially reported at fair value, net after transaction costs. Liabilities are subsequently reported at amortized cost and any difference between the amount received (net after transaction costs) and the repayment amount are reported in the Statement of Comprehensive Income over the loan period, using the effective interest method. Borrowing is classified as short-term in the Balance

Sheet if the company does not have an unconditional right to postpone settlement of the debt for at least twelve months after the end of the reporting period. Dividends paid are reported as a liability after the approval by the AGM of the dividend payment.

Accounts payable and other operating expenses have a short anticipated term and are valued without discounting at nominal amounts.

Impairment testing for financial assets

The Group assesses future anticipated credit losses in connection with assets reported at amortized cost, based on forward-looking information, in conjunction with the preparation of every financial report. The Group's financial assets for which anticipated credit losses are assessed comprise, in every significant respect, accounts receivable and other receivables. The Group applies the simplified approach for credit provision, i.e. the provision will correspond to the anticipated loss throughout the lifespan of the account receivable.

Intangible fixed assets

Trademarks and brands, product rights

Trademarks and brands, and product rights acquired separately are recognized at historical cost in the Group. Trademarks and brands, and product rights acquired through a business combination are recognized at fair value on the acquisition date. Trademarks and brands, and product rights have a defined useful life and are recognized at historical cost less accumulated impairment. Amortization is calculated on a straight-line basis over their estimated useful life of 10–15 years.

Research and Development costs – in-house development Pharmaceutical development expenses are capitalized in accordance with IAS 38 Intangible assets, when the following criteria are fulfilled:

- · It is technically possible to complete the pharmaceutical.
- The company's management intends to complete the pharmaceutical and the conditions for sale are in place.
- · The asset is expected to provide future economic benefits.
- Medivir adjudges that the resources required to complete the development of the asset are available.
- Developmental expenses can be reliably calculated.

Medivir's judgment of this principle with regard to ongoing development projects is presented in Note 12 on page 51.

Development costs for the product are reported, as of the date when the above criteria are fulfilled, as intangible fixed assets at historical cost. Expenses arising before this date will continue to be reported as costs.

Historical costs include direct costs for the completion of the pharmaceutical, including patents, registration application costs, and product tests including remuneration to employees. Amortization is calculated on a straight-line basis in order to spread the development costs over the estimated useful life. Amortization begins when the pharmaceutical is approved for sale. Useful life is based on the underlying patent term.

Medivir's other research and development costs are reported as they arise as costs for patent and technology rights, and other similar assets, developed in-house. Against the background of the content of Note 12 in page 51, other research work performed by Medivir is judged to be associated with such uncertainty that IAS 38's capitalization criteria cannot be considered satisfied, primarily because of the difficulties in judging whether it is technically possible to complete the pharmaceutical.

Development projects acquired

Amortization of intangible assets acquired, e.g. customer relationships or trademarks and brands, is calculated on a straight-line basis over the useful life. Amortization of other intangible assets acquired, such as development projects, is calculated on a straightline basis over the useful life – linked to the term of patents obtained. Birinapant and remetinostat are not yet completed and amortization has not yet begun.

Property, plant and equipment

Property, plant and equipment are reported at historical cost less depreciation. Cost includes expenses directly attributable to the acquisition of the asset. Scheduled depreciation has been calculated on the basis of original cost with depreciation rates based on estimates of the economic useful lives of the assets. The Group applies the following depreciation periods: buildings, 20 years; equipment, tools, fixtures and fittings, 5–10 years; and IT hardware, 3 years.

Impairment

Property, plant and equipment and intangible fixed assets are subject to impairment testing and impairment losses are recognized whenever internal or external indications of potential impairment are identified, in accordance with IAS 36. An impairment is effected in the amount by which the asset's carrying value exceeds the recoverable amount. The recoverable amount is whichever is the higher of the asset's fair value, less selling expenses, and its value in use. The term, value in use, refers to the sum of the present value of expected future cash flows and the estimated residual value at the end of the useful life. When calculating the value in use, future cash flows are discounted at an interest rate that takes into account the market's assessment of risk-free interest and risk. In the Group, the calculation is based on results achieved, forecasts and business plans. When conducting impairment testing, assets are grouped together at the lowest level at which there are separate, identifiable cash flows (cash-generating units). Intangible assets that are not in use are not amortized, but are subject to annual impairment testing. If the recoverable amount is less than the carrying amount, an impairment loss is recognized. The recoverable amount comprises whichever is the higher of the fair value and the value in use. The value in use is calculated on the basis of the estimated future cash flows. based on the competitive situation and estimated market shares. Investments in subsidiaries are valued in the Parent Company at historical cost and impairment testing is carried out at each year-end. The subsidiary's equity forms a key criterion for assessment in this context. Supplementary investments may be made in the form of new share issues or shareholders' contributions.

Shareholders' equity

Transaction costs directly attributable to the issuance of new shares or options are reported in equity as a deduction from issue proceeds under Accumulated profit/loss.

Net debt

Medivir has positive net debt, as reported in Note 23 on page 55. The company's cash and cash equivalents comprise bank balances. The short-term investments comprise the company's fund portfolio, which has a short maturity that can be converted to cash and cash equivalents without significant change in value. Calculation of net debt also includes interest-bearing receivables (leases). Liabilities include interest-bearing debt instruments (leases).

Revenue recognition principles

Out-licensing and collaboration agreements

Remuneration may, in the context of out-licensing and collaboration agreements, be payable in the form of upfront fees when the agreement is entered into, milestone payments, payments during the term of the agreement for a number of full-time equivalent research positions (FTEs), and/or royalties. Revenues from agreements with Medivir's partners in the research projects are recognized when Medivir's various discrete undertakings under the terms of the contract are fulfilled. When Medivir becomes a party to an agreement, it is analyzed in order to determine the number of discrete performance undertakings it contains. The remuneration received or which will be received under the terms of the agreement, the transaction price, are spread over each discrete undertaking on the basis of the respective undertaking's relative share of the estimated independent retail price of the undertakings. The allocated amount is subsequently recognized when the undertaking is fulfilled. See below for details of the way in which the various component elements are reported in Medivir's accounts.

Performance undertakings

The agreements often include remuneration for the use of Medivir's incorporeal rights that are licensed to the counterparty and remuneration for research work carried out by Medivir.

These undertakings are analyzed to determine whether they constitute discrete performance undertakings that shall be reported individually or whether they shall be regarded as a single undertaking. The license is deemed to comprise a separate undertaking in those cases where the license can be used without associated consultancy services from Medivir.

Reporting of discrete licenses

Licenses identified as separate performance undertakings are classified either as "right to access" or "right to use". A "right to access" license entails the right to access Medivir's rights as found during the licensing period, i.e. the IP right changes and Medivir conducts operations which have a material effect on the intangible asset to which the customer has a right. A "right to use" license entails the right to use Medivir's IP right as found at the time when the license is granted. Right to access licenses are reported over time, i.e. over the period of time during which the customer is entitled to use the license, while right to use licenses are reported at a given point in time, i.e. at the point in time when the customer gains control over the license. Discrete licenses are usually classified as "right to use" licenses because the research positions that could affect the value and benefit of the license are reported separately as a discrete performance undertaking.

In cases where Medivir receives an upfront payment when the agreement is entered into, it is allocated partly, as described above, to the licensing undertaking, and partly to the research positions. The part allocated to the license is recognized when the counterparty has obtained control over the license. Additional potential remunerations, i.e. variable payments that depend on certain milestones being achieved in the course of future performances in the context of pharmaceutical development, are not recognized until it is adjudged very probable that a significant reversal of accumulated revenues will not occur when uncertainty ceases to exist with regard to milestone achievement. This point in time is deemed to occur only when achievement of the milestone has been confirmed by the counterparty. A counterparty can also compensate Medivir for the use of an IP right by means of the payment of royalties on the future sales of a pharmaceutical based on the IP right. Revenues for salesbased royalties guaranteed in return for an IP license are only recognized when the subsequent sale is made.

Operating segments

IFRS 8 requires segment information to be presented from the management's perspective, which means that it is presented in the way used in internal reporting. The basis for identifying reportable segments is internal reporting as it is reported to and followed up on by the chief operating decision maker. The company has, in this context, identified the Group President/CEO as the chief operating decision maker, who assesses the operating segment's results on the basis of the operating profit/loss metric presented in the Income Statement. Medivir has only one segment, namely pharmaceuticals. This segment comprises the Group's project portfolio and the in-house developed pharmaceutical product Xerclear[®].

Leases

The Group leases various buildings, machinery and cars. Leases are normally signed for fixed periods of three to ten years, but there may be an extension option, which is described below. Lease terms are negotiated on an individual basis and contain a wide range of different terms and conditions. The leases do not impose any covenants, but leased assets may not be used as security for borrowing purposes.

Leases are recognized as a right-of-use asset and a corresponding liability at the date at which the leased asset is available for use by the group. Each lease payment is allocated between the liability and finance cost. The finance cost is charged to profit or loss over the lease period so as to produce a constant periodic rate of interest on the remaining balance of the liability for each period. The right-ofuse asset is depreciated over the shorter of the asset's useful life and the lease term on a straight-line basis.

Assets and liabilities arising from a lease are initially measured on a present value basis. Lease liabilities include the net present value of the following lease payments:

- fixed payments less any lease incentives receivable
- · variable lease payments that are based on an index or a rate
- amounts expected to be payable by the Group under residual value guarantees
- the exercise price of a purchase option if the Group is reasonably certain to exercise that option
- payments of penalties for terminating the lease, if the lease term reflects the Group's exercising that option to end the lease agreement.

The lease payments are discounted using the interest rate implicit in the lease, if that rate can be determined, or the group's incremental borrowing rate. Right-of-use assets are measured at cost comprising the following:

- · the amount of the initial measurement of lease liability
- any lease payments made at or before the commencement date less any lease incentives received
- · any initial direct costs,
- restoration costs

Payments associated with short-term leases and leases of lowvalue assets are recognized on a straight-line basis as an expense in profit or loss. Short-term leases are leases with a lease term of 12 months or less. Low-value assets comprise IT-equipment and small items of office furniture.

Extension and termination options are included in a number of property and equipment leases across the Group. These terms are used to maximise operational flexibility in terms of managing con-

tracts. The majority of extension and termination options held are exercisable only by the Group and not by the respective lessor.

- interest expense is included in finance cost.
- expense relating to short-term leases is included in other external costs.
- expense relating to leases of low value assets that are not short-term leases are included in other external costs.
- expense relating to variable lease payments not included in lease liabilities are included in other external costs.

Pension liabilities and pension costs

Medivir's ITP (supplementary pensions for salaried employees) scheme is insured with Alecta and should be regarded as a defined benefit pension scheme in accordance with the UFR 10 statement from the Swedish Financial Reporting Board. In accordance with UFR 10, the company shall report its proportional share of the defined benefit undertakings and the plan assets and costs associated with the scheme. Alecta is unable to provide sufficient information and the scheme is consequently reported, until further notice, as if it were a defined contribution plan. Alecta's surplus can be distributed among the policyholders and/or the beneficiaries.

The Group is of the opinion that the current premiums should cover existing undertakings. Other pension schemes within the Group are defined contribution schemes. The premiums paid are reported as personnel costs when they fall due for payment. The anticipated pension costs for 2025 are estimated at SEK 3,800 thousand.

Severance pay

Severance pay is booked as an expense when the obligation to pay the remuneration arises.

Short-term compensation to employees

Liabilities for salaries, bonuses and other compensation, including non-monetary benefits and paid absences, which are expected to be settled within 12 months after the end of the financial year, are reported as current liabilities at the undiscounted amount that is expected to be paid when the debts are settled. The cost is reported in the statement of comprehensive income as the services are performed by the employees. The debt is reported as liabilities to employees in the consolidated balance sheet.

Rights agreements

The Medivir Group has entered into various forms of agreement, both with parties external to the Group and with related parties, with regard to various rights linked to pharmaceutical development and finished pharmaceutical products (see above under the Intangible fixed assets section for the various kinds of rights acquired). Medivir may, depending on the nature and content of the agreement, have an existing or potential future undertaking to transfer resources to a party as remuneration for the rights and the use thereof. Medivir may consequently have rights in the Balance Sheet that may generate future revenues in the form of pharmaceutical sales or partnership agreements (see above under Revenues) but which may also result in another party receiving payments based on this return. This may result in Medivir reporting liabilities and provisions in the Balance Sheet with related costs in the Income Statement and/or disclosing contingent liabilities in the Notes. Different types of remuneration circumstances are presented below.

Royalty costs and provisions from in-licensed rights

Some of the pharmaceuticals that generate revenues for Medivir are based on inventions and rights that originally belonged to external parties and to which Medivir has obtained contractual right of disposal. Medivir's right of disposal over these incorporeal rights entail payments in the form of royalties. The payments in these agreements are based on the revenues that Medivir receives from any milestone payments or sales of finished pharmaceutical products. Royalty provisions are recognized when it is probable that payments will be made to the counterparty from whom the right was acquired and when the amount can be reliably estimated. These two preconditions for recognition as provisions are often not fulfilled until Medivir receives feedback and confirmation from the other parties that sales of the pharmaceutical product have occurred or on the successful completion of a pharmaceutical trial as part of a partnership agreement that generates a milestone payment to Medivir. The payments made to the rights holders may be made either to parties external to the Group or to related parties. Payments made to related parties are also reported as a supplementary disclosure, see Note 4 on pages 45-46.

Contingent liabilities

Payments may have to be disbursed in future for a number of in-licensed rights on the basis of future events, such as a successful clinical phase pharmaceutical trial or future product sales. When the criteria for provision recognition (probable and reliable estimation of amounts) have not been met, but the possibility exists that future payments may have to be disbursed by Medivir for the usufruct, this fact is recognized as a Contingent liability in the Notes, together with estimations of the possible outcome.

Contingent assets

Other parties have acquired the usufruct for a number of the rights at Medivir's disposal (often as a result of Medivir having entered into so-called Out-licensing and collaboration agreements – see above under Revenues), and which may generate revenues for the Group in the future. These revenues are, however, contingent upon uncertain future events that are, to some extent, beyond the company's control. Such contingent assets are not reported as disclosures in the Notes until they become probable. When the uncertainty with regard to the outcome has ceased and Medivir is entitled to receive remuneration from a counterparty, the principles described above in the section entitled "Revenues" are applied.

Income tax

The tax expense for the period consists of current tax and deferred tax. Tax is recognized in the Income Statement apart from when tax relates to items recognized in other comprehensive income or directly in equity. In such cases, tax is also recognized in other comprehensive income and equity, respectively. Current tax is tax to be paid or received for the current year and restatements of current tax relating to previous years. Deferred tax is recognized in accordance with the balance sheet method on all temporary differences that arise between the taxable values of assets and liabilities and their carrying amounts in the consolidated accounts. Deferred tax receivables are recognized to the extent it is likely that future taxable profits will be available. Note 10 on page 50 lists, amongst other things, the estimated deductible deficits accumulated in the Group. The Group's taxable deficits have no expiry date. The treatment of deferred tax on temporary differences is reported and explained in Note 10. The various components of consolidated total tax are also explained in this Note.

Statements of Cash Flows

The Statement of Cash Flows has been reported by applying the indirect method. Reported cash flow only includes transactions involving payments made or received. Cash and bank balances, and short-term investments such as commercial papers and fixed income and bond funds with a maximum term of three months, are reported as cash and cash equivalents in the Statement of Cash Flows.

Significant estimates and judgments

The company management and the Board of Directors must, in order to be able to prepare the accounts in accordance with generally accepted accounting practices and in compliance with IFRS, make estimates and assumptions regarding the future. These estimates and assumptions affect both recognized revenue and cost items and asset and liability items, as well as other disclosures. Estimates and judgments are evaluated continuously and are based on historical experience and other factors, including expectations of future events regarded as reasonable under the prevailing circumstances. Segments that include such estimates and assumptions that may have a material impact on the Group's operating results and financial position are presented below.

Revenues

Medivir does not apply successive revenue recognition for impending potential milestone payments within the research projects due to the constant uncertainty regarding the extent of the progress made by the project and the likelihood that the next goal/milestone will be achieved. The income side consequently only shows confirmed and non-refundable income that can be considered to have accrued. Allocation to particular periods could show how Medivir successively receives revenues from the counterparty's utilization of incorporeal rights, but if successive revenue recognition were to be applied, there is a risk that income would be reported that is uncertain in terms of whether Medivir would ever receive any payment. An announcement by the counterparty that the project was to be discontinued, for example, could, under such circumstances, mean that Medivir had reported its profit or loss inaccurately.

Research and development costs

Research costs, including registration costs, are reported on an ongoing basis as costs as long as it remains uncertain what the future economic benefits arising from these costs will be. Pharmaceutical development is generally a complex and risky activity and the majority of research projects will never result in a pharmaceutical on the market. Product development costs shall be capitalized when it is likely that the project will succeed. Every research project is unique and must be judged individually on the basis of its own preconditions. The earliest date for capitalization to occur is adjudged to be upon completion of the phase III trials, but a number of uncertainty factors may still remain, even after completion of phase III trials, such that the criteria for capitalization cannot be considered to be satisfied. Where this is the case, capitalization does not occur until the pharmaceutical is approved by the relevant regulatory authority. Premature capitalization entails a risk of a project failing and of it being impossible to justify offset costs which must, instead, be carried directly as an expense. This would, in turn, mean that the previous year's results, and those for the year in question, would be misleading due to overly optimistic probability assessments.

Intangible fixed assets

The Group conducts impairment testing every year with regard to intangible assets with an unidentified useful life, and as yet uncompleted development projects. Other intangible assets are subject to impairment testing when events or changes indicate that the carrying amounts are not recoverable. When calculating the value in use, future cash flows are discounted at an interest rate that takes into account the market's assessment of risk-free interest and risk (WACC). In the Group, the calculation is based on results achieved, forecasts and business plans. The underlying assumptions about forecasted revenues, costs and margins are based on both internal and external sources of information. When conducting impairment testing, assets are grouped together at the lowest level at which there are separate, identifiable cash flows (cash-generating units). The estimations and assumptions made by the management in conjunction with impairment testing can have a significant impact on the Group's reported profit or loss. Impairment is effected if the estimated value in use is less than the carrying amount and is charged to the profit or loss for the year. See also Note 12, on page 51, for significant assumptions and a description of the effect of reasonable possible changes in the assumptions that form the basis for the calculations

Tax

Deferred tax is calculated on the basis of the management's and Board of Directors' judgment of possible future utilization of the accumulated deficits within the Group. A revised judgment of the way in which the deductible loss carry forward can be recovered through future taxable surpluses may affect reported tax in the results of the operations and the balance in forthcoming periods. See also Note 10, on page 50.

Other information

The financial reports are presented in thousands of kronor (SEK k) unless otherwise indicated. Rounding off may mean that certain tables in the Notes do not add up.

Notes



Medivir has only one segment, namely pharmaceuticals. This segment comprises the Group's project portfolio and the in-house developed pharmaceutical product Xerclear[®].

The company monitors the operations through the operating profit/loss, which is presented in the Income Statement.

	GRC	GROUP		OMPANY
SEK thousand	2024	2023	2024 20	
Breakdown of net sales				
Out-licensing and collaboration agreements	-	3,582	-	3,582
Royalty	3,484	4,052	3,484	4,052
Total	3,484	7,633	3,484	7,633
Geographic breakdown of net sales				
Sweden	54	192	54	192
Nordic region, other	116	186	116	186

Nordic region, other	116	186	116	186
Europe, other	2,907	3,307	2,907	3,307
USA	-	3,582	-	3,582
World, other	406	367	406	367
Total	3,484	7,633	3,484	7,633
External customers who account for more than 10% of net sales (SEK k)				
Customer #1	3.484	4.052	3,484	4.052

3.582

3.582



Parent Company

Intra-Group sales totaled SEK 0 thousand (0 k). Intra-Group purchases amounted to SEK 0 thousand (0 k).



Remuneration paid to the statutory audit firm and its network by the Medivir Group in 2024 totaled SEK 522 thousand (1,088 k), of which SEK 552 thousand (621 k) was paid to the statutory audit firm, Grant Thornton Sweden AB, which sum can be broken down into the following categories:

	GROUP AND PARENT COMPANY				
	20	24	20	23	
SEK thousand	Total	Of which to GT	Total	Of which to GT	
Audit engagement	416	416	509	96	
Auditing activities other than audit engagement	40	40	505	450	
Other services	96	96	75	75	
Total	552	552	1,088	621	

Average number of employees, salaries, other remuneration, and social security contributions

	GROUP					
	202	4	2023			
Average number of employees	Women	Men	Women	Men		
Sweden	6	4	6	4		
Total	6	4	6	4		

GROUP Salaries, remuneration, social security contributions and pension costs, SEK thousand 1 2024 2023 Salaries and remuneration Jens Lindberg (CEO from 24 Jan 2022) 3,290 3,597 Uli Hacksell (Chairman of the Board from 5 May 2021) 690 690 Yilmaz Mahshid (Member of the Board from 5 May 2021) 260 260 260 Lennart Hansson (Member of the Board from 3 May 2018) 260 Bengt Westermark (Member of the Board from 3 May 2017) 260 260 Anette Lindqvist (Member of the Board from 5 May 2022 until 20 October 2023) _ 217 Angelica Loskog (Member of the Board from 7 maj 2024) 173 _ Anna Törner (Member of the Board from 7 maj 2024) 173 _ Total, Board of Directors and CEO 5,107 5,284

7,921	7,838
4,233	4,204
17,261	17,326
3,762	3,895
3,681	3,307
24,704	24,527
2,459	2,845
27,163	27,373
	4,233 17,261 3,762 3,681 24,704 2,459

 The number of employees for the Parent Company, and their salaries, remuneration, social security contributions, and pension costs correspond to those of the Group and this Note consequently only shows the figures for the Group.

Board of Directors

SEK 1,817 thousand (1,687 k) was paid in Directors' fees to the Board of Directors of Medivir during the financial year, SEK 690 thousand (690 k) of which was paid to the Chairman of the Board. Members of the Board are also reimbursed for travel expenses in conjunction with Board Meetings, etc. There is no pension plan for the Board of Directors.

Guidelines for remuneration to senior executives

Medivir shall offer a competitive total compensation package that promotes recruitment and retention of qualified senior executives. Remuneration payable to senior executives may comprise a fixed salary, performance-related pay, incentive plans approved by the AGM, pensions and other benefits. The fixed salary shall take into account the extent of the individual's responsibilities and their experience. Performance-related pay in cash shall total a maximum of 50 percent of the annual fixed salary. Performance-related pay shall be linked to predetermined and quantifiable criteria formulated in order to promote the company's long-term value creation. The guidelines in their entirety are presented on Medivir's web site.

Customer #2

Pensions

Pensions shall be premium-based for the CEO and other senior executives, and the premium may comprise up to 25 percent of the fixed salary or according to the collaboration agreement. The Board of Directors shall be entitled, the above provisions notwithstanding, to offer other alternative solutions which, from a costs point of view, are equivalent to the above.

Severance pay, etc.

A maximum mutual notice period of six months shall apply with the exception of the CEO where twelwe months apply. No severance pay or similar remuneration shall, as a basic principle, be payable but may – up to a one-off amount corresponding to a maximum of 100 percent of the annual remuneration – be agreed with reference to any change of control. An additional entitlement to severance pay corresponding to a maximum of 100 percent of the annual remuneration may also apply for the CEO in the event of the company terminating the employment of the CEO or of the CEO resigning due to a significant breach of contract on the part of the company.

Remuneration for the Chief Executive Officer

Salaries and other remuneration paid to the CEO during the year totaled SEK 2,622 thousand (2,569 k). Bonuses totaled SEK 585 thousand (945 k), other benefits totaled SEK 83 thousand (83 k) and pension provisions totaled SEK 648 thousand (630 k).

For the CEO, a notice period of six months applies and from the company a notice period of twelve months. The CEO is entitled to severance pay corresponding to twelve times the value of the fixed monthly salary at the time when notice of termination was given if the notice is given by the company or if the CEO gives notice due to significant breach of contract on the part of the company. Any bonuses are maximized to a value of 50 percent of the annual fixed salary.

Other senior executives

The term, other senior executives, refers, in addition to the CEO, to the people who, together with the CEO, have comprised Group management during the year. During 2024, Group management, excluding the CEO, comprises four people (two women and two men). Salaries totaling SEK 6,948 thousand (6,391 k) have been paid to other senior executives, together with SEK 893 thousand (1,402 k) in performance-related pay, SEK 0 thousand (0 k) in severance pay, and SEK 80 thousand (45 k) in benefits, comprising a total of SEK 7,921 thousand (7,838 k) in remuneration paid. Pension provisions have been made in the sum of SEK 2,103 thousand (1,843 k).

Fixed salaries and performance-related pay

The CEO and Group management, as well as other employees receive performance-related pay in addition to their fixed salaries. The performance-related pay follows a system adopted by the Board of Directors, based on companywide goals.

The level of the performance-related pay per individual is maximized to between 10 and 50 percent of the basic salary received and is disbursed every year in cash for the previous year.

Long-term incentive plans

The purpose of long-term incentive plans is to generate the conditions for retaining and recruiting competent personnel and to offer employees an attractive opportunity to acquire a stake in the Group, so as to encourage continued company loyalty by combining the interests of the shareholders and the employees. Medivir's share-related incentive plan is reported in accordance with "IFRS 2 – Share-based Payment".

Stock option program 2021 (LTI-2021)

In May 2021, the Board of Directors and the Annual General Meeting approved a new long-term incentive plan. In the second quarter of 2021, Medivir's employees purchased 230,000 warrants with a market value of SEK 1.00 each and a strike price of SEK 13.79 per share. In the fourth quarter 2021, Medivir employees bought an additional 305,000 warrants of which incoming CEO bought 240,000. These warrants were issued at a market price of SEK 1.71 with an exercise price of SEK 13.79 per share. The warrants can be exercised to subscribe for new ordinary shares during the period from December 1, 2024 through December 15, 2024. The 2021 valuation calculation was based on the following figures: term, 3.60 years; strike price, SEK 13.79; VWAP, SEK 7.88; risk-free interest rate, 0.4 percent; volatility, 41 percent.

After recalculation caused of the rights issue in the forth quarter of 2023, each such warrant entitles the holder to subscribe for 1.06 new ordinary shares in the company at a subscription price of SEK 12.98.

The subscription period ended on December 15 2024, and no shares were subscribed under the framework of LTI 2021.

Stock option program 2022 (LTI-2022)

In May 2022, the Board of Directors proposed and the Annual General Meeting approved a new long-term incentive program with similar terms to the program in 2021. In the fourth quarter 2022, Medivir employees bought 525,000 warrants of which CEO bought 250,000. These warrants were issued at a market value of SEK 0.77 each with an exercise price of SEK 14.13 per share. The warrants may be exercised to subscribe for new ordinary shares during the period from 1 December 2025 up to and including 15 December 2025. The valuation calculation for 2022 was based on the following figures: term, 3.12 years; strike price, SEK 14.13; VWAP, SEK 8.07; risk-free interest rate, 2.14 percent; volatility, 36 percent. After recalculation caused of the rights issue in the forth quarter of 2023, each such warrant entitles the holder to subscribe for 1.06 new ordinary shares in the company at a subscription price of SEK 13.30.

On December 31, there were 525,000 outstanding warrants within the framework of LTI 2022. On December 31, there were a total of 525,000 (1,060,000) outstanding warrants within the framework of LTI 2021 and LTI 2022.

	GROUP	
Stock options programs	2024	2023
Warrants subscribed in LTI 2021	-	535,000
Warrants subscribed in LTI 2021	525,000	525,000
Total	525,000	1,060,000

Share savings program (LTIP-2023)

In May 2023, the Board of Directors proposed and the AGM approved a new long-term incentive program in the form of a share matching program. For each investment share, participants have the opportunity, provided that certain conditions are met, to receive one (1) ordinary share free of charge within the framework of LTIP 2023 ("matching shares") and in addition, provided that certain performance conditions are met, a maximum of five (5) additional ordinary shares ("performance shares") free of charge according to the terms of the program.

The right to acquire the matching shares shall apply, provided that the relevant individual has not resigned, been terminated, or otherwise notified or been notified of the termination of their employment, and that the relevant individual retains their investment shares. Decisions regarding transfer are made by the board, with the matching shares to be transferred free of charge. In total, up to 634,500 new ordinary shares may be subscribed to under the LTIP 2023.

Share savings program (LTIP-2024)

In May 2024, the board and the annual general meeting approved a new longterm incentive program in the form of a share matching program. For each investment share, participants have the opportunity, provided that certain conditions are met, to receive one (1) ordinary share free of charge within the framework of LTIP 2024 ("matching shares") and in addition, provided that certain performance conditions are met, a maximum of five (5) additional ordinary shares ("performance shares") free of charge according to the terms of the program. As of December 31, 2024, Medivir's employees have purchased 126,000 investment shares at a price of SEK 2.94. The earned period is up to and including publication of the interim report for January-March 2027.

The right to acquire the matching shares shall apply, provided that the relevant individual has not resigned, been terminated, or otherwise notified or been notified of the termination of their employment, and that the relevant individual retains their investment shares. Decisions regarding transfer are made by the board, with the matching shares to be transferred free of charge. In total, up to 756,500 new ordinary shares may be subscribed to under the LTIP 2024.

	GROUP		
LTI share savings program	2024	2023	
Share savings program 2023	105,750	105,750	
Share savings program 2024	126,000	-	
Total	231,750	105,750	

05 Leasing agreements including property rent

	GROUP		PARENT C	OMPANY
SEK thousand	2024	2023	2024	2023
Costs for the year ¹	-	-	3,345	3,113
Nominal value of future minimum lease payments for irrevocable leasing agreements including property rent:				
Within one year	-	-	3,344	3,288
Between two and five years	-	-	9,656	12,739
Over five years	-	-	-	-
Total	-	-	13,000	16,028

1) Costs for the year refer primarily to the rental of premises by Medivir AB.

O6 Profit/loss from participations in Group companies

	GRC	OUP	PARENT COMPAN		
SEK thousand	2024	2023	2024	2023	
Dividends from subsidiaries	-	-	-	528	
Total	-	-	-	528	

07 Financial risks

The Group is, by virtue of its operations, exposed to different types of risks. The operations are affected by a number of factors that can impact the company's profit or loss and its financial position. The strategy entails the ongoing identification and management of risks, as far as possible. The risks can be divided into operational risks and financial risks and the section below describes the financial risk factors that are adjudged to be of the greatest significance in terms of Medivir's development, together with the way in which Medivir manages them in order to minimize the risk level. The main financial risks that arise as a result of the management of financial instruments comprise market risks (interest risk, currency risk and share price risk), credit risk, and liquidity and cash flow risk. Operational risks are described in a separate section of the Directors' Report.

Financial policy

Medivir has established a Group policy for its financial operations. The policy defines the financial risks and describes the way in which the company shall manage these risks. The policy states that the company should strive to maintain a liquidity that corresponds to at least twelve months' known future net cash disbursements.

Medivir has an agreement with SHB regarding the management of the company's funds. In the current capital market, investments of liquid assets shall be made in such a way that the capital invested, first and foremost, is protected, and, if possible, provides a reliable and secure return. Investments are made in interest-bearing instruments, fixed income funds, and cash or cash equivalent instruments. Underlying instruments shall have a low risk level and a risk spread shall be sought when investing cash and cash equivalents. Investments may only be made in specified securities, which are low risk securities (such as Swedish bonds and papers issued by the Swedish State and A1-rated commercial papers).

Capital risk

An effective risk assessment reconciles Medivir's business opportunities and results with the requirements of shareholders and other stakeholders

The connection between categories and Medivir's Balance Sheet items

for sustainable profitability, stable long-term value growth, and control. The process of research and pharmaceutical development, all the way up to approved registration, is both highly risky and capital intensive.

The Group's objective with regard to its capital structure is to secure the Group's ability to continue its operations such that it can continue to generate a return for its shareholders and benefits for other stakeholders, and to maintain an optimal capital structure in order to keep capital costs down.

To maintain, progress and expand its research portfolio, and thereby generate future value through both milestone payments and royalties, Medivir must have a strong capital base.

The consolidated equity totals SEK 115,517 thousand (217,925 k). The cash and cash equivalent position and short-term investments total SEK 62,529 thousand (169,516 k), and the equity/assets ratio is 66.9 percent (75.7%).

The Group, 31 Dec. 2024, SEK thousand	Financial assets recognized at fair value in the Income Statement	Financial assets valued at amortized cost	Financial liabilities valued at amortized cost	Total
Other short-term investments	51,697	-	-	51,697
Cash and bank balances	-	10,832	-	10,832
Accounts payable	-	-	-12,067	-12,067
Financial leasing liabilities	-	-	-11,069	-11,069
Total	51,697	10,832	-23,136	39,392

The Group, 31 Dec. 2023, SEK thousand	Financial assets recognized at fair value in the Income Statement	Financial assets valued at amortized cost	Financial liabilities valued at amortized cost	Total
Other short-term investments	143,963	-	-	143,963
Cash and bank balances	-	25,553	-	25,553
Accounts payable	-	-	-16,360	-16,360
Financial leasing liabilities	-	-	-13,535	-13,535
Total	143,963	25,553	-29,895	139,621
Parent Company, 31 Dec. 2024, SEK thousand	Financial assets recognized at fair value in the Income Statement	Financial assets valued at amortized cost	Financial liabilities valued at amortized cost	Total
Other short-term investments	51,697	-	-	51,697
Cash and bank balances	-	10,778	-	10,778
Accounts payable	-	-	-12,067	-12,067
Total	51,697	10,778	-12,067	50,408

Parent Company, 31 Dec. 2023, SEK thousand	Financial assets recognized at fair value in the Income Statement	Financial assets valued at amortized cost	Financial liabilities valued at amortized cost	Total
Other short-term investments	143,963	-	-	143,963
Cash and bank balances	-	25,498	-	25,498
Accounts payable	-	-	-16,360	-16,360
Total	143,963	25,498	-16,360	153,100

07 cont.

Financial assets and liabilities recognized at fair value

The table below shows financial instruments valued at fair value, based on the way in which they have been classified in the value hierarchy. The different levels are defined as follows:

Level 1 fair value is determined on the basis of listed prices on an active market for identical financial assets and liabilities.

Level 2 fair value is determined on the basis of observable information other than listed prices included in level 1.

Level 3 fair value is determined on the basis of valuation models where material input data is based on non-observable data. The Group has level 1 shortterm investments. The short-term investments in the form of fixed income funds are managed as a single group of financial assets and are recognized at fair value in the Income Statement.

	Carrying amount	Recognition at fair value at the end of the period, based on:		
The Group, 31 Dec. 2024, SEK thousand		Level 1 Level 2	Level 3	
Financial assets recognized at fair value in the Income Statement:				
Short-term investments	51,697	51,697 -	· –	
Total assets	51,697	51,697 -	· –	

	Carrying amount	Recognition at fair value at the end of the period, based on:		
The Group, 31 Dec. 2023, SEK thousand		Level 1	Level 2	Level 3
Financial assets recognized at fair value in the Income Statement:				
Short-term investments	143,963	143,963	-	-
Total assets	143,963	143,963	-	-

Other financial assets and liabilities

The fair value of financial instruments such as accounts receivable, loan receivables, accounts payable and other non-interest-bearing financial assets and liabilities which are recognized at amortized cost less any amortization is deemed to correspond to the reported value due to the short anticipated term.

Market risks Interest risk

Interest risk is the risk of a negative impact on cash flow or financial assets and liabilities resulting from changes in market rates of interest. Interest risk arises in two ways; the Group's investments in interest-bearing assets whose value changes when interest rates change and the cost of the Group's borrowings when interest rates change.

Medivir's cash and cash equivalents are invested in instruments such as bank and corporate commercial papers, fixed income and bond funds, fixed bank investments and special deposits. Changes in market rates of interest consequently affect Medivir's profit/loss by reducing or increasing returns on financial assets.

The Group's cash and cash equivalents, including short-term investments with a maximum term of 8,2 months, totaled 62,529 thousand (169,516 k) on 31 December 2024. SEK 51,697 thousand (143,963 k) of this sum was invested in fixed income funds.

An average return on cash and cash equivalents of 4.13 percent (4.41%) was achieved in 2024. The return has fluctuated during the year between 0 percent and 0.5 percent (0% and 0.6%). Assuming an average of existing short-term investments during the year, if the average return had been 1 percentage point higher or lower, the annualized positive or negative effect on the profit/loss would have been approximately SEK 714 thousand (567 k) on a full-year basis.

Currency risk

Currency risk is the risk that the fair value or future cash flows associated with financial instruments vary due to changes in foreign exchange rates.

- The profit/loss is affected when costs and revenues in foreign currencies are translated into Swedish kronor (transaction risk).
- The Balance Sheet is affected when assets and liabilities in foreign currencies are translated into Swedish kronor (translation risk).

In accordance with Medivir's financial policy, the Group has made use of currency hedging in 2024 for a substantial part of the total EUR payments. For remaining currencies currency hedging have not been used which means that cost and revenue have been affected by fluctuations in foreign currency exchange rates. The company's operating profit/loss was affected during the financial year by a net of SEK 90 thousand (571 k) in exchange rate profits/losses and the exchange rate items component of net financial items totals SEK 0 thousand (0 k).

All trading in foreign currency was conducted at the best rate of exchange attainable at the point of exchange. Many of Medivir's contracts involve payments in EUR, CHF, USD and GBP, and accounts payable and accounts receivable consequently have currency exposure.

The Group's transactions in foreign currency consist of revenues from partners, pharmaceutical sales, purchases of services and goods and other operating costs. The Group's transactions in its most common currencies and the theoretical effect on profit or loss arising if the average rates of exchange for each currency change by 5 percent are shown below.

2024	Net sales	Costs	Operating profit/loss	Change +/- 5%
EUR	3,484	-46,402	-42,918	+/-2,146
USD	-	-2,925	-2,925	+/-146
GBP	-	-12,080	-12,080	+/-604
CHF	-	-14,436	-14,436	+/-722
DKK	-	-741	-741	+/-37
SEK	-	-24,689	-24,689	+/-0
Total	3,484	-101,273	-97,789	+/-3,655

2023	Net sales	Costs	Operating profit/loss	Change +/- 5%
EUR	4,052	-32,000	-27,948	+/- 1,397
USD	3,582	-2,737	845	+/- 42
GBP	-	-5,950	-5,950	+/- 298
CHF	_	-2,817	-2,817	+/- 141
DKK	_	-498	-498	+/-25
SEK	_	-24,862	-24,862	+/- 0
Total	7,633	-68,865	-61,232	+/- 1,818

The table shows the currency exposed operating income and operating expenses as net amounts per currency in SEK thousand for continuing operations.

A sensitivity analysis shows that a strengthening of the Swedish krona by 5 percent against the above currencies' exchange rates would have entailed an improvement in the Group's net profit/loss of SEK 3,655 thousand (1,818 k). A corresponding weakening of the Swedish krona would have yielded a deterioration in the net profit/loss of SEK 3,655 thousand (1,818 k).

Share price risk of unlisted shares

In 2007, Medivir received shares in conjunction with the new share issue conducted by Epiphany Biosciences, Medivir's licensing partner for the MIV-606 (EPB-348) shingles project and shares in conjunction with the new share issue conducted by Presidio Pharmaceuticals, Inc., Medivir's licensing partner for the MIV-410 (PTI-801) compound. The value of the shares held, which totaled SEK 18,793 thousand, is now impaired to SEK 0. Medivir has classified the shares as financial assets held for sale in accordance with IFRS 9.

07 cont.

Credit risk (counterparty risk)

Credit risk is the risk that a counterparty is unable to fulfil its contracted obligations to Medivir, thus causing a financial loss for the company.

Medivir invests its cash and cash equivalents with Swedish asset managers. Investments are short-term with a good risk diversification and a credit rating within the segment "investment grade", i.e. at the lowest a BBB rating according to Standard & Poor or equivalent. During the year, these investments did not experience any value changes resulting from changes to asset managers' credit risk. The credit risks in relation to the above investments are deemed to be minor.

Medivir may also be exposed to credit risk in accounts receivable. Medivir's partnership agreements are with established pharmaceutical companies and historically, Medivir has never needed to impair accounts receivable. The accounts receivable are reported at amortized cost, taking into account expected credit loss provisions. Accounts receivable in foreign currencies are converted at the closing day rate. Accounts receivable are exposed to credit risk and, in principle, to exchange rate risk. On 31 December 2024, however, accounts receivable were SEK 0 thousand and hence no exchange rate risk exists. When assessing the impairment requirement for accounts receivable, the company primarily takes into account such factors as the time passed since the due date, evaluations of the customer's solvency, indications of insolvency, and individual agreements with the customer in question. In 2024, a bad debt loss of SEK 0 thousand (0 k) was reported.

Other receivables amounts to SEK 889 thousand (1,329 k) of which SEK 0 thousand (0 k) is overdue per 31 December 2024.

Liquidity and cash flow risk

Liquidity risk is the risk of Medivir experiencing future difficulties in fulfilling their obligations associated with financial liabilities. A financial liability is each liability in the form of a contracted obligation to pay cash or other financial assets to another company, or to exchange a financial asset or financial liability with another company subject to terms that may be disadvantageous for the company.

Medivir's management and Board of Directors have continuous access to information on the company's equity and cash and cash equivalents. Liquidity and cash flow forecasts are prepared continuously on the basis of anticipated cash flows in order to monitor liquidity capacity.

Medivir had a negative debt/equity ratio at the period end, i.e. the available cash and bank balances and short-term investments, as well as interestbearing receivables, exceed the Group's interest-bearing liabilities (leases).

The existing cash and cash equivalents, together with the loan commitment from Linc, are estimated to meet the company's liquidity needs into Q4 2025 according to current plans and assumptions. The company is evaluating different financing options and the board and management make the assessment that the group has good conditions to carry out a financing within 12 months to ensure the group's continued operation and continue the development of the fostrox program.

The following table shows the contractual undiscounted cash flows from the Group's financial liabilities, broken down by the time which, on the closing day, remains until the contractual due date.

	GROUP			PAR		
31 Dec. 2024	Less than 1 year	2-3 years	More than 3 years	Less than 1 year	2-3 years	More than 3 years
Accounts payable	12,067	-	-	12,067	-	-
Leasing agreements	3,344	6,452	3,204	3,344	6,452	3,204

		GROUP			PARENT COMPANY		
31 Dec. 2023	Less than 1 year	2-3 years	More than 3 years	Less than 1 year	2-3 years	More than 3 years	
Accounts payable	16 360	-	-	16 360	-	-	
Leasing agreements	3 288	6 435	6 304	3 288	6 435	6 304	

The amounts maturing within 12 months are consistent with the reported

amounts, because the discount effect is insignificant.

08 Interest income and similar profit/loss items

	GROUP		PARENT C	OMPANY
SEK thousand	2024	2023	2024	2023
Interest income, other	73	27	73	27
Change in fair value of fixed income fund, unrealized	4,733	2,977	4,733	2,977
Total	4,807	3,005	4,807	3,005

Interest expenses and similar profit/loss items

	GROUP		PARENT C	OMPANY
SEK thousand	2024	2023	2024	2023
Interest expenses, other	-2	-2	-2	-2
Interest expenses, lease	-780	-911	-	-
Total	-783	-913	-2	-2



	GROUP		PARENT CO	OMPANY
SEK thousand	2024	2023	2024	2023
Tax on profit/loss for the year				
Current tax	-	-	-	-
Tax on profit/loss for the year	-	-	-	_
Applicable tax rate for the Parent Company	20.6%	20.6%	20.6%	20.6%
Difference between the				

Reported tax	0	0	0	0
Tax effect of loss carry- forwards not previously capitalized	-25,344	-18,460	-25,316	-18,266
Tax effect of non-taxable income	5	113	5	113
Tax effect of non-deductible costs	-64	-53	-64	-53
Tax at the applicable rate for the Parent Company	25,403	18,400	25,375	18,206
Profit/loss before tax	-123,317	-89,322	-123,180	-88,377
Group's tax reported in the Income Statement and tax based on applicable tax rate				

At the year-end, the total accumulated taxable loss of the Group was SEK 1,516 million (1,393 m) of which SEK 0 million (0 m) has been capitalized. The remaining loss comprises primarily losses within the Parent Company. There is no time restriction on the utilization of capitalized loss.



GROUP

	2024	2023
Total verksamhet		
Basic earnings per share, SEK ¹	-1.08	-1.48
Diluted earnings per share, SEK ²	-1.08	-1.48
Net profit/loss for the year, SEK thousand	-123,317	-89,322
Average number of shares, '000³	114,051	60,438

1) Basic earnings per share – the profit/loss after financial items less the tax expense for the period divided by the average number of shares.

2) Diluted earnings per share – the profit/loss after financial items less the tax expense for the period divided by the average number of shares and outstanding share warrants, adjusted for any dilution effect.

3) The average number of shares is a calculated average over 12 months.

Earnings per share have been calculated as the net profit/loss for the year divided by the average number of shares during the year.

12 Intangible fixed assets

	GRC	DUP	PARENT C	PARENT COMPANY		
2024, SEK thousand	Acquired R&D	Capital- ized R&D expend- iture	Acquired R&D	Capital- ized R&D expend- iture	-	
Cost at beginning of the year	119,084	4,323	119,084	4,323		
Closing accumulated cost	119,084	4,323	119,084	4,323		
Depreciation at beginning of the year Accumulated depreciation	-3,895	-2,923	-3,895	-2,923	-	
at year-end	-3,895	-2,923	-3,895	-2,923		
Impairment at beginning of the year	-18,877	-1,400	-18,877	-1,400	-	
Closing accumulated impairments	-18,877	-1,400	-18,877	-1,400		
Book value at year-end	96,312	0	96,312	0		

	GROUP		PARENT C	PARENT COMPANY		
2023, SEK thousand	Acquired R&D	Capital- ized R&D expend- iture	Acquired R&D	Capital- ized R&D expend- iture		
Cost at beginning of the year	119,084	4,323	119,084	4,323		
Closing accumulated cost	119,084	4,323	119,084	4,323		
Depreciation at beginning of the year	-3,895	-2,923	-3,895	-2,923		
Accumulated depreciation at year-end	-3,895	-2,923	-3,895	-2,923		
Impairment at beginning of the year	-18,877	-1,400	-18,877	-1,400		
Closing accumulated impairments	-18,877	-1,400	-18,877	-1,400		
Book value at year-end	96,312	0	96,312	0		

Acquired research and development

Acquied research and development relates to birinapant and remetinostat research programs acquired. The useful life of completed projects is based on the lifetime of the underlying patents and totals 10 years. Amortization is calculated on a straight-line basis in order to spread the development costs over the estimated useful life. Amortization of other intangible assets acquired, such as development projects, is effected linearly over the useful life and is linked to the lifetime of the patents obtained. Birinapant and Remetinostat are not yet completed and amortization has not yet begun.

Capitalized research and development expenditure

Other intangible assets relates to capitalized development expenditure for Xerclear®. The depreciation period is based on the life of the patent and is depreciated on a straight-line basis over 10 years.

Impairment testing

Intangible assets with an indefinite useful life are subject to impairment testing at least once every year. Assets depreciated or amortized according to plan are subject to impairment testing whenever events or changes in circumstances indicate that their carrying amount is not recoverable.

Research projects that have been acquired but which are not yet completed for sale are subject to annual impairment testing. The value is also monitored and reviewed if there are indications to suggest that the carrying amount is not recoverable. This might, for example, happen in conjunction with failed research results or in the absence of the resources required to render the asset ready for sale.

An impairment test has been performed at the end of 2024 and the analysis shows that there is no indication of impairment.

The impairment test includes assessments regarding the number of patients to be treated, treatment duration, estimated price, and number of years on the market based on the patent situation. A WACC of 10 percent has been used in the calculation.



SEK thousand	GROUP		PARENT C	OMPANY
Buildings and land ¹	2024	2023	2024	2023
Cost at beginning of the year	4,027	4,027	4,027	4,027
Closing accumulated cost	4,027	4,027	4,027	4,027
Depreciation at beginning of the year	-4,027	-4,018	-4,027	-4,018
Depreciation for the year	-	-9	-	-9
Accumulated depreciation at year-end	-4,027	-4,027	-4,027	-4,027
Book value at year-end	0	0	0	0



The balance sheet shows the following amounts related to leasing agreements:

SEK thousand	GROUP					
Right-of-use assets	2024	Acquisition 2024	2023	Acquisition 2023	2022	
Properties	23,729	-	23,729	-	23,729	
Equipment	586	-	586	-	586	
Cars	777	-	777	261	516	
Closing accumulated cost	25,092	-	25,092	261	24,831	

The statement of profit or loss shows the following amounts related to leasing agreements:

SEK thousand	GROUP				
Depreciation charge of right-of-use assets	2024	Depreciation 2024	2023	Depreciation 2023	2022
Properties	-14,304	-2,514	-11,791	-2,514	-9,277
Equipment	-586	-	-586	-	-586
Cars	-652	-87	-565	-90	-475
Accumulated depreciation at year-end	-15,542	-2,601	-12,942	-2,604	-10,338
Accumulated depreciation at year-end	9,550		12,150		14,493

The total cash outflow for leases in 2024 was SEK 3,345 thousand (3,113 k).

1) The value of the Group's buildings corresponds to the incurred cost of improvements to rental properties.

	GROUP		PARENT COMPANY	
Equipment, tools, fixtures and fittings	2024	2023	2024	2023
Cost at beginning of the year	4,285	4,285	4,285	4,285
Capital expenditure	-	-	-	-
Closing accumulated cost	4,285	4,285	4,285	4,285
Depreciation at beginning of the year	-4,073	-3,946	-4,073	-3,946
Depreciation for the year	-127	-127	-127	-127
Accumulated depreciation at year-end	-4,201	-4,073	-4,201	-4,073
Book value at year-end	85	212	85	212



	PARENT C	COMPANY
SEK thousand	2024	2023
Opening cost	100	150,267
Voluntary liquidation	-	-150,167
Closing accumulated cost	100	100
Impairments at beginning of the year	-	-150,167
Voluntary liquidation	-	150,167
Closing accumulated depreciation	-	-
Book value at year-end	100	100

Subsidiary:	Corporate ID no.	Registered office	Number of shares	Share of capital	Book value, 2024	Book value, 2023
Glycovisc BioTech AB	556535-0005	Huddinge	5,000	100%	0	0
Medivir UK Ltd ¹	3496162	Essex (UK)	2,000,007	100%	0	0
Medivir Personal AB	556598-2823	Huddinge	1,000	100%	100	100
Tetralogic Birinapant UK Ltd ¹	9497530	Birmingham (UK)	2	100%	0	0
Tetralogic Shape UK Ltd ¹	9497577	Birmingham (UK)	2	100%	0	0
Summa					100	100

1) The company is exempted from statutory audit requirements, pursuant to section 476 of The Companies Act, 2006.

During 2023, the following companies have undergone voluntary liquidation, Glycovisc BioTeach AB, Medivir UK Ltd, Tetralogic Birinapant UK Ltd and Tetralogic Shape UK Ltd.

16 Financial assets held for sale

	GRO	DUP	PARENT COMPANY	
SEK thousand	2024	2023	2024	2023
Epiphany Biosciences				
Opening book value	14,165	14,165	14,165	14,165
Accumulated impairment loss	-14,165	-14,165	-14,165	-14,165
Closing book value	0	0	0	0
Presidio Pharmaceuticals Inc.				
Opening book value	4,628	4,628	4,628	4,628
Accumulated impairment loss	-4,628	-4,628	-4,628	-4,628
Closing book value	0	0	0	0
Total	0	0	0	0

Fair value has been calculated at 0 (0) as the operations of the companies are not expected to generate any surplus in the future. Testing of fair value did not give rise to any changes in value during 2024.

17 Prepaid expenses and accrued income 18 Other short-term investments and cash equivalents

	GROUP		PARENT COMPAN	
SEK thousand	2024	2023	2024	2023
Prepaid rent	-	-	801	789
Licensing fees	501	562	501	562
Accrued royalty income	591	868	591	868
Accrued milestone payment	-	3,582	-	3,582
Insurance	223	498	223	498
Other items	465	1,436	453	1,436
Total	1,781	6,946	2,569	7,735

	GRC	OUP	PARENT	COMPANY
SEK thousand	2024	2023	2024	2023
Other short-term investments	51,697	143,963	51,697	143,693
Cash and bank balances	10,832	25,553	10,778	25,498
Total	62,529	169,516	62,475	169,461

The Group's net available cash on the balance sheet date amounted to SEK 62,529 thousand (169,516 k).

19 Accrued expenses and deferred income

	GRC	UP	PARENT COMPANY		
SEK thousand	2024	2023	2024	2023	
Accrued personnel costs	6,133	7,340	6,133	7,340	
Accrued research costs	11,610	9,745	11,610	9,745	
Deferred royalty payments	14,069	13,374	14,069	13,374	
Other items ¹	702	8,348	702	8,348	
Total	32,514	38,807	32,514	38,807	

1) "Other items" include accrued costs attributable to the rights issue in 2023.



There are no pledged assets.

21 Undertakings and contingent liabilities

Research and development undertakings linked to milestones

Medivir has several ongoing research and development partnerships, including in-licensed projects or similar kinds of arrangement, with a variety of parties. These partnerships may oblige Medivir to make payments in conjunction with the achievement of research, launch or net sales targets. The company is, however, generally entitled to terminate such partnership agreements without incurring any costs thereby. Medivir does not classify research and development milestones as intangible assets until a payment obligation of this kind arises, which is generally when the company reaches pre-determined points in the development cycle. The table below shows Medivir's contingent liabilities in the form of potential development and net sales payments that Medivir may be obliged to make during the course of these partnerships.

SEK thousand	Total	Within 12 months	12-24 months	25-48 months	48 months +
Future contingent liabilities linked to the development cycle	705,650	-	134,750	339,900	231,000
Future contingent liabilities linked to net sales targets	337,700	-	-	_	337,700
Total	1,043,350	-	134,750	339,900	568,700

The table includes all potential payments for milestones achieved during ongoing research and development agreements. Net sales-related milestone payments refer to the maximum possible disbursement based on specified net sales levels when a product has reached the market in accordance with the agreements entered into. The amounts do, however, exclude variable payments based on sales volumes (known as royalty payments), which are carried as expenses in conjunction with the recognition of the sale. The table also excludes those payments booked as assets in the Balance Sheet on 31 December 2024.

The future contingent liabilities reported represent contractual payments and are not discounted or risk adjusted. As stated in the company's risk factors on pages 23-25, pharmaceutical development is a complicated and risky process that can fail at any stage of the development process due to a wide variety of factors (such as failure to obtain regulatory approval, unfavorable data from ongoing trials, adverse events, or other safety aspects). The date of any disbursement and entering as a liability in the company's Balance Sheet is based on the company's assumptions regarding the likelihood of reaching relevant milestones. No contingent liabilities were booked in 2024 since the company assessed that the likelihood of reaching the milestones is not yet high enough.

22 Cash flow analysis, supplemental disclosures

GROUP		UP	PARENT COMPAN	
SEK thousand	2024	2023	2024	2023
Adjustments for non-cash items				
Depreciation, amortization and impairment of assets	2,728	2,741	127	137
Share savings program	1,239	472	1,239	472
Total	3,967	3,213	1,366	609

Group	Other as	Other assets		bilities	
	Cash and cash equivalents/ bank overdraft facility	Short-term investments	Leasing debts maturing within 1 year	Leasing debts maturing after 1 year	Total
Net debt on 1 January 2024	25,553	143,963	-2,271	-11,264	155,982
Cash flow	-14,721	-92,267	-	-	-106,988
Amortization of leasing debt	-	-	2,271	195	2,466
Reclassification short-term component	-	-	-2,461	2,461	-
Net debt on 31 December 2024	10,832	51,697	-2,461	-8,608	51,459



Reconciliation of net debt

The net debt and changes in the net debt in 2024 are analyzed below.

	GRO	OUP	PARENT COMPANY		
	2024	2023	2024	2023	
Cash and cash equivalents	10,832	25,553	10,778	25,498	
Short-term investments	51,697	143,963	51,697	143,963	
Non-current financial liabilities	-8,608	-11,264	-	-	
Current financial liabilities	-2,461	-2,271	-	-	
Net debt	51,459	155,982	62,475	169,461	

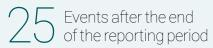
Group	Other as	ssets	Other lia	bilities	
	Cash and cash equivalents/ bank overdraft facility	Short-term investments	Leasing debts maturing within 1 year	Leasing debts maturing after 1 year	Total
Net debt on 1 January 2023	6,448	110,986	-2,113	-13,399	101,922
Cash flow	19,105	32,977	-	-	52,083
Amortization of leasing debt	-	-	2,113	-136	1,977
Reclassification short-term component	-	_	-2,271	2,271	_
Net debt on 31 December 2023	25,553	143,963	-2,271	-11,264	155,982

Parent Company	Other assets		Other lia		
	Cash and cash equivalents/ bank overdraft facility	Short-term investments	Leasing debts maturing within 1 year	Leasing debts maturing after 1 year	Total
Net debt on 1 January 2024	25,498	143,963	_	_	169,461
Cash flow	-14,720	-92,267	-	-	106,986
Net debt on 31 December 2024	10,778	51,697	_	_	62,475

Parent Company	Other assets		Other lia	bilities	
	Cash and cash equivalents/ bank overdraft facility	Short-term investments	Leasing debts maturing within 1 year	Leasing debts maturing after 1 year	Total
Net debt on 1 January 2023	5,864	110,986	-	_	116,850
Cash flow	19,633	32,977	-	-	52,610
Net debt on 31 December 2023	25,498	143,963	-	-	169,461



	GRC)UP	PARENT COMPANY		
	2024	2023	2024	2023	
Exchange rate differences	729	1,337	729	1,337	
Other	248	26	248	26	
Total	978	1,363	978	1,363	



In February, Medivir presented final phase 1b/2a fostrox + Lenvima data in advanced liver cancer at EASL Liver Cancer Summit. Data showed a median overall survival of 13.7 months in second- or third line advanced liver cancer patients.

In February, Medivir's partner Infex Therapeutics signed a license agreement for the clinical development of MET-X in India. MET-X originates from Medivir's Metallo Beta Lactamase (MBLI) program aimed at addressing the threat of resistant bacteria.

In March, a European patent was obtained for fostrox plus lenvatinib for the treatment of hepatocellular carcinoma (HCC) and cancer metastases in the liver. The patent provides protection and market exclusivity until April 2041.

A new board is proposed through the re-election of Uli Hacksell, Lennart Hansson, Angelica Loskog, Yilmaz Mahshid, Anna Törner and Bengt Westermark as board members. The Nomination Committee proposes that Uli Hacksell is re-elected Chairman of the Board.



The Board of Directors proposes that the non-restricted equity of SEK 58,750,626 be carried forward.

Attestation

The Board of Directors and the Chief Executive Officer hereby attest that the Consolidated Accounts have been prepared in accordance with the IFRS international financial reporting standards, as adopted by the EU, and that they present a true and fair view of the Group's financial position and results of operations. The Annual Accounts have been prepared in accordance with generally accepted accounting principles and provide a true and fair view of the Parent Company's financial position and results of operations. The Directors' Report for the Group and the Parent Company provides a true and fair view of the development of the Group's and the Parent Company's operations, financial positions and results of operations and describes significant risks and uncertainty factors facing the companies included in the Consolidated Accounts.

Stockholm, April 1, 2025

Uli Hacksell Chairman of the Board Lennart Hansson Member of the Board Angelica Loskog Member of the Board

Yilmaz Mahshid Member of the Board Anna Törner Member of the Board Bengt Westermark Member of the Board

Jens Lindberg Chief Executive Officer

Our Audit Report was submitted on April 1, 2025 Grant Thornton Sweden AB

> Therese Utengen Authorized public accountant

Auditor's Report

N.B. The English text is a translation of the official version in Swedish. In the event of any conflict between the Swedish and Eng-lish version, the Swedish shall prevail. To the general meeting of the shareholders of Medivir AB corporate identity number 556238-4361

Report on the annual accounts and consolidated accounts

Opinions

We have audited the annual accounts and consolidated accounts of Medivir Aktiebolag for the year 2024 except for the corporate governance statement on pages 26–34. The annual accounts and consolidated accounts of the company are included on pages 22–63 in this document.

In our opinion, the annual accounts have been prepared in accordance with the Annual Accounts Act and present fairly, in all material respects, the financial position of parent company as of 31 December 2024 and its financial performance and cash flow for the year then ended in accordance with the Annual Accounts Act. The consolidated accounts have been prepared in accordance with the Annual Accounts Act and present fairly, in all material respects, the financial position of the group as of 31 December 2024 and their financial performance and cash flow for the year then ended in accordance with IFRS Accounting Standards, as adopted by the EU, and the Annual Accounts Act. Our opinions do not cover the corporate governance statement on pages 26–34.

The statutory administration report is consistent with the other parts of the annual accounts and consolidated accounts.

We therefore recommend that the general meeting of shareholders adopts the income statement and balance sheet for the parent company and the group.

Our opinions in this report on the annual accounts and consolidated accounts are consistent with the content of the additional report that has been submitted to the parent company's Board of Directors in accordance with the Audit Regulation (537/2014) Article 11.

Basis for Opinions

We conducted our audit in accordance with International Standards on Auditing (ISA) and generally accepted auditing standards in Sweden. Our responsibilities under those standards are further described in the Auditor's Responsibilities section. We are independent of the parent company and the group in accordance with professional ethics for accountants in Sweden and have otherwise fulfilled our ethical responsibilities in accordance with these requirements.

This includes that, based on the best of our knowledge and belief, no prohibited services referred to in the Audit Regulation (537/2014) Article 5.1 have been provided to the audited company or, where applicable, its parent company or its controlled companies within the EU.

We believe that the audit evidence we have obtained is sufficient and appropriate to provide a basis for our opinions.

Material Uncertainty Related to Going Concern

We want to highlight the management report (Summary of future development work) and "Accounting policies" in the annual report, which states that the company has secured going concern until Q4 2025 and that the company is now evaluating various financing options to ensure continued operations. This fact indicates that there is a material uncertainty that may cast significant doubt about the company's ability for going concern. We have not modified our statements because of this.

Key Audit Matters

Key audit matters of the audit are those matters that, in our professional judgment, were of most significance in our audit of the annual accounts and consolidated accounts of the current period, and include, among other things, the most important assessed risks of material misstatement. These matters were addressed in the context of our audit of, and in forming our opinion thereon, the annual accounts and consolidated accounts as a whole, but we do not provide a separate opinion on these matters.

Valuation of intangible fixed assets

The company's balance sheet includes intangible assets consisting of acquired research projects. Intangible assets are a significant item in the company's balance sheet and amounts to kSEK 96 312 as of 31st December 2024.

According to IFRS, fixed assets that are not amortized must be tested for impairment at least annually. The impairment test means that management needs to apply judgements and estimates about the future to ensure the book value of the assets. For the above reasons, the valuation of intangible assets is considered a particularly significant area.

Information on accounting policies and impairment testing can be found in note 12 of the annual report. Our audit included, but was not limited, to the following procedures.

- With the support of our valuation specialists, we assessed the methodology applied and challenged the key assumptions used in the impairment test, including the discount rate and management's judgements.
- Reviewed the reasonableness of the judgements and assumptions for future cash flows and evaluated their reliability.
- Performed sensitivity analyses for significant assumptions, such as future cash flows.
- We have examined that the accounting principles applied are in accordance IFRS and that the disclosures in the annual report in all material respects fulfil the requirements.

Other Information than the annual accounts and consolidated accounts

This document also contains other information than the annual accounts and consolidated accounts and is found on pages 1-21 and 64-68. The other information also consists of the renumeration report, which we have had access to prior to the date of this audit report. The Board of Directors and the Managing Director are responsible for this other information.

Our opinion on the annual accounts and consolidated accounts does not cover this other information and we do not express any form of assurance conclusion regarding this other information.

In connection with our audit of the annual accounts and consolidated accounts, our responsibility is to read the information identified above and consider whether the information is materially inconsistent with the annual accounts and consolidated accounts. In this procedure we also take into account our knowledge otherwise obtained in the audit and assess whether the information otherwise appears to be materially misstated.

If we, based on the work performed concerning this information, conclude that there is a material misstatement of this other information, we are required to report that fact. We have nothing to report in this regard.

Responsibilities of the Board of Directors and the Managing Director

The Board of Directors and the Managing Director are responsible for the preparation of the annual accounts and consolidated accounts and that they give a fair presentation in accordance with the Annual Accounts Act and, concerning the consolidated accounts, in accordance with IFRS Accounting Standards as adopted by the EU. The Board of Directors and the Managing Director are also responsible for such internal control as they determine is necessary to enable the preparation of annual accounts and consolidated accounts that are free from material misstatement, whether due to fraud or error. In preparing the annual accounts and consolidated accounts, The Board of Directors and the Managing Director are responsible for the assessment of the company's and the group's ability to continue as a going concern. They disclose as applicable, matters related to going concern and using the going concern basis of accounting. The going concern basis of accounting is however not applied if the Board of Directors and the Managing Director intend to liquidate the company, to cease operations, or has no realistic alternative but to do so.

Auditor's responsibility

Our objectives are to obtain reasonable assurance about whether the annual accounts and consolidated accounts as a whole are free from material misstatement, whether due to fraud or error, and to issue an auditor's report that includes our opinions. Reasonable assurance is a high level of assurance, but is not a guarantee that an audit conducted in accordance with ISAs and generally accepted auditing standards in Sweden will always detect a material misstatement when it exists. Misstatements can arise from fraud or error and are considered material if, individually or in the aggregate, they could reasonably be expected to influence the economic decisions of users taken on the basis of these annual accounts and consolidated accounts.

As part of an audit in accordance with ISAs, we exercise professional judgment and maintain professional skepticism throughout the audit. We also:

 Identify and assess the risks of material misstatement of the annual accounts and consolidated accounts, whether due to fraud or error, design and perform audit procedures responsive to those risks, and obtain audit evidence that is sufficient and appropriate to provide a basis for our opinions. The risk of not detecting a material misstatement resulting from fraud is higher than for one resulting from error, as fraud may involve collusion, forgery, intentional omissions, misrepresentations, or the override of internal control.

- Obtain an understanding of the company's internal control relevant to our audit in order to design audit procedures that are appropriate in the circumstances, but not for the purpose of expressing an opinion on the effectiveness of the company's internal control.
- Evaluate the appropriateness of accounting policies used and the reasonableness of accounting estimates and related disclosures made by the Board of Directors and the Managing Director.
- Conclude on the appropriateness of the Board of Directors' and the Managing Director's use of the going concern basis of accounting in preparing the annual accounts and consolidated accounts. We also draw a conclusion, based on the audit evidence obtained, as to whether any material uncertainty exists related to events or conditions that may cast significant doubt on the company's and the group's ability to continue as a going concern. If we conclude that a material uncertainty exists, we are required to draw attention in our auditor's report to the related disclosures in the annual accounts and consolidated accounts or, if such disclosures are inadequate, to modify our opinion about the annual accounts and consolidated accounts. Our conclusions are based on the audit evidence obtained up to the date of our auditor's report. However, future events or conditions may cause a company and a group to cease to continue as a going concern.
- Evaluate the overall presentation, structure and content of the annual accounts and consolidated accounts, including the disclosures, and whether the annual accounts and consolidated accounts represent the underlying transactions and events in a manner that achieves fair presentation.
- Plan and perform the group audit to obtain sufficient and appropriate audit evidence regarding the financial information of the entities or business units within the group as a basis for forming an opinion on the consolidated accounts. We are responsible for the direction, supervision and review of the audit work performed for purposes of the group audit. We remain solely responsible for our opinions.

We must inform the Board of Directors of, among other matters, the planned scope and timing of the audit. We must also inform of significant audit findings during our audit, including any significant deficiencies in internal control that we identified.

We must also provide the Board of Directors with a statement that we have complied with relevant ethical requirements regarding independence, and to communicate with them all relationships and other matters that may reasonably be thought to bear on our independence, and where applicable, actions taken to eliminate threats or safeguards applied.

From the matters communicated with the Board of Directors, we determine those matters that were of most significance in the audit of the annual accounts and consolidated accounts, including the most important assessed risks for material misstatement, and are therefore the key audit matters. We describe these matters in the auditor's report unless law or regulation precludes disclosure about the matter.

Report on other legal and regulatory requirements

The auditor's audit of the administration of the Board of Directors and the Managing Director and the proposed appropriations of the company's profit or loss

Opinions

In addition to our audit of the annual accounts and consolidated accounts, we have also audited the administration of the Board of Directors and the Managing Director of Medivir Aktiebolag for the year 2024 and the proposed appropriations of the company's profit or loss.

We recommend to the general meeting of shareholders that the profit be appropriated in accordance with the proposal in the statutory administration report and that the members of the Board of Directors and the Managing Director be discharged from liability for the financial year.

Basis for Opinions

We conducted the audit in accordance with generally accepted auditing standards in Sweden. Our responsibilities under those standards are further described in the Auditor's Responsibilities section. We are independent of the parent company and the group in accordance with professional ethics for accountants in Sweden and have otherwise fulfilled our ethical responsibilities in accordance with these requirements.

We believe that the audit evidence we have obtained is sufficient and appropriate to provide a basis for our opinions.

Responsibilities of the Board of Directors and the Managing Director

The Board of Directors is responsible for the proposal for appropriations of the company's profit or loss. At the proposal of a dividend, this includes an assessment of whether the dividend is justifiable considering the requirements which the company's and the group's type of operations, size and risks place on the size of the parent company's and the group's equity, consolidation requirements, liquidity and position in general.

The Board of Directors is responsible for the company's organization and the administration of the company's affairs. This includes among other things continuous assessment of the company's and the group's financial situation and ensuring that the company's organization is designed so that the accounting, management of assets and the company's financial affairs otherwise are controlled in a reassuring manner. The Managing Director shall manage the ongoing administration according to the Board of Directors' guidelines and instructions and among other matters take measures that are necessary to fulfill the company's accounting in accordance with law and handle the management of assets in a reassuring manner.

Auditor's responsibility

Our objective concerning the audit of the administration, and thereby our opinion about discharge from liability, is to obtain audit evidence to assess with a reasonable degree of assurance whether any member of the Board of Directors or the Managing Director in any material respect:

- has undertaken any action or been guilty of any omission which can give rise to liability to the company, or
- in any other way has acted in contravention of the Companies Act, the Annual Accounts Act or the Articles of Association.

Our objective concerning the audit of the proposed appropriations of the company's profit or loss, and thereby our opinion about this, is to assess with reasonable degree of assurance whether the proposal is in accordance with the Companies Act.

Reasonable assurance is a high level of assurance, but is not a guarantee that an audit conducted in accordance with generally accepted auditing standards in Sweden will always detect actions or omissions that can give rise to liability to the company, or that the proposed appropriations of the company's profit or loss are not in accordance with the Companies Act.

As part of an audit in accordance with generally accepted auditing standards in Sweden, we exercise professional judgment and maintain professional skepticism throughout the audit. The examination of the administration and the proposed appropriations of the company's profit or loss is based primarily on the audit of the accounts. Additional audit procedures performed are based on our professional judgment with starting point in risk and materiality. This means that we focus the examination on such actions, areas and relationships that are material for the operations and where deviations and violations would have particular importance for the company's situation. We examine and test decisions undertaken, support for decisions, actions taken and other circumstances that are relevant to our opinion concerning discharge from liability. As a basis for our opinion on the Board of Directors' proposed appropriations of the company's profit or loss we examined whether the proposal is in accordance with the Companies Act.

The auditor's examination of the Esef report

Opinion

In addition to our audit of the annual accounts and consolidated accounts, we have also examined that the Board of Directors and the Managing Director have prepared the annual accounts and consolidated accounts in a format that enables uniform electronic reporting (the Esef report) pursuant to Chapter 16, Section 4(a) of the Swedish Securities Market Act (2007:528) for Medivir Aktiebolag for the year 2024. Our examination and our opinion relate only to the statutory requirements.

In our opinion, the Esef report has been prepared in a format that, in all material respects, enables uniform electronic reporting.

Basis for opinion

We have performed the examination in accordance with FAR's recommendation RevR 18 Examination of the Esef report. Our responsibility under this recommendation is described in more detail in the Auditors' responsibility section. We are independent of Medivir Aktiebolag in accordance with professional ethics for accountants in Sweden and have otherwise fulfilled our ethical responsibilities in accordance with these requirements.

We believe that the evidence we have obtained is sufficient and appropriate to provide a basis for our opinion.

Responsibilities of the Board of Directors and the Managing Director

The Board of Directors and the Managing Director are responsible for the preparation of the Esef report in accordance with the Chapter 16, Section 4 a of the Swedish Securities Market Act (2007:528), and for such internal control that the Board of Directors and the Managing Director determine is necessary to prepare the Esef report without material misstatements, whether due to fraud or error.

Auditor's responsibility

Our responsibility is to obtain reasonable assurance whether the Esef report is in all material respects prepared in a format that meets the requirements of Chapter 16, Section 4 a of the Swedish Securities Market Act (2007:528), based on the procedures performed. RevR 18 requires us to plan and execute procedures to achieve reasonable assurance that the Esef report is prepared in a format that meets these requirements. Reasonable assurance is a high level of assurance, but it is not a guarantee that an engagement carried out according to RevR 18 and generally accepted auditing standards in Sweden will always detect a material misstatement when it exists. Misstatements can arise from fraud or error and are considered material if, individually or in aggregate, they could reasonably be expected to influence the economic decisions of users taken on the basis of the Esef report. The firm applies International Standard on Quality Management 1, which requires the firm to design, implement and operate a system of quality management including policies or procedures regarding compliance with ethical requirements, professional standards and applicable legal and regulatory requirements.

The examination involves obtaining evidence, through various procedures, that the Esef report has been prepared in a format that enables uniform electronic reporting of the annual accounts and consolidated accounts. The procedures selected depend on the auditor's judgment, including the assessment of the risks of material misstatement in the report, whether due to fraud or error. In carrying out this risk assessment, and in order to design audit procedures that are appropriate in the circumstances, the auditor considers those elements of internal control that are relevant to the preparation of the Esef report by the Board of Directors and the Managing Director, but not for the purpose of expressing an opinion on the effectiveness of those internal controls. The examination also includes an evaluation of the Board of Directors and the Managing Director.

The procedures mainly include a validation that the Esef report has been prepared in a valid XHMTL format and a reconciliation of the Esef report with the audited annual accounts and consolidated accounts. Furthermore, the procedures also include an assessment of whether the consolidated statement of financial performance, financial position, changes in equity, cash flow and disclosures in the Esef report have been marked with iXBRL in accordance with what follows from the Esef regulation.

The auditor's examination of the corporate governance statement

The Board of Directors is responsible for that the corporate governance statement on pages 26-34 has been prepared in accordance with the Annual Accounts Act. Our examination of the corporate governance statement is conducted in accordance with FAR's standard RevR 16 The auditor's examination of the corporate governance statement. This means that our examination of the corporate governance statement is different and substantially less in scope than an audit conducted in accordance with International Standards on Auditing and generally accepted auditing standards in Sweden. We believe that the examination has provided us with sufficient basis for our opinions.

A corporate governance statement has been prepared. Disclosures in accordance with chapter 6 section 6 the second paragraph points 26 of the Annual Accounts Act and chapter 7 section 31 the second paragraph the same law are consistent with the other parts of the annual accounts and consolidated accounts and are in accordance with the Annual Accounts Act.

Grant Thornton Sweden AB, Kungsgatan 57, 103 94 Stockholm, was appointed auditor of Medivir Aktiebolag by the general meeting of the shareholders on the 7th of May 2024 and has been the company's auditor since the 4th of May 2023.

Stockholm the 1st of April 2025 Grant Thornton Sweden AB

Therese Utengen Authorised Public Accountant

Key ratios

Group	2024	2023	2022	2021	2020	2019
EBITDA, SEK thousand	-124,613	-88,673	-84,782	-59,524	-38,470	-118,894
EBIT, SEK thousand	-127,341	-91,414	-87,354	-62,118	-42,900	-125,979
Operating margin, %	-3,655.2	-1,197.5	-1,981.6	-243.2	-307.6	-1,444.0
Profit margin, %	-3,539.7	-1,170.1	-2,013.6	-245.0	-305.6	-1,413.7
Debt/equity ratio, multiple	0.1	0.1	0.2	0.2	0.3	0.6
Return on:						
shareholders' equity, %	-74.0	-43.5	-37.5	-29.8	-30.0	-50.2
capital employed, %	-68.4	-40.2	-34.9	-27.2	-26.6	-41.0
total capital, %	-53.2	-33.9	-30.8	-23.4	-22.0	-34.6
Equity/assets ratio, %	66.9	75.7	82.3	83.7	74.1	62.8
Average number of shares, '000	114,051	60,438	55,736	52,815	24,288	24,288
Number of shares at year-end, '000	114,618	105,371	55,736	55,736	24,288	24,288
Earnings per share, SEK						
Basic earnings per share, all operations	-1.08	-1.48	-1.59	-1.20	-1.75	-5.08
Diluted earnings per share, all operations	-1.08	-1.48	-1.59	-1.20	-1.75	-5.08
Equity per share, before and after dilution, SEK ¹	1.01	2.07	3.46	5.04	5.84	7.59
Net worth per share, before and after dilution, SEK ¹	1.01	2.07	3.46	5.04	5.84	7.59
Cash flow per share from operating activities, SEK	-1.09	-0.99	-1.83	-0.92	-2.39	-6.10
Cash flow per share after investments, SEK	-1.09	-0.99	-1.83	-0.92	-2.17	-5.92
Cash flow per share after financing activities, SEK	-0.94	0.86	-1.86	2.85	-2.67	-6.19
Dividend per share, SEK	-	-	-	-	-	-
Number of outstanding share warrants	525,000	1,060,000	1,587,000	1,113,864	636,699	109,699
Share savings program	231,750	105,750	-	-	-	-
Capital employed	126,586	231,459	208,300	295,164	158,393	228,338

1) IAS 33 states that potential ordinary shares do not give rise to any dilution effect when their conversion to ordinary shares entails an improvement in earnings per share, which would be the case in conjunction with a conversion of the outstanding share warrants in Medivir.

The above key ratios are deemed to be relevant for the type of operations conducted by Medivir and to contribute to an increased understanding of the financial report.

Six-year summary

Group, SEK thousand	2024	2023	2022	2021	2020	2019
Income Statements						
Net sales	3,484	7,633	4,408	25,538	13,948	8,724
Total expenses	-131,803	-100,411	-91,762	-87,656	-56,848	-134,703
Operating profit/loss	-127,341	-91,414	-87,354	-62,118	-42,900	-125,979
Net financial items	4,024	2,092	-1,411	-460	280	2,645
Profit/loss after financial items	-123,317	-89,322	-88,765	-62,579	-42,620	-123,334
Тах	-	-	-	-546	-	-106
Profit/loss after tax	-123,317	-89,322	-88,765	-63,125	-42,620	-123,440

	31 Dec 2024	31 Dec 2023	31 Dec 2022	31 Dec 2021	31 Dec 2020	31 Dec 2019
Balance Sheets						
Intangible fixed assets	96,312	96,312	96,312	96,312	96,320	96,341
Property, plant and equipment	9,635	12,363	14,841	13,597	16,211	23,283
Financial fixed assets	-	-	_	-	-	21,027
Deferred tax receivables	-	-	_	-	-	-
Inventories and current receivables	4,116	9,721	5,610	4,750	8,924	18,302
Liquid assets and short-term investments	62,529	169,516	117,434	221,167	70,007	134,509
Shareholders' equity	115,517	217,925	192,789	281,146	141,905	184,456
Deferred tax liability/provisions	-	-	-	-	-	-
Long-term interest-bearing liabilities	8,608	11,264	13,399	12,964	14,888	37,153
Long-term non-interest-bearing liabilities	-	-	-	-	-	16,879
Current liabilities	48,467	58,724	28,009	41,716	34,670	54,974
Balance Sheet total	172,591	287,912	234,197	335,825	191,462	293,462

Definitions

Average number of shares

The unweighted average number of shares during the year.

Basic earnings per share

Profit/loss after financial items less full tax divided by the average number of shares.

Capital employed

Balance Sheet total less non-interestbearing liabilities including deferred tax liabilities.

Cash flow per share

Cash flow divided by the average number of shares.

Debt/equity ratio

Interest-bearing liabilities divided by shareholders' equity.

Diluted earnings per share

Earnings after financial items less full tax divided by the average number of shares and outstanding share warrants adjusted for any dilution effect.

EBIT

Profit/loss before financial items and tax.

EBITDA

Operating profit/loss before depreciation and amortization, financial items and tax.

Equity/assets ratio

Shareholders' equity in relation to the Balance Sheet total.

Net worth per share

Shareholders' equity plus hidden assets in listed shares divided by the number of shares at the period-end.

Operating margin

Operating profit/loss as a percentage of net sales.

Profit margin

Profit/loss after financial items as a percentage of net sales.

Return on capital employed

Profit/loss after financial items plus financial expenses as a percentage of average capital employed.

Return on equity

Profit/loss after tax as a percentage of average equity.

Return on total capital

Profit/loss after financial items plus financial expenses as a percentage of the average Balance Sheet total.

Shareholders' equity

The sum of non-restricted and restricted equity at the year-end. Average shareholders' equity has been calculated as the sum of the opening and closing shareholders' equity balances, divided by two.

Shareholders' equity per share

Shareholders' equity divided by the number of shares at the period-end.

Tax cost for the year

The sum of current and deferred tax, taking into account changes in temporary differences and loss carry-forwards.

The pharmaceutical development process

The initial phases of pharmaceutical development normally involve studying and testing thousands of chemical compounds, with the most promising selected as possible candidate drugs. Safety and efficacy are tested in the preclinical development phase, before the trials on humans begin in the clinical phase. Additional clinical trials are sometimes carried out after approval and launch in order to optimize use.

Research and preclinical phase

Before a candidate drug is selected for clinical development it has been through a rigorous chain of studies. The initial phases of pharmaceutical development can involve testing thousands of chemical compounds. The molecules' properties are optimized with regard to safety, efficacy and pharmacokinetics, and their potential benefits in comparison with other similar pharmaceuticals are evaluated. In the preclinical phase, the candidate drug's safety and efficacy are thoroughly evaluated in animal models in order to establish whether its safety and efficacy profile is safe enough to enter trials on human beings.

Clinical phase

Clinical trials for a new pharmaceutical product means trials conducted on human beings: healthy volunteers and patients. The number of patients and/or volunteers can vary depending on the indication, but in general, you must include enough patients to be able to show significant effect of the drug. These trials are carefully regulated by the requirements of the regulatory agencies. Before a clinical trial can begin, both the regulatory agency and ethical review boards must approve the design of the clinical trial. Contacts with the regulatory authorities are generally numerous during the clinical phases. Any deviations from the established study protocols, unexpected side effects or new findings that have emerged during the course of the study are examples of things that are discussed and agreed with the regulatory authorities. A key success factor is that the company and the regulatory authorities have equal expectations of the drug and its potential role in the treatment of patients.

Phase I

Test subjects: Usually healthy volunteers but the studies may also include patients with the disease in question, particularly in the case of drugs aimed at the treatment of cancer.

Purpose: To establish safe doses and identify possible adverse events, and to understand how the pharmaceutical is absorbed, transported round the body, and excreted. Often also to measure early signs of efficacy, possibly through the use of so-called biomarkers.

Phase II

Test subjects: Patients with the disease/symptoms. *Purpose:* To study the efficacy and adverse events profiles in order to determine an optimum dose or dosage range that can provide the desired clinical effect.

Phase III

Test subjects: Patients with the disease/symptoms. Purpose: To study the efficacy and adverse events profiles in larger patient groups, including comparative studies with existing treatments or placebo, in order to show the benefit/risk profile in a statistically reliable way and thereby provide the necessary evidence to secure marketing authorizations and support reimbursement.

Market

Registration

Before a pharmaceutical product is approved an application for a license to market the pharmaceutical has to be submitted. The clinical program includes the clinical trials required to obtain approval to market a new medicinal product by regulatory authorities. The drug's CMC, or Chemistry, Manufacturing and Controls, is also examined. CMC refers to the documentation of the drug that defines not only the manufacturing process itself but also quality control, composition, specifications and stability of the product as well as the standard of the production facility (design, performance, quality requirements, operation and maintenance). The regulatory authorities make a careful examination of the documentation submitted by the company and then decide whether the drug should be approved and in which patient groups.

The latter phase of the clinical program focuses, in addition to the efficacy and safety of the drug, also on health economic aspects and forms the basis for price approval in various territories. After regulatory approval, the price is also negotiated with the relevant authorities and payers.

Launch and sale

Additional clinical trials may be conducted once a pharmaceutical has been approved by a regulatory authority and launched on the market, in order to optimize the drug's usage. These so-called phase IV trials are conducted in parallel with sales, and they may also further examine safety aspects.

Patent and market protection

Patent protection and regulatory protection, e.g. data exclusivity, orphan drug exclusivity, and pediatric extension, are key components of pharmaceutical development.



Biomarker

A biological or chemical marker which can be used as an indicator that a pharmaceutical substance may have an effect on a disease.

Candidate drug (CD)

Substance selected for further development in clinical trials.

Clinical trials

Trials of pharmaceutical substances on human subjects.

EMA

The European Medicines Agency.

Enzyme

A protein molecule that catalyzes chemical reactions in cells without the actual enzyme being consumed. Polymerases and proteases are examples of enzymes.

FDA

The United States Food and Drug Administration.

Histone deacetylases (HDACs)

A class of enzymes that remove acetyl groups from histones.

Histones

A group of proteins which, together with DNA, form nucleoproteins that make up the body's chromosomes.

Metastasis (secondary growth)

A tumor that has spread to organs other than the one in which the primary growth or tumor is located.

Nucleoside analogue

Chemical variants of the nucleosides that build up genetic material (DNA).

Nucleotide

A nucleoside with one or more phosphate groups.

Orphan drugs

Pharmaceutical agents for the treatment of extremely rare diseases.

Orphan Drug Designation

Orphan Drug Designation (ODD) is granted by the FDA and EMA and can imply certain financial easing for the development of a drug. This may include lower fees to the authorities and increased market protection, including market exclusivity for the approved use (10 years in Europe and 7 years in the United States).

Polymerase

A type of enzyme that copies the genetic material (genes) in, for example, a virus.

Prodrug

An inactive drug substance that is converted to its active form when entering the body.

Protease

An enzyme that can cleave proteins into smaller units.

SMAC mimetic

SMAC (second mitochondrial activator of caspases) is a protein found naturally in cells. Smac mimetics drugs block survival signals that cancer cells are dependent on to avoid cell death.

Systemic effect

The pharmaceutical drug enters the bloodstream and effects other places in the body than where it was applied. Tablets do usually have systemic effect. The opposite of systemic effect is local or topical effect.

Topical administration

Application of a drug directly at the place where it should have its effect. Topical administration is used, for example, for medicines applied to skin, eyes and ears.

Troxacitabine

A nucleoside analogue with anticancer activity.

Financial glossary

IAS (International Accounting Standards) See IFRS.

IFRS (International Financial Reporting Standards)

New accounting rules adopted by the EU. The rules are designed to facilitate comparability between annual accounts in Europe. Listed companies have been obliged, since 1 January 2005, to comply with these rules.

Milestone payments

Payments as contractual goals are achieved.

Option

Right to buy shares in the future.

Royalty

Remuneration, often a percentage, for sales of a product (pharmaceutical).

SEK k

Swedish kronor in multiples of 1,000.

SEK m

Swedish kronor in multiples of 1,000,000.

Share issue

Issuance of new shares in order to obtain new capital.

Shareholder information

Financial calendar, 2025

- Q1 Interim Report January-March, publishing date April 29.
- Q2 Interim Report January–June, publishing date August 21.
- Q3 Interim Report January-September, publishing date November 6.

The reports will be available on Medivir's website; www.medivir.com, under the heading, Investor Relations, as of these dates.

For additional information on Medivir, please contact Magnus Christensen, CFO. Tel: +46 (0)8 5468 3100 magnus.christensen@medivir.com



2025 Annual General Meeting

The Annual General Meeting will be held at 2 pm on May 7 The Annual General Meeting will be held at 7A Odenplan, Norrtullsgatan 6, Stockholm, Sweden. It will also be possible for shareholders who do not wish to participate physically at the AGM to exercise their shareholder rights through voting in advance.

Shareholders wishing to attend the Annual General Meeting shall:

- be entered in the register of shareholders maintained by Euroclear Sweden AB no later than April 28, 2025,
- notify the company of their intention to attend, stating their name, address and telephone number, either by letters in the post to:

Medivir AB, c/o Euroclear Sweden, PO Box 191, SE-101 23 Stockholm, Sweden

or by telephone: +46 (0)8 402 92 37 no later than April 30, 2025.

PLEASE NOTE:

Important information regarding nominee-registered shares:

To be entitled to participate in the annual general meeting, a shareholder whose shares are held in the name of a nominee must, in addition to providing notification of participation, register its shares in its own name so that the shareholder is recorded in the share register relating to the circumstances on April 28, 2025. Such registration may be temporary (so-called voting right registration) and is requested from the nominee in accordance with the nominee's procedures and in such time in advance as the nominee determines. Voting right registrations completed by the nominee not later than April 30, 2025 are taken into account when preparing the register of shareholders.

For full details of the 2025 Annual General Meeting, please see the convening notice on the website, www.medivir.com.



Production: Medivir in cooperation with Cord Communication. Photography: Jenny Lagerqvist, Joakim Folke, and Getty Images.

MEDIVIR

Medivir AB PO Box 1086 SE-141 22 Huddinge Sweden Visiting Address: Lunastigen 5 Tel: +46 (0)8-546 831 00 E-mail: info@medivir.com